

Italian Programmed Course



FOREWORD

Organization

This volume is designed to introduce you to spoken Italian. It covers virtually the entire sound-system of the language and introduces the basic grammatical categories (Gender, Number, Unit Noun Markers, Person, Tense). Although verb forms are for the most part limited to the Present tense, a few other forms including Past tense and Future tense forms are also presented and practiced. The vocabulary and structure in this volume allows for participation in such situations as talking on the telephone, ordering a meal, discussing daily activities, requesting or telling someone to do something.

Volume I consists of thirty units (numbered 1 through 30) preceded by four preliminary units (A,B,C,D). The preliminary units contain information and certain principles that are fundamental to the study of Italian. They are:

A - What Is Italian?

B - Sounds or Letters?

C - Sounds and Sound-classes

D - Stress

A RECAPITULATION of the major points presented is found after Units X, XV, XX, XXV and XXX.

Vocabulary lists are at the end of the volume.

The thirty-four units of this volume are in a programmed format. This means that information is presented and practiced in very small steps. The steps are numbered and referred to as 'frames.' A unit may have as few as 27 frames (Units D and 2) or as many as 117 frames (Unit 29). Because of the programmed format, the material is self-instructional and requires the use of a tape recorder.

While going through the frames, the student not only receives information about the language, but he is also expected to do certain drills, oral and written. Conceivably, a student who does not have access to a tape recorder <u>could</u> perform these drills with a teacher in the classroom. However, experiments with programmed instruction seem to indicate that progress is faster and performance is better if the student studies the

programmed material thoroughly on his own and has periodic checkout sessions with a teacher.

At the end of the frames of each unit, one or more tests appear. Some require the use of a tape recorder, others do not. These tests are to be corrected by the teacher during the checkout sessions. Answers are found in the Instructor's Manual.

At the end of each regular unit there is a section called CLASSROOM ACTIVITY. This section lists the various kinds of activities that the teacher should conduct during the check-out sessions. The emphasis here is on communication and 'real' language. This section also gives an idea of what the student is expected to control in each unit. It should be made clear to all that despite the often-detailed information presented to the student in the frames, he is not expected to remember and control everything so presented.

Frequency of Check-out Sessions

In an intensive program of six to eight hours per day it is recommended that there be anywhere from two to four hours of check-out sessions per day, depending on the rate of speed with which the student(s) cover the material.

In a one-hour-per-day course it is recommended that the one-hour periods consist solely of check-out sessions and that students prepare for these by working on the frames and tests. If there are infrequent occasions when outside preparation is not possible, check-out sessions may involve review of prior Classroom Activities or, as a last resort, repetition of drills found in the frames. If outside preparation is not at all feasible in a one-hour-per-day program, it is recommended that the classroom check-out sessions take place every other day, thus allowing for individual study and preparation.

Approach and Methodology

The learning process on the part of the student involves:

- 1) observation of individual examples
- 2) memorization of new vocabulary items
- 3) assimilation of information pertaining to the examples

- 4) repetition practice (drills)
- 5) the opportunity to make analogies (i.e., practice in trying to be creative).

An important distinction between 'meaning' and 'translation' permeates this course. Although in this programmed course it was deemed practical to present new vocabulary items with an English translation, the student quickly finds that one word may have many translations and that the real meaning of a foreign item is arrived at not through a translation but by seeing how it is used in different situations. 'Thought translation' exercises appear throughout the text and are designed purposely to force the student to use only what has been presented to convey an idea, rather than to try to translate individual words. This concept is elaborated on in Unit IV!

'Real' language is always the aim, and the drills are almost all of the 'question-answer' or 'statement-question-answer' variety. The aim of the Classroom Activity exercises is real conversation and communication. During these sessions students should avoid asking for new vocabulary items and should try to use what has already been presented.

Prior Knowledge of Grammar

This course presumes no prior knowledge of any grammar on the part of the student. Grammatical terms are explained as they are introduced and students should learn them as they get them. Also in this text are some new grammatical terms that appear in no other Italian text. These are not intended to confuse, but to help students understand how Italian works without worrying about how any other language, including English, works.

Some Prior Knowledge of Italian

For the student who begins this course with some knowledge of Italian, it is recommended that he begin from the beginning and move very rapidly until he reaches something new. A quick self-check may be made by doing the end-of-unit tests. A quick check by the teacher may be made by performing the Classroom Activities.

Technical Instructions to the Students

A tape recorder is required for listening to the frames and many of the end-of-unit tests. Through Unit XII, the tape closely follows what is on the printed page. From Unit XIII on, however, frame comments, explanations and questions are not normally recorded. These should be read carefully before turning on the recorder and listening to (a) examples usually indicated by () and/or (b) frame responses.

Parentheses signal that you are to listen to something uttered on the tape. Each pair of parentheses indicates how many times the utterance is given. Thus, '() () denotes that an utterance is said twice.

Certain frames require a response of a particular kind. Such frames begin with an asterisk '*.' Immediately at the end of such a frame you are to stop the tape (if necessary) and, unless told to do otherwise, give the response. Then start the tape again and listen. The correct response is provided on the tape either as part of the same frame or in the frame that follows. The taped response lets you know whether you are in fact learning what has been designed for you to learn. If your response was wrong, you should go back on the tape and repeat what you did not learn.

For the Teacher

An Instructor's Manual (IM) provides what is not shown in the student text. You should check with the IM where necessary to confirm what has been uttered on the tape or to check the frame responses or the test answers.

CONTENTS

Preface

Forward

PRELIMINARY UNITS

A. WHAT IS ITALIAN?

- frames (1-10) Avoiding Certain English Sounds
 - (11-26) Avoiding Certain English Sound Combinations and Making Unfamiliar Sounds and Sound Combi-
 - (27-31) PHONOLOGY, VOCABULARY, AND GRAMMAR
 - (32-43) DIALECTS AND ITALIAN

nations

- (44-54) LANGUAGE/DIALECT -- PRIMARY COLOR/SHADE
- (55-71) ISI
- (72-80) PSI
- (81-87) NSI
- (88-92) Conclusion

page A-10 TEST (not recorded)

B. SOUNDS OR LETTERS?

- frames (1-13) Different Letters for One Sound-Type
 - (14-26) One Letter for Different Sound-Types

What Is the O-Sound?

What Is ! the T-Sound?!

- (27-34) Arbitrary Letters Represent Sound-Types
- (35-40) Are Some Letters 'Silent?'
- (41-47) Are Letters Pronounced?
- (48-52) Are Sounds | Written?
- (53-63) Do Letters 'Sound Like' Anything?

page B-7 SUMMARY

page B-8 TEST (not recorded)

```
C.
      SOUNDS AND SOUND-CLASSES
              (1-24) SOUND-CLASSES or DISTINCTIVE SOUND-TYPES
       frames
               (25-34) CONSONANTS
               (35-45) The SYLLABLE and VOWELS
               (46-70) SEMIVOWELS --- the /Y/
               (71-80) SEMIVOWELS --- the /W/
               (81-82) Conclusion
                      TEST A (answers not recorded)
      page C-9
                      TEST B (not recorded)
      page C-10
  D.
      STRESS
             (1-27)
                      STRESS Related to Meaning
       frames
      page
             D-4
                      TEST A (answers not recorded)
                      TEST B (answers not recorded)
             D-4
      page
             D-5
                      TEST C (answers not recorded)
       page
                      TEST D (answers not recorded)
             D-5
       page
             D-6
                      TEST E (answers not recorded)
       page
                      TEST F (answers not recorded)
       page
             D-6
UNIT I
   frames (1-27)
                      Vowel no. 1 (short and long versions)
           (28-36)
                      AMANDA - Stress Related to Vowel Length
           (37-44)
                      The DENTAL /D/
                      TEST (answers not recorded)
   page
           I-5
          I-6
                      CLASSROOM ACTIVITY
   page
UNIT II
                      The ROUNDED Vowel no. 2 (short and long
          (1-9)
   frames
                      versions)
           (10-22)
                      The UNASPIRATED /K/
           (23-27)
                      LUCA
           II-4
                      TEST A (not recorded)
   page
```

```
UNIT II (cont'd)
   page II-4
                       TEST B (answers not recorded)
                       CLASSROOM ACTIVITY
   page II-5
UNIT III
                       Vowel no. 3 (short and long versions)
   frames ( 1-13)
          (14-22)
                       The DENTAL /T/
          (23-38)
                       THE UNASPIRATED /T/
          (39-45)
                       TINA
   page III-5
                       TEST A (not recorded)
                       TEST B (answers not recorded)
   page III-5
   page III-6
                       CLASSROOM ACTIVITY
UNIT IV
   frames (1-5)
                       The OPEN Vowel no. 70 (as in EVA)
          (6-16)
                       Chi è? - a BREATH GROUP
          (17-20)
                       (stimulus) Chi è? - (response) È Eva.
          (21-26)
                       Different TRANSLATIONS - One MEANING
          (27-32)
                       MEANING Dependent upon Situations or
                       Context
          (33-38)
                       LITERAL TRANSLATIONS
          (39-47)
                       Dangers of Literal Translations
          (48-54)
                       Review and Conclusions
                       TEST (not recorded)
   page IV-8
                       CLASSROOM ACTIVITY
   page IV-9
UNIT V
   frames ( 1-17)
                       YES-NO QUESTIONS and INFORMATION QUESTIONS
          (18-29)
                       LOW or STRESS-DROP INTONATION
                          --- Characteristic of CASUAL INFORMA-
                          TION QUESTIONS
          (30-37)
                       LOW or STRESS-DROP INTONATION
                          → Characteristic of CASUAL STATEMENTS
```

UNIT V (contid)						
frames (38-47)	HIGH or STRESS-RISE INTONATION Characteristic of CASUAL YES-NO QUESTIONS					
(48-54)	Plotting Intonations					
(55-58)	S: È Amanda? - R: Sì, È Amanda. S: È Amanda R: Sì? È Amanda?					
page V-7	NOTE ON INTONATION					
page V-8	TEST A (not recorded)					
page V-9	TEST B (answers not recorded)					
page V-10	CLASSROOM ACTIVITY					
UNIT VI						
frames (1-21)	POST-STRESS-DROP INTONATION Characteristic of POTENTIALLY EMPHATIC UTTERANCES					
(22-29)	POST-STRESS-DROP INTONATION (variation)					
(30-44)	POST-STRESS-DROP INTONATIONS for Yes-No Questions					
page VI-7	TEST A (not recorded)					
page VI-8	TEST B (answers not recorded)					
page VI-9	CLASSROOM ACTIVITY					
UNIT VII						
frames (1-10)	Two Types of Intonations Characteristic of INTERESTED QUESTIONS					
(11 - 28)	Review of Intonations					
(29-39)	The UNASPIRATED /P/					
page VII-5	TEST A (not recorded)					
page VII-7	TEST B (answers not recorded)					
page VII-8	CLASSROOM ACTIVITY					

```
UNIT VIII
   frames (1-7)
                         The OPEN, ROUNDED Vowel no. 40 (as in LOLA)
            (8-20)
                         /N/
            (21-27)
                         No Versus Non
            (28-36)
                         Meaning of Si and No
            (37-44)
                         VERIFICATION QUESTIONS
                         TEST A (not recorded)
   page VIII-7
                         TEST B (not recorded)
   page VIII-8
   page VIII-9
                         CLASSROOM ACTIVITY
UNIT IX
   frames (1-14)
                         The Semivowel /Y/ (as in BIANCA) Versus
                         the Vowel /I/ (as in splava)
            (15-30)
                         BIANCA
            (31-42)
                         Importance of /Y/ - /I/ Distinction
            (43-51)
                         The Word mai and the Spelling Representa-
                         tions of /Y/ and /I/
            (52-69)
                         Word Order Concerning c¹è + a Name
            (70-73)
                         Drills and Dialogs
                         TEST A (answers not recorded)
   page IX-9
   page IX-10
                         TEST B (not recorded)
   page IX-11
                         CLASSROOM ACTIVITY
UNIT X
                         The Semivowel /W/ (as in AUGUSTA) Versus
            (1-14)
   frames
                         the Vowel /U/ (as in lacuale)
                         The Words qui and li
            (15-28)
                         Importance of /W/ - /U/ Distinction
            (29-39)
            (40-44)
                         The Spelling Representations of /W/ and
                         /U/
                         Word Order Concerning \hat{\epsilon} \left\{ \begin{array}{l} 1\hat{i} \\ qui \end{array} \right. + a \text{ Name}
            (45-66)
```

```
UNIT X (cont'd)
                         Difference between \underline{c}^{\dagger}\hat{\epsilon} and \hat{\epsilon} \begin{cases} 1\hat{i} \\ qu\hat{i} \end{cases}
   frames (67-68)
            (69-72)
                          Drills
   page X-9
                          TEST A
                                   (answers not recorded)
   page X-10
                          TEST B (not recorded)
   page X-11
                          CLASSROOM ACTIVITY
RECAPITULATION pp.
UNIT XI
   frames (1-7)
                          The CLOSED, ROUNDED Vowel no. 4 (as in
                          COLOMBA)
            (8-20)
                         /O/ Versus /OW/
            (21-29)
                          The Spelling Representations of /0/ and
                         /2/
            (30-47)
                          Some Italian Given Names -- Masculine
                          and Feminine
   page XI-8
                          TEST A (answers not recorded)
                          TEST B (answers not recorded)
   page XI-9
   page XI-10
                          TEST C (not recorded)
   page XI-11
                          CLASSROOM ACTIVITY
UNIT XII
   frames (1-7)
                          The CLOSED Vowel no. 8 (as in FEDE)
            (8-20)
                          /E/ Versus /EY/
            (21-29)
                          The Spelling Representations of /E/ and
                          /ε/
            (30-44)
                         More Italian Given Names
   page XII-8
                          TEST A (answers not recorded)
   page XII-9
                          TEST B
                                  (answers not recorded)
   page XII-10
                          CLASSROOM ACTIVITY
```

UNIT XIII						
frames	(1-5)	/S/				
	(6 - 9)	/\$/				
	(10-12)	/3/				
	(13-15)	The Consonant Sound-Type Heard in the English Word 'Asia'				
	(16)	The Letter \underline{s} Representing No Sound in English				
	(17-18)	The Letter \underline{s} in Word-Final Position in Italian \longrightarrow $/S/$				
	(19 - 25)	The Letter \underline{s} before a Consonant Letter in Italian \longrightarrow /S/ (the SAFE PACT Rule) and /\$/ (Elsewhere)				
	(26-34)	The Letter \underline{s} before a Vowel Letter in Italian \longrightarrow /S/ or /\$/				
	(35)	General Rule for the Letter <u>s</u> in Italian				
	(36-47)	Che? - Cosa? - Che cosa?				
	(48-58)	Che cos'è questo? - È un				
	(59 - 63)	Drills				
page XI	II-11	TEST A (answers not recorded)				
page XIII-12		TEST B (answers not recorded)				
page XI	II - 13	CLASSROOM ACTIVITY				
UNIT XIV						
frames	(1-17)	COGNATES, /F/, un (before a vowel)				
	(18-28)	The KEG Nasal as in \(\begin{array}{c} \text{tun (before /K/ or /G/)} \\ \end{array}				
	(29-35)	The FIVE Nasal as in $\stackrel{\triangleright}{}$ un $\stackrel{\text{before }/F/\text{ or }/V/}{}$				
	(36-43)	The BUMP Nasal as in E un (before /B/, /M/ or /P/				
	(44-48)	Drills				
page XIV-12		TEST A (not recorded)				

```
UNIT XIV (cont'd)
                     TEST B (answers not recorded)
   page XIV-13
   page XIV-14
                     TEST C (not recorded)
                     CLASSROOM ACTIVITY
   page XIV-15
UNIT XV
           (1-5)
                     /NY/
   frames
           (6-22)
                     /NY/ Versus /N/
           (23-36)
                     The TONGUE-FLAP
           (37-41)
                     /LY/
           (42-55)
                     /LY/ Versus /L/
           (56)
                     Some New Vocabulary
           (57-66)
                     Drills
   page XV-16
                     TEST A
                             (answers not recorded)
                     TEST B (answers not recorded)
   page XV-17
                     TEST C (not recorded)
   page XV-18
                     CLASSROOM ACTIVITY
   page XV-19
RECAPITULATION pp.
UNIT XVI
           (1-12)
                     Come sta? - Bene. (or) Benino. (or)
   frames
                     Così così (or) Male. (or) Non c'è male.
                     Come sta? - Sta bene. (or) Sta benino.
           (13-14)
                     (or) Sta così così (or) Sta male.
           (15-21)
                     Non sta (molto) bene.
           (22-28)
                     (Name + sta Phrase) Versus (sta Phrase +
                     Name)
                     Come sta la sig. a Segni?
           (29-41)
                     Come sta la sig. na Paglia?
           (42-50)
           (51-58)
                     Come sta il sig. Segni?
           (59-60)
                     Review
           (61)
                     Omission of Name after a Title
           (62)
                     Situation
                            xvi
```

```
UNIT XVI (contid)
                     TEST A
                             (answers not recorded)
   page XVI-10
   page XVI-11
                     TEST B
                             (answers not recorded)
                             (not recorded)
   page XVI-12
                     TEST C
                     CLASSROOM ACTIVITY
   page XVI-13
UNIT XVII
           (1-4)
                     'How is (s)he?' and 'How are you?'
   frames
           (5-12)
                     VERBS; The FINITE VERB Forms sta and sto
           (13-20)
                     Titles in Direct Address or Not
           (21-27)
                     Thank you.
           (28-31)
                     E Lei?
           (32-35)
                     Dialogs
           (36-44)
                     Italian Greeting Used during the Daylight
                     Hours (B.G.)
           (45-51)
                     Italian Greeting Used during the Evening
                     Hours (B.S.)
           (52-54)
                     Dialogs and Questions
           (55-62)
                     Regular and Irregular Verb Forms in -o
   page XVII-10
                     TEST A
                             (answers not recorded)
                             (answers not recorded)
   page XVII-11
                     TEST B
   page XVII-12
                     TEST C
                             (not recorded)
   page XVII-13
                     TEST D
                             (answers not recorded)
                     CLASSROOM ACTIVITY
   page XVII-14
UNIT XVIII
           (1-21)
                     The Spelling Representations of /K/
   frames
           (22-33)
                     The Spelling Representations of /G/
           (34-51)
                     The Location Interrogative dove
           (52-57)
                     on the left! - on the right!
           (58-69)
                     Drills
```

```
UNIT XVIII (contid)
   page XVIII-14
                     TEST A (answers not recorded)
   page XVIII-15
                     TEST B (answers not recorded)
   page XVIII-16
                     TEST C (not recorded)
   page XVIII-17
                     CLASSROOM ACTIVITY
UNIT XIX
   frames (1-22)
                     c'sra and the TONGUE-FLAP
           (23-32)
                     ci sarà and the TONGUE-FLAP
           (33-38)
                     c'ero and ci sarò; PERSON and TENSE in Verbs
           (39-43)
                     isri, oggi, domani
           (44-48)
                     isri sera, stasera, domani sera
           (49-52)
                     ieri mattina, stamattina, domani mattina
           (53-56)
                     isri pomeriggio, questo pomeriggio,
                     domani pomeriggio
           (57-58)
                     ora, due minuti fa
           (59)
                     Recapitualition of Time Words and Phrases
           (60-71)
                     Drills (including the new items ma, non so)
   page XIX-11
                     TEST A (answers not recorded)
                     TEST B (answers not recorded)
   page XIX-12
   page XIX-13
                     TEST C (answers not recorded)
                     TEST D (not recorded)
   page XIX-15
   page XIX-16
                     CLASSROOM ACTIVITY
UNIT XX
          (1-16)
                    /C/ and its Spelling Representations
   frames
           (17-29)
                     /G/ and its Spelling Representations
                     Spelling Review for /K/, /G/, /C/ and /G/
           (30)
           (31-60)
                     The INFINITIVE and 'liking to do something'
           (61-74)
                     Drills
```

```
UNIT XX (cont'd)
   page XX-16
                     TEST A
                             (answers not recorded)
                             (answers not recorded)
   page XX-17
                     TEST B
                             (answers not recorded)
   page XX-19
                     TEST C
   page XX-21
                     TEST D
                             (not recorded)
                             (not recorded)
                     TEST E
   page XX-22
                     CLASSROOM ACTIVITY
   page XX-23
RECAPITULATION pp.
UNIT XXI
   frames
           (1-11)
                     The Intervocalic Tongue-Flap
           (12-16)
                     The Syllable-Initial Tongue-Flap
           (17-27)
                     The TRILL within a Word
           (28-32)
                     The TRILL after Certain Words
           (33-38)
                     a(d) + (name of city or town) for Movement
                     To or Location In or At
           (39-42)
                     di + (name of city or town) for Place of
                     Origin
           (43-58)
                     Meaning of the PRESENT TENSE; DURATIVE
                     and PUNCTUAL Events
                     -- Something in Progress or in Existence
                        at the Time of Utterance
                        1) a single, durative event (frames 45-
                           46)
                        2) the events leading to a punctual act
                           (frames 47-51)
                        3) a series consisting of the repetition
                           of an event (frame 57)
                        4) a plan or schedule for something to
                           happen in the future (frame 58)
           (59-73)
                     Drills
                             (answers not recorded)
  page XXI-18
                     TEST A
  page XXI-19
                     TEST B (answers not recorded)
  page XXI-20
                     TEST C
                             (answers not recorded)
  page XXI-22
                     TEST D (answers not recorded)
```

```
UNIT XXI (cont'd)
   page XXI-24
                     TEST E (not recorded)
                     CLASSROOM ACTIVITY
   page XXI-25
UNIT XXII
   frames (1-8)
                     The Tongue-Flap before a Consonant
           (9-17)
                     per favore, per piacere, persona,
                     arrivederci, arrivederLa
           (18-28)
                     fportare, mi porti; che desidera?
           (29-38)
                     COUNT WORDS and MASS WORDS; un po! di
           (39-43)
                     una and un; vorrei
           (44-51)
                     NOUNS, NOUN MARKERS, UNIT MARKERS
                     MASCULINE and FEMININE WORDS; GENDER
           (53-70)
           (70-77)
                     GENDERABLES
           (78-94)
                     Different Kinds of GENDERABLES
           (95-98)
                     uno
           (99-107)
                     Drills
                             (answers not recorded)
   page XXII-19
                     TEST A
   page XXII-20
                     TEST B
                             (answers not recorded)
                     TEST C
                             (answers not recorded)
   page XXII-21
   page XXII-23
                     TEST D
                             (answers not recorded)
   page XXII-24
                     TEST E
                             (not recorded)
   page XXII-25
                     CLASSROOM ACTIVITY
UNIT XXIII
           (1-16)
   frames
                     WORD STRESS and the ACCENT MARK
           (17-22)
                     ACCENT MARK on Words with Only Two Vowel
                     Letters
           (23-25)
                     ACCENT MARK on Words with One Vowel Letter
           (26-33)
                     STRESS and Vowel Length
                     Days of the Week; {pensare di + INFINITIVE;
           (34-44)
                     Place Expressions
```

```
UNIT XXIII (cont d)
           (45-51)
                     The PLACE REPLACER ci
   frames
           (52-54)
                     on Sundays, on Mondays, etc.
           (55-77)
                     'Movement to' or 'Location in or at'
                     with Geographical Place Names
   page XXIII-18
                     TEST A
                             (answers not recorded)
   page XXIII-19
                     TEST B
                             (answers not recorded)
                             (answers not recorded)
   page XXIII-20
                     TEST C
                             (answers not recorded)
                     TEST D
   page XXIII-21
   page XXIII-23
                     TEST E
                             (not recorded)
   page XXIII-24
                     CLASSROOM ACTIVITY
UNIT XXIV
           (1-7)
   frames
                     The Tongue-Flap after a Consonant
           (8-24)
                     Infinitive Constructions with PRESENT TENSE
           (25-39)
                     Infinitive Constructions with 'RE' TENSE
           (40-47)
                     Formal REQUEST FORMS of Regular -are Verbs
           (48-53)
                     l'italiano, l'inglese vs. italiano, inglese
           (54-59)
                     Drills
           (60-64)
                     'Answering the Phone' - Utterances and
                     Dialogs
                     TEST A
                             (answers not recorded)
   page XXIV-ll
   page XXIV-12
                     TEST B
                             (answers not recorded)
                             (answers not recorded)
   page XXIV-14
                     TEST C
                             (answers not recorded)
                     TEST D
   page XXIV-15
   page XXIV-16
                     TEST E
                             (not recorded)
   page XXIV-18
                     CLASSROOM ACTIVITY
UNIT XXV
   frames
           (1-13)
                     SMOOTH TRANSITION and SLACK Consonants:
                     One Kind of TENSE Consonant
           (14-17)
                     More on Stress and Vowel Length
           (18-21)
                     TENSE Consonants and the Writing System
```

UNIT XXV (contid)					
frames (22-25)	A Second Kind of TENSE Consonant				
(26-32)	Intervocalic SLACK-TENSE Contrast within Words				
(33-36)	SLACK-TENSE Contrast before /L/ or /R/ within Words				
(37 - 51)	SLACK-TENSE Contrast within Breath Groups				
(52 - 65)	NUMBER in Genderables				
(66-69)	Masculine Plural for a Mixed Group				
(70-73)	Continuing a Phone Conversation - Utterances and Dialogs				
page XXV-13	TEST A (answers not recorded) TEST B (not recorded) TEST C (answers not recorded)				
page XXV-14	TEST B (not recorded)				
page XXV-15	TEST C (answers not recorded)				
page XXV-16	TEST D (answers not recorded)				
page XXV-18	TEST E (answers not recorded)				
page XXV-19	TEST F (not recorded)				
page XXV-21	TEST G (not recorded)				
page XXV-22	CLASSROOM ACTIVITY				
RECAPITULATION pp.					
UNIT XXVI					
frames (1-14)	/\$/				
(15 - 23)	VERB CLASSES, PREFIXES and SYNCOPATED INFINITIVES				
(24-45)	Regular Class I Verbs in Present Tense				
(46 - 50)	Some Irregularities or Peculiarities of Class I Verbs				
(51 - 56)	Regular Class II Verbs in Present Tense				
(57-68)	Some Irregularities or Peculiarities of Class II Verbs				

```
UNIT XXVI (contid)
   frames (69-73)
                     Regular Class III Verbs in Present Tense
                     -isco/-isce Forms
           (74-78)
                     Some Irregularities or Peculiarities of
                     Class III Verbs
           (79-85)
                     io
           (86-89)
                     Le1
           (90-92)
                    lsi and lui
           (93-94)
                    litl
           (95-96)
                    IO FORM and LEI FORM
           (97-101) Final Drills (including the new item perchè)
   page XXVI-21
                     TEST A
                             (answers not recorded)
                     TEST B
                             (answers not recorded)
   page XXVI-22
   page XXVI-23
                     TEST C
                             (answers not recorded)
                     TEST D (answers not recorded)
   page XXVI-24
   page XXVI-25
                     TEST E
                             (answers not recorded)
                     TEST F (not recorded)
   page XXVI-26
   page XXVI-27
                     CLASSROOM ACTIVITY
UNIT XXVII
                    /Ts/
           (1-8)
   frames
           (9-16) /DS/
           (17-31)
                     The Letter z
           (32-33)
                     Review of Sound-Types to be Treated as
                     Always TENSE
                     /TS/ for /S/
           (34)
           (35)
                     Review of Words with the Letter z
           (36-46)
                     Words in -zione
           (47-56)
                     Relationship between Certain Verbs, Words
                     in -zione and Their English Cognates
           (57-71)
                     More on uno
           (72-89)
                     Cardinal Numerals through 1201; Adding
                     and Subtracting
                            xxiii
```

```
UNIT XXVII (cont'd)
   page XXVII-17
                             (answers not recorded)
                     TEST A
   page XXVII-18
                     TEST B
                             (answers not recorded)
                             (answers not recorded)
   page XXVII-19
                     TEST C
   page XXVII-20
                     TEST D
                             (not recorded)
                     TEST E
                             (answers not recorded)
   page XXVII-21
   page XXVII-23
                     TEST F
                             (answers not recorded)
   page XXVII-24
                     TEST G (not recorded)
   page XXVII-26
                     CLASSROOM ACTIVITY
UNIT XXVIII
           (1-17)
   frames
                     Syllabication in Spoken Italian and More
                     on Vowel Length
           (18-31)
                     Syllabication in Written Italian
           (32-38)
                     Present Tense Verb-Ending -iamo
           (39-45)
                     The i Rule
           (46-71)
                     -ch- and -gh- before Certain Verb-Endings
                     and in Plural Genderables
           (72-75)
                     More -iamo Verb Forms
           (76-82)
                     Present Tense Verb-Ending -te
           (83-91)
                     Present Tense Verb-Ending -no
           (92-102) BASIC IDENTIFIERS
           (103-107) NOI FORM, VOI FORM, LORO FORM
           (108-111) Final Drills
   page XXVIII-18
                     TEST A
                             (not recorded)
                             (not recorded)
   page XXVIII-19
                     TEST B
   page XXVIII-20
                     TEST C
                             (not recorded)
                             (answers not recorded)
   page XXVIII-21
                     TEST D
                             (answers not recorded)
   page XXVIII-22
                     TEST E
   page XXVIII-24
                     TEST F
                             (not recorded)
   page XXVIII-26
                             (not recorded)
                     TEST G
                     CLASSROOM ACTIVITY
   page XXVIII-28
```

xxiv

```
UNIT XXIX
   frames (1-14)
                     ELISION
           (15-38)
                     APOCOPATION
           (39-46)
                     Drills on Elision and Apocopation
           (47-63)
                     GENDER-INTRINSIC and GENDER-EXTRINSIC WORDS
           (64-80)
                     Omission and Use of the Unit Marker
           (81-112)
                     Gender-Number Determinants and Gender-Number
                     Agreement
           (113-117) Masculine in the Singular and Feminine in
                     the Plural
                     TEST A
                             (not recorded)
   page XXIX-20
                     TEST B (not recorded)
   page XXIX-21
   page XXIX-22
                     TEST C (answers not recorded)
                     TEST D (answers not recorded)
   page XXIX-23
   page XXIX-24
                     TEST E (not recorded)
                     TEST F (not recorded)
   page XXIX-25
   page XXIX-27
                     TEST G (not recorded)
                     TEST H (answers not recorded)
   page XXIX-28
   page XXIX-29
                     TEST I
                             (not recorded)
                     CLASSROOM ACTIVITY
   page XXIX-30
UNIT XXX
          (1-9)
   frames
                     Consonants Brought Together in Breath Groups
           (10-26)
                     Vowels Brought Together in Breath Groups
           (27-46)
                     Forms of Address
           (47-56)
                     TU FORM
           (57-61)
                     PRESENT TENSE TU FORM versus LEI REQUEST
                     FORM
           (62-65)
                     More on BASIC IDENTIFIERS
           (66-80)
                     VERB GOVERNOR
           (81-89)
                     DIRECT OBJECT OF THE VERB
   page XXX-13
                     TEST A
                             (answers not recorded)
```

UNIT XXX (contid)	
page XXX-14	TEST B (not recorded)
page XXX-15	TEST C (answers not recorded)
page XXX-17	TEST D (not recorded)
page XXX-18	TEST E (not recorded)
page XXX-19	TEST F (not recorded)
page XXX-20	TEST G (answers not recorded)
page XXX-21	CLASSROOM ACTIVITY
RECAPITULATION pp.	

PRELIMINARY UNIT A

WHAT IS ITALIAN?

- 1. A language has been referred to as 'organized noise.' The sounds that one hears in a given language are organized. They form a system.
- 2. In some languages you may frequently hear certain types of sounds not normally heard in other languages.

Listen to the following English word, which we will call word 'a'.

(a) (a)

3. None of the sounds you just heard in word 'a' are normally heard in Italian! Listen again.

(a) (a)

Listen to the following English word, which we will call

(b) (b)

- *5. Would you say that the first sound heard in word 'b' is normally heard in Italian? Listen again.
 - (b) (b)
 - 6. Here is another English word, word 'c'. Listen.
 (c) (c)

4.

word b1.

- 7. None of the sounds you just heard in word 'c' are normally heard in Italian! Listen again.

 (c) (c)
- 8. Listen to the following English word, word 'd'.
 (d) (d)
- *9. Would you say that any of the sounds heard in word 'd' are normally heard in Italian? Listen again.

 (d) (d)
- *10. In learning Italian, will you have to try to avoid making certain sounds?

* * * * *

- 11. In studying a foreign language, you will often find that some sounds familiar to you in English or some other language that you know will appear in unfamiliar positions in Italian words.
- 12. For instance, here is an English word, word 'e'. Listen.

 (e) (e)
- 13. Word 'e' begins with a type of sound that we will call, for the time being, the 's' sound.
- 14. Listen to the following English word, word 'f'. (f).
- 15. Word 'f' begins with a sound-type that we will call, for the time being, the 'l' sound.
- 16. Sounds that are very similar, if not identical, to the 's' sound and 'l' sound exist in Italian.
- 17. In English, many words begin with the 's' sound followed by the 'l' sound: for example, the words 'slow', 'sleep', 'sleigh', 'sly'.
- *19. Is the Italian pronouncing these words with an initial 's' sound followed by an 'l' sound? Listen again.

 () () ()
- 20. Whereas it is normal in English to begin words with the 's' sound followed by the 'l' sound, this is not normal in Italian.
- *21. Would you say that the Italian combination that replaces the English is normal at the beginning of words in English?

 Listen again to the Italian pronunciation.

 () () ()
- *22. Does the 's' sound (or something very similar to it) exist at all in Italian?
- *23. Does the 'l' sound (or something very similar to it) exist at all in Italian?

- *24. Would you say that the 's' sound followed by the 'l' sound normally occurs at the beginning of words in Italian?
- *25. In learning Italian, will you sometimes have to try to avoid making certain sound combinations?
- *26. In learning Italian, will you sometimes have to make certain sounds and sound combinations that are <u>not</u> normal for English?

* * * * *

- 27. The 'sound system' of a language is called its PHONOLOGY.
- 28. One may wish to study the PHONOLOGY of a language, just as one may wish to study the VOCABULARY of a language, that is, the 'words' that exist in a given language.
- *29. Complete the following statement:

Two	areas	of	study	of	а	language	might	be	
and			•						

- 30. A third area of study of a language might consist of the way in which words come together to form phrases and sentences. This area is called the GRAMMAR of a language.
- *31. Complete the following statement:

The speech of a given community may be analyzed in terms of:

(1) PHONOLOGY, (2) VOCABULARY, and (3)

* * * *

- 32. When two speech communities share basic features of phonology, vocabulary, and grammar, we say that the speechtypes of the two communities are 'related'. Another term for RELATED SPEECH TYPES is DIALECTS.
- 33. In this sense, then, with reference to the United States, one may speak of the Chicago dialect of American English, the metropolitan New York dialect of American English, etc.

- 34. On a larger scale, one may also speak of British English and American English as being two dialects of 'English.'
- *35. Would you call a type of speech that is characteristic of Philadelphia, Pennsylvania a DIALECT of American English?
- *36. And a type of speech that is characteristic of Boston, Massachusetts?
- *37. And a type of speech that is characteristic of Charleston, South Carolina?
- 38. In Italy, the geographical area we are here concerned with, there exist many RELATED SPEECH TYPES that have developed from one common stock, traditionally called VULGAR LATIN.
- 39. The term VULGAR LATIN refers to a popular or colloquial form of Latin, spoken at the time of the Roman Empire.
- 40. The related speech-types existing in Italy are so varied that a Venetian and a Roman, a Tuscan and a Sicilian, or any two speakers of different regional dialects often cannot understand each other if each speaks his own dialect.
- 41. In a sense, the situation is similar to one in which a London Cockney, a Maine farmer, and a Scottish shepherd might try to communicate with one another. They would find it very difficult to communicate if each used his own, individual brand of English.
- 42. Because dialects like Venetian, Roman, Milanese, and Neapolitan are spoken in the geographical area called 'Italy,' and because of the basic relationship between them, linguists refer to them as ITALIAN, whether they are considering them as individual dialects or as a whole.
- 43. Thus, the term ITALIAN may refer to many different dialects, individually considered, or to the sum total of all such dialects.

* * * * *

44. The linguistic distinction between a LANGUAGE and a DIALECT may be compared to the distinction that exists in spectrology between a so-called PRIMARY COLOR and a SHADE.

- 45. The concept <u>red</u>, for example, embraces many shades, such as <u>rose</u>, <u>ruby</u>, and <u>scarlet</u>, but all may be referred to as <u>ired</u>, the cover-all term for this group of closely related color-types.
- 46. As a PRIMARY COLOR represents a set of COLOR SHADES, each of which may be referred to by the name of the PRIMARY COLOR, so a LANGUAGE then represents a set of DIALECTS, each of which may be referred to by the name of the LANGUAGE.
- 47. If a COLOR SHADE (such as scarlet or rose) is one form of a PRIMARY COLOR (such as red), a DIALECT (such as Florentine or Neapolitan) is one form of a LANGUAGE (such as Italian).
- *48. Complete the following statement:

The term COLOR SHADE has meaning only when opposed to the term PRIMARY COLOR; the term DIALECT has meaning only when opposed to the term .

- *49. Is the shade of <u>scarlet</u> more <u>red</u> than another shade of red such as rose?
- *50. Is the <u>Florentine dialect</u> more <u>Italian</u> than another Italian dialect such as <u>Neapolitan</u> or <u>Venetian</u>?
- *51. Are scarlet and rose two forms of red?
- *52. Are <u>Florentine</u> and <u>Neapolitan</u> two forms of <u>Italian</u>?
- *53. Is the shade of <u>rose</u> ever referred to as 'red'?
- *54. May the <u>Neapolitan dialect</u> ever be referred to as 'Italian'?

55. In the 14th century many Italian writers wrote in a style which was characteristic of their own dialect. One such writer was Dante Alighieri, born in Florence in the region of Tuscany.

* * * * *

- *56. What was Dante Alighieri's dialect of Italian?
 - 57. The works of Dante gained such prestige that his style was imitated by other writers of his day. Consequently, his dialect, Tuscan, gradually came to be a model of speech and writing for many Italians.

- 58. Throughout the centuries, great writers, university professors, and other learned Italians have agreed to use Tuscan as the basis for a kind of Italian that has come to be 'idealized' by many. This type of Italian, that one has attempted to teach in schools and which is represented in traditional grammar texts, will be referred to here as IDEALIZED STANDARD ITALIAN, or ISI.
- *59. On which Italian dialect is ISI based?
- *60. Is the kind of Italian that has generally been taught in schools based on Tuscan?
 - 61. While <u>based</u> on the Tuscan dialect, ISI is not <u>wholly</u> Tuscan. Throughout the centuries the Tuscan dialect, as well as the other Italian dialects, has undergone certain changes in matters of phonology, vocabulary, and grammar. These changes have not all been incorporated in ISI. On the other hand, ISI contains certain features of phonology, vocabulary, and grammar which belong to Italian dialects other than Tuscan.
- *62. Is ISI wholly Tuscan?
- *63. Are all the features of Tuscan found in ISI?
- *64. Does ISI contain non-Tuscan features?
- *65. Have other Italian dialects contributed to what is found in ISI?
 - 66. With the unification of Italy in 1861 and the rise in prestige of the new capital, Rome, in 1870, the idealized speech of the 'cultured Roman' has increasingly constituted a rival to Tuscan as the basis for ISI. A certain amount of controversy has thus arisen pertaining to the acceptability in ISI of certain linguistic features, the source of which is either Florence or Rome.
- *67. Is ISI based primarily on the Roman dialect?
- *68. Which Italian dialect still forms the basis for ISI?
- *69. Are features of the Roman dialect of any importance in ISI?

- 70. If one considers ISI, however, as an ideal speech-type approached more closely and more often by some Italian speakers than by others, one cannot deny that in practice nowhere is this ideal achieved with absolute exactness.
- *71. May ISI then be said to have any real native speakers?

* * * * *

- 72. Italians striving to speak ISI will naturally pronounce ISI differently according to their regional dialects. These various pronunciations, together with regional features of vocabulary and grammar that may appear in the speech of Italians, in reality constitute different types of speech.
- 73. Some of these Italian speech-types are accepted as 'standard' by most educated speakers of Italian; others are not so accepted. The accepted types constitute what is here referred to as PRACTICAL STANDARD ITALIAN, or PSI.
- *74. Which is only an 'ideal,' ISI or PSI?
- *75. Which, on the other hand, is 'real,' ISI or PSI?
- *76. You would expect an educated Italian, then, to speak which of the two -- ISI or PSI?
- *77. What would you expect two educated Italians from different parts of Italy to use in speaking with each other?
- *78. Will the pronunciation of these two Italians be exactly the same?
- *79. Will <u>all</u> the vocabulary and grammar used by these two Italians be necessarily identical?
- *80. Consequently, would you call PSI (a) one dialect or (b) various kinds of speech?

* * * * *

*81. Is PSI accepted as 'standard' by most educated speakers of Italian?

- *82. If ISI and PSI are standard forms of Italian, would it be appropriate to refer to any other kind of Italian speech as NON-STANDARD ITALIAN or NSI?
- *83. Are there any native speakers of ISI?
- *84. Are there any native speakers of PSI?
- *85. Are there any native speakers of NSI?
- 86. Many Italians grow up speaking two forms of Italian one classifiable as PSI, and the other classifiable as NSI.
- 87. Thus, although a person from Genoa and a person from Bologna, for example, might have difficulty communicating with each other in their individual brands of NSI, they can easily communicate by using PSI.

* * * * *

- 88. Italian speakers, like speakers of other languages, are often worried about whether a certain linguistic feature is 'good' or 'bad', 'correct' or 'incorrect'. Since such terms are value judgments that mean different things to different people, it is probably more practical in language discussions to replace them with the terms IDEALIZED STANDARD ITALIAN, PRACTICAL STANDARD ITALIAN, and NON-STANDARD ITALIAN.
- 89. A linguistic item may be perfectly 'correct' or 'appropriate' in NSI, but 'incorrect' or 'inappropriate' in PSI; also, something may be 'correct' in PSI, but not in NSI.
- 90. Instead of the threefold distinction of ISI, PSI and NSI, many Italian speakers make only a twofold distinction. For them, ISI and PSI are indiscriminately referred to by such terms as STANDARD ITALIAN, ITALIAN, or LA LINGUA; NSI they call NON-ITALIAN or DIALECTS.
- 91. The preceding exercises have attempted to show that every Italian speaks one or more 'brands' or 'dialects' of Italian. Some of these 'dialects' are 'standard,' whereas others are 'non-standard.'

92. This course will try to teach the type of Italian referred to here as ISI, but only when the latter does not differ markedly from PSI. In other words, anything in ISI that represents only something idealized, but not actually said in everyday Italian speech, may be given for students information, but what students are expected to learn is what Italians actually say!

TEST (not recorded)

- 1) Are there any native speakers of ISI?
- 2) Is ISI based upon any one Italian dialect?
- 3) On which dialect?
- 4) Is ISI identical to Tuscan?
- 5) Are there any native speakers of PSI?
- 6) Is ISI identical to PSI?
- 7) Does PSI contain regional variants?
- 8) Are there any native speakers of NSI?
- 9) Can one be a native speaker of PSI and a native speaker of NSI at the same time?
- 10) As used in this unit, does the term 'dialect' refer to a corrupted version of a 'language'?
- 11) Is 'Milanese' a dialect of Italian?
- 12) Is 'Tuscan' a dialect of Italian?
- 13) Do Italians speak different dialects?
- 14) Might one dialect be incomprehensible to the speaker of another dialect?
- 15) May the term 'Italian' refer to a dialect such as Neapolitan or Sicilian?
- 16) In an environment in which people speak only NSI, would it be 'correct' for a speaker of NSI to speak PSI?
- 17) In such an environment, what would be the 'correct' form of speech ISI, PSI or NSI?
- 18) Is ISI more 'Italian' than NSI?

- 19) Is PSI more 'Italian' than NSI?
- 20) For students who plan to deal with Italians of varied social levels, what is it most advisable that they learn -- ISI, PSI or NSI?

CHECK ANSWERS WITH YOUR INSTRUCTOR.

PRELIMINARY UNIT B

SOUNDS OR LETTERS?

- % l. Here are two English words. Listen. $\underline{\text{die}}$ $\underline{\text{tie}}$
- *2. In their written form these two words differ. Is this difference found in the first letter, the second letter, or the third letter?
- *3. In their spoken form, are these two words pronounced exactly the same?
- *4. If letters may be said to represent sounds, do the letters d and t in these two words represent different sounds?
 - 5. Now you will hear an English sentence. Listen carefully.
- *6. What is the second word in the sentence you just heard? Listen again.
 - 7. In everyday American English speech the word spelled m-e-d-a-l and the word spelled m-e-t-a-l may both represent something that sounds the same ---
- *8. Of course, if one wants to give these two words a <u>reading</u> pronunciation, one may say/med'l/ for the first and /met'l/ for the second, but is this <u>reading</u> pronunciation always maintained in normal, everyday American English?
- *9. Is it true then that the letters <u>d</u> and <u>t</u> may sometimes represent the same type of sound?
- 10. Let us for a moment stop and think about this "same" type of sound heard in the pronunciation of both the word spelled m-e-d-a-l and the word spelled m-e-t-a-l. Listen again to what could be either word:

- *11. Does this last pronunciation contain what is often called a 'd-sound' or a 't-sound' as in the reading pronunciations /med'l/ and /met'l/ respectively?
- *12. Would it be consistent to call the particular sound in question either a 'd-sound' or a 't-sound' when it differs from what is often called a 'd-sound' or a 't-sound' as in the reading pronunciations /med'l/ and /met'l/?
- 13. Terms like the 'd-sound' or the 't-sound' may mean different things to different people, and in order to avoid confusion it is important that one be consistent in one's use of such terms.

* * * * *

- 14. Listen to the following five English words:

 nation nature soften tie waiting
- *15. In their written form all of these words have one <u>letter</u> in common. What is it?
- *16. In their spoken form, however, do all of these words have any one sound in common? Listen again.

 nation nature soften tie waiting
- *17. In these five words, does the letter <u>t</u> represent the same sound?
- *18. As a matter of fact, does it represent any sound at all in the word <u>soften</u>?
- 19. Now listen to the following seven English words:

 lose off old one son woman work
- *20. In their written form all of these words have one letter in common. What is it?
- *21. In their spoken form, however, do all of these words have any one sound in common? Listen again.

 lose off old one son woman work
- *22. In these seven words, does the letter o represent the same sound?

- *23. People sometimes use the term 'the o-sound' to refer to:
 - a) the type of sound heard in the <u>name</u> of the letter, i.e., the sound /ow/,

or

b) the type of sound represented by the letter o in a given word, such as in the word off.

Are these two uses of the term the same?

- *24. Similarly, people sometimes use the term 'the t-sound' to refer to:
 - a) the first sound-type heard in the word tie, for instance,

 α r

b) the sound-type represented by the letter <u>t</u> in any given word, such as in the word <u>nature</u>.

Are these two uses of the term the same?

- *25. In view of the preceding observations, is it immediately clear what one means when one uses terms like 'the o-sound' or 'the t-sound'?
- *26. Isn't it even more confusing when one uses terms like the o' or 'the t,' since it is not at all clear as to whether one is referring to a <u>letter</u> or a <u>type of sound</u>?

- *27. Which of the following two may be articulated and heard:
 a) a sound b) a letter?
- *28. Is a symbol used in writing or printing to represent speech sounds a sound or a letter?
- 29. The emphasis on spelling in the English-speaking world has caused many people to confuse speech and writing, or sounds and letters, and many people find it difficult to think of sounds as existing separately from letters.
- 30. However, sounds do exist separately from letters, and as a matter of fact, writing came into existence only after human speech was already completely developed.

- 31. Writing is a system of <u>representing</u> speech sounds, but it is an <u>arbitrary</u> system, and often an <u>inadequate</u> one.
- 32. If, as we saw in frame No. 15, a letter like <u>t</u> can stand for at least five different types of sounds in English, and, as we saw in frame No. 20, a letter like <u>o</u> can stand for at least seven different types of sounds in English, it should not be surprising to find that in another language familiar letters like <u>t</u> or <u>o</u> may represent even other types of sounds.
- *33. Is it possible then, that in a language like Italian a type of sound similar (if not identical) to the one represented by the letter <u>d</u> in the English word <u>medal</u> or by the letter <u>t</u> in the English word <u>metal</u> may be represented by a letter other than d or t?
- *34. Is it possible that such a letter might even be the letter r?

- 35. Statement (a), which follows, has sometimes been used to mean statement (b).
 - a) "The t in the word soften is silent."
 - b) "The letter <u>t</u> in the word <u>soften</u> represents no sound."
- *36. In statement (a) what is meant by 'the \underline{t} ,' a sound or a letter?
- *37. If the term 'silent' is a term that pertains to the field of speech, and letters pertain to the field of writing or printing, is not a confusion reflected here between speech on the one hand, and writing and printing on the other?
- *38. Is a letter ever 'noisy' (i.e., does a letter ever 'make a sound')?
- *39. Do letters 'make' sounds or do they 'represent' certain types of sounds?

*40.	Supply the	missing	words	in th	ne following	statement:	
	"The	<u>t</u> i	n the	word	soften	no sound.	**

* * * * *

- 41. Examine statement (c) which follows:

 The letter t in nature is pronounced like ch.
- *42. Which are produced vocally, letters or sounds?
- *43. Can a letter be 'pronounced' then, in the sense of 'produced vocally'?
- *44. Let us examine what is meant by <u>ch</u> in statement (c). Is it the sound-type represented by the symbol <u>ch</u> in the word chemistry, for example?
- *45. Is it the sound-type represented by the symbol <u>ch</u> in the word <u>chef</u>?
- *46. Is it the sound-type represented by the symbol ch in the word cherry?
- *47. The following statement is more linguistically accurate than statement (c). Fill in the missing items.

 "The letter t in the word nature the sound-type represented by the symbol in the word cherry, for example."

* * * * *

- 48. Examine statement (d) which follows
 "The 'o-sound' is sometimes written ew, as in sew."
- *49. Is the term 'the o-sound' ever ambiguous?
- *50. Which of the following are used in writing or printing -- letters or sounds?
- *51. What is 'written' then, a sound or a letter?
- *52. The following statement is more linguistically accurate than statement (d). Fill in the missing items.

 "The _____-type represented by the letter o in the word old, for example, is sometimes _____ by the letters __, as in sew."

- 53. Examine statement (e) which follows:
 "The o in lose sounds like oo."
- 54. A general term like 'the o' is ambiguous. One might be referring to the letter o, or to a type of sound (see frame no. 26).
- *55. If one is referring to a type of sound, would it not be better to clarify and say the sound-type represented by the letter o!?
- *56. If one means 'the letter o,' is it linguistically accurate to say that a letter 'sounds' like something?
- *57. Do letters make sounds?
- *58. Let us examine what is meant by <u>oo</u> in statement (e). Is it the sound-type represented by the symbol <u>oo</u> in the word <u>flood</u>, for example?
- *59. Is it the sound-type represented by the symbol oo in the word brooch?
- *60. Is it the sound-type represented by the symbol <u>oo</u> in the word foot?
- *61. Is it the sound-type represented by the symbol <u>oo</u> in the word <u>food</u>?
- *63. The following is another statement which is more linguistically accurate than statement (e). Fill in the missing items.

SUMMARY

In this unit we have seen that:

1) one letter may represent two or more different sound-types.

examples:

the letter t in: nation, nature, tie, waiting the letter o in: lose, off, old, one, son, woman, work

2) a letter sometimes represents no sound.

example:

the letter t in soften.

3) two or more different letters or symbols may represent only one sound-type.

example:

the letter \underline{t} in <u>nature</u>, the letter \underline{c} in <u>cello</u>, and the symbol \underline{ch} in \underline{cherry} all represent the same sound-type.

TEST (not recorded)

(supply the missing words)

Main conclusions reached in this unit:

- 1) In speaking about languages, sounds and letters should not be confused; _____ pertain to the spoken language, and _____ pertain to the writing system of a language.
 - N.B. This course will try to differentiate between letters of the alphabet and sounds or sound-types by using the terms LETTER, SOUND or SOUND-TYPE.
- 2) Writing systems are an <u>arbitrary</u> means of representing in a given language.
- 3) The writing systems of two languages may use the same letters of the alphabet, but the use of identical letters does not mean that the types of sounds represented are necessarily ______.

NOTE: In order to avoid confusion, these units will usually refer to Italian sound-types by a capitalized symbol between slanted lines. For example, /D/.

CHECK ANSWERS WITH YOUR INSTRUCTOR.

PRELIMINARY UNIT C

SOUNDS AND SOUND-CLASSES

ı.	If the English exclamation 'Oh!' were pronounced hundreds
	of times by the same speaker, it could be shown that no
	two utterances of 'Oh!' are exactly alike. However, 1t
	would be possible to arrive at certain average character-
	istics of the utterances, and a certain range of definable
	differences could be established. One might observe that
	the mouth could have varying degrees of roundness or openness for 'Oh!' and that this range of variation is different for the exclamation 'Aw!' for example.
	-

2.	Many	typ	es	of	var	iat	Lon	that	exist	in	a	language	are	not
	usual	.1у	hea	ard	bу	the	ave	erage	persor	1.				

3٠	() () () () () ()
4.	To the speaker of Standard Italian all these sounds are normally classified as the 'same sound.' Listen again. () () () () () ()
5•	Here is another series of SOUNDS. Listen carefully.
6.	To the speaker of Standard Italian all these sounds are normally classified as the 'same sound.' Listen again. () () () () () ()

- 7. In a given language, speakers are able to communicate because they somehow classify sounds as being 'the same' or 'different.'
- 8. When sounds are heard or classified as 'the same' in a given language, we may say that we are dealing with a SOUND-CLASS.
- 9. For practical purposes, sounds may be said to belong to the same SOUND-CLASS when they cause no difference between the meanings of words in the language.

- 10. In English, the word spelled b-i-t may represent different pronunciations (especially of the last sound), but the meaning of the word does not change along with the pronunciation. Three different pronunciations are:

 (a) (b) (c)
- *11. Since the meaning remains constant, what may we say that the last sound heard in each of these three pronunciations belongs to?
 - 12. On the other hand, the English words house (as in: 'This is our house.') and house (as in 'We don't house them.') differ both in pronunciation and in meaning.
- *13. Since the meaning is different, does the last sound heard in each of these two words belong to the same sound-class or to different sound-classes?
 - 14. A sound-class such as the two described in frame No. 12 will be called a DISTINCTIVE SOUND-TYPE.
- *15. Is a DISTINCTIVE SOUND-TYPE a letter?
- *16. Is a DISTINCTIVE SOUND-TYPE a sound?
- *17. Is a DISTINCTIVE SOUND-TYPE a class of sounds?
- *18. Complete the following statement:

 "A DISTINCTIVE SOUND-TYPE is not a sound, but a
 ."
- *19. Since the establishing of SOUND-CLASSES or DISTINCTIVE SOUND-TYPES depends upon the meanings of the words in a given language, is it possible then that two sound-types may be classified as belonging to one SOUND-CLASS in one language but that the same two sound-types may be classified as belonging to two different SOUND-CLASSES in another language?
- *20. May a DISTINCTIVE SOUND-TYPE be established without reference to a given language?
- *21. Does the study of a foreign language involve distinguishing the DISTINCTIVE SOUND-TYPES of the language?

- *22. Does distinguishing the DISTINCTIVE SOUND-TYPES of a given language involve hearing and classifying sounds the way the native speaker of that language does?
- 23. It is customary to write symbols for DISTINCTIVE SOUND-TYPES between slanted lines, and to say, for instance, that the English /k/ consists of the initial sound-types heard in words like:

key coo quit

24. The range of variation possible for the sound-types belonging to any one class may be large or small. For most of the DISTINCTIVE SOUND-TYPES that exist in ISI (Idealized Standard Italian) the range is very small.

- 25. You will now hear the English exclamation 'Ah!' pronounced twice. Repeat after each utterance.

 () ()
- 26. Now you will hear the English exclamation 'Ee!' pronounced twice. Repeat after each utterance.

 () ()
- 27. Now we will try going from 'Ah!' to 'Ee!' As you do so, you should feel the front part of your tongue move forward and upward in your mouth. Repeat after each utterance, and notice that the air passes freely out of the mouth.

 () ()
- 28. Now you will hear a sound that we make when we want someone to be quiet. Listen and repeat.

 () ()
- 29. Notice that for this type of sound the front part of the tongue is in a raised position against the roof of the mouth, and air passes through the constricted opening.

 Listen and repeat again.

 () ()
- 30. Whenever the air does not pass freely out of the mouth for a sound, but encounters an obstruction or a constriction of some sort, we may say that we are dealing with a CONSONANT sound.

- *31. The sound-type represented by 'Shi' in English then, is what kind of sound?
- *32. Is the sound heard in the exclamation 'Ah!' a CONSONANT sound?
- *33. Is the sound heard in the exclamation 'Eel' a CONSONANT sound?
- * 34. In the English word see is the first sound a CONSONANT sound?

- 35. The following is a sequence of two non-consonant sounds.

 Listen.
- 36. The sequence you have just heard constitutes two pulse beats, or two SYLLABLES.
- 37. You will now hear a sequence with three pulse beats, or three SYLLABLES.
- *38. How many syllables do you hear in the following sequence?
- *39. How many do you hear in the following?
 - 40. A non-consonant sound that constitutes one pulse-beat or syllable is called a VOWEL.
- *41. Is the following sound a VOWEL or a CONSONANT?
 ()
- *42. What about the following?
- *43. And the following?
- * 44. How many vowels do you hear in the following utterance?

- *45. If there were two vowels, how many syllables were there?
- 46. Now listen to something a little different that sounds something like this two-vowel sequence.
- *47. How many syllables did you hear?
 - 48. In this last utterance, two sounds were present, but only one syllable.
 - 49. What you heard was a vowel sound -/A/- preceded by another sound.
 - 50. This other sound does not constitute a syllable by itself, but has to be pronounced along with a vowel.
- *51. If so, is it a VOWEL?
- 52. This sound, that is something <u>like</u> a vowel but that does not constitute a syllable may be referred to as a SEMIVOWEL. It will be represented in these units as /Y/.
- 53. Listen again to the difference between (a) a two-vowel sequence, and (b) a sequence consisting of semivowel + vowel.

 (a) (b)
- *54. What do you hear in the following --(a) a two-vowel sequence or (b) a sequence consisting of semivowel + vowel?
- *55. What do you hear now?
- *56. And now?
- *57. And now?
- *58. And now?

*59.	And now?
	()
*60.	And now? ()
* 61.	And now? ()
62.	A semivowel does not always appear before a vowel. It may occur after a vowel. Listen.
63.	What you have just heard is a vowel sound -/0/- followed by /Y/. Notice that there is only one syllable. Listen again. ()
*64.	What do you hear in the following(a) a two-vowel sequence or (b) a sequence consisting of vowel + semivowel? ()
*65.	What do you hear now? ()
*66.	And now? ()
*67.	And now? ()
*68.	And now? ()
*69.	And now? ()
* 70.	And now? ()
71.	Now listen to the vowel /A/ following another important semivowel. ()

- 72. Here is this same semivowel before another vowel sound.
- *73. The following begins with a semivowel. Is it the semivowel of frames No. 46 through No. 70 or not?
- *74. Does the following begin with the /Y/ or this new semivowel which we will represent here as /W/?
- *75. What about the next utterance?
- 76. Now you will hear the vowel /A/ followed by the /W/ semivowel. Listen.
- *77. The following ends with a semivowel. Is it the /Y/ semivowel or the /W/ semivowel?
- *78. Does the following end with the /Y/ semivowel or the /W/ semivowel?
- *79. What about the next utterance?
- *80. And the next one?
 ()
 - 81. The three categories of sound-types that we have been discussing --i.e., consonants, vowels, and semivowels--are all important in Italian.

A <u>CONSONANT</u> is a sound-type characterized by an obstruction or a constriction of the flow of air. Example: English /k/.

A <u>VOWEL</u> is a non-consonant (i.e., no obstruction or constriction of the flow of air) sound-type that constitutes one pulse-beat or syllable. EXAMPLE: Italian /A/.

- A <u>SEMIVOWEL</u> is a sound-type similar to a vowel, but <u>not</u> constituting a syllable. Example: Italian /Y/.
- 83. It is convenient to say that in Standard Italian there are 30 distinctive sound-types -- 21 consonants, 7 vowels, and 2 semivowels.

TEST A (Answers not recorded)

- 1) Complete the following statement:

 "The letter \underline{k} in the English words \underline{key} and \underline{ski} represents only one _____."
- 2) Complete the following statement:

 "The letter t in the English word spelled b-i-t represents at least three different sounds (as in the pronunciations (1) (2) (3), but only one ."
- 3) Do the underlined portions of each of the following English words represent the same sound-type?

 <u>chef fascistic nation ocean shell sure</u>
- 4) Do the underlined portions of each of the following English words represent the same sound-type?

 has jazz
- 5) Does the letter <u>s</u> represent the same distinctive sound-type in the following two English words?

 as us
- 6) Does the symbol gh represent the same distinctive sound-type in the following six English words?

 ghetto though cough hiccough jughead ought

CHECK ANSWERS WITH YOUR INSTRUCTOR.

TEST B (not recorded)

Match the terms on the left with the definitions on the right.

- (1) consonant

 (a) a group of sounds that are heard or classified as 'the same' in a given language, and that make no difference between the meanings of the words in a given language.
- (2) letter (b) a non-consonant sound that constitutes one pulse-beat.
- (3) semivowel (c) a pulse-beat.
- (4) sound (d) a sound made with some obstruction or constriction of the flow of air.
- (5) sound-class (e) a sound somewhat like a vowel, but not constituting a pulse-beat.
- (6) syllable (f) a symbol used in writing or printing to represent speech sounds.
- (7) vowel (g) something that may be articulated and heard.

CHECK ANSWERS WITH YOUR INSTRUCTOR.

PRELIMINARY UNIT D

STRESS

- 1. In the preceding unit we talked about pulse beats, or syllables.
- 2. The following utterance constitutes one syllable.
- 3. The following constitutes two syllables.
 ()
- *4. How many syllables does the following English word constitute?

 (give)
- *5. How many syllables are in the following English word? (giving)
- *6. The English sentence Give me two books contains four words. How many syllables does it contain?
 - 7. Depending upon the context, the sequence give + me + two + books may be pronounced in different ways, making one syllable more prominent than all the others.
 - 8. Here is one context. The two underlined items show what is being contrasted.

 context No. 1: "Don't show me two books; give me

two books."

- 9. Of the last four words in this context, the word give is pronounced somewhat more loudly than the rest. The item give is thus said to be STRESSED, and the other three words are referred to as UNSTRESSED.
- 10. Here is another context, with the underlined items again indicating what is being contrasted.

 context No. 2: "Don't give him two books; give me two books."

- *11. Of the last four words in context No. 2, which is the STRESSED item?
 - 12. Here is another context, and another contrast. context No. 3: "Don't give me one book; give me two books."
- *13. Of the last four words in context No. 3, which is the STRESSED item?
 - 14. Here is context No. 4.

 context No. 4: "Don't give me two newspapers; give

 me two books."
- *15. Of the last four words in context No. 4, which is the STRESSED item?
 - 16. The STRESS feature that we have just examined is important. The phrase 'give me' in context No. 1 does not imply the same thing (and hence does not mean the same thing) as the phrase 'give me' in context No. 2.
- *17. Does the phrase 'two books' in context No. 3 imply the same thing as the phrase 'two books' in context No. 4?
- *18. Does the phrase 'two books' then mean the same thing as the phrase 'two books?'
 - 19. Although the stress feature that we have been examining is important in English, it is even more important in Italian, where very often the wrong stress on an individual word may change the meaning of the word.
 - 20. Listen to the following Italian utterance. It is the
 word for 'salts.' You will hear it three times.
 () () ()
- *21. How many syllables does the word contain?
- *22. Which syllable is stressed, the first or the second?
 - 23. Now here is a similar utterance. This word does <u>not</u> stand for 'salts,' but expresses the idea 'it went up.' Listen closely.

 () () ()

- *24. How many syllables does the word contain?
- *25. Which syllable is stressed, the first or the second?
- *26. As far as stress is concerned, then, is the Italian word for 'salts' stressed like 'two books' or 'two books'?

 Listen again.

 () () ()
- *27. And what about the Italian word for 'it went up' --- is it stressed like 'two books' or 'two books'? Listen.

 () () ()

(answers not recorded) TEST

You will hear some English words, each said twice. Write Α. in column I those words that are stressed like 'two books'; write in column II those that are stressed like "two books."

	I	II	
	two books!	two books	
1. 2. 3. 4. 5. 6. 7. 8. 9. 10. 11. 12. 13. 14. 15. 16. 17. 18. 19. 20. 21.			
will be and som As you whether	will hear some Italian stressed on the first see stressed on the second hear each word, put a the word you hear is such esecond.	syllable (like ' <u>two</u> bo d syllable (like 'two l' or a '2', according	oks!) books!). to
2.	9.	16.	
7			

10.

11.

12.

13.

14.

В.

3.

4.

5. 6.

7.

17.

18.

19.

20.

C. You will hear some three-syllable English words, each said twice. As you hear them, write in column I those that are stressed like 'give me two'; write in column II those that are stressed like 'give me two'; write in column III those that are stressed like 'give me two.'

	I	II	III
	give me two!	give me two!	give me two
1.			
2.			
3.			
4.			
5•			
6.			
1. 2. 3. 4. 5. 6. 7. 8.			
8.			
9•			
10.			
11.			
12.			

D. Now you will hear some Italian words, each said twice. Some will be stressed on the first syllable (like 'give me two'), some stressed on the second syllable (like 'give me two'), and some stressed on the third syllable (like 'give me two'). As you hear each word, write 'l,' '2' or '3', according to whether the word you hear is stressed on the first, the second or the third syllable.

1. 2. 3. 4. 5. 6. 7. 8. 9. 10. 11. 12.	16. 17. 18. 19. 20. 21. 22. 23. 24. 25. 26. 27. 28.	31. 32. 33. 35. 36. 37. 38.
13.	28.	
14.	29.	
15.	30.	

E. You will hear some four-syllable English words, each said twice. As you hear them, write in column I those that are stressed like 'give me two books'; write in column II those that are stressed like 'give me two books'; write in column III those that are stressed like 'give me two books'; write in column IV those that are stressed like 'give me two books.'

F. Now you will hear some Italian items, each said twice. Some will be stressed on the first syllable (like 'give me two books'), some stressed on the second syllable (like 'give me two books'), some stressed on the third syllable (like 'give me two books'), and some stressed on the fourth syllable (like 'give me two books'). As you hear each item, write 'l,' '2,' '3' or '4,' according to whether the item you hear is stressed on the first, the second, the third or the fourth syllable.

1.	10.	19.	28.	37•
2.	11.	20.	29.	38.
3. 4.	12.	21.	30.	39.
4.	13.	22.	31.	40.
5. 6. 7.	14.	23.	32.	
6.	15.	24.	32. 33.	
	16.	25.	34.	
8.	17.	26.	35•	
9•	18.	27.	36.	

CHECK ANSWERS WITH YOUR INSTRUCTOR.

UNIT I

1.	Listen to the following Italian vowel, which we will call vowel No. 1. () ()
2.	Here is an English vowel. () ()
3.	Here is Italian vowel No. 1 followed by the English. (1) () (1) ()
*4.	Which is the Italian vowel, x or y? (x) (y) (x) (y)
5•	Here is another English vowel.
6.	Here is Italian vowel No. 1 followed by the English. (1) () (1) ()
*7.	Which is the Italian vowel, x or y? (x) (y) (x) (y)
8.	Here is another English vowel. () ()
9•	Here is Italian vowel No. 1 followed by the English. (1) () (1) ()
10.	Are both of these Italian vowel No. 1?
11.	Are both of these Italian vowel No. 1?
12.	Are both of these Italian vowel No. 1?
13.	Which is Italian, x, y or z? (x) (y) (z) (x) (y) (z)
14.	Which is it now, x, y or z? (x) (y) (z) (x) (y) (z)

*15.	Which is it now, x, y or z? (x) (y) (z) (x) (y) (z)
*16.	Are these three all Italian vowel No. 1?
*17.	Are these three all Italian vowel No. 1?
*18.	Does the following syllable contain vowel No. 1?
* 19.	Does the following syllable contain vowel No. 1?
*20.	Does the following? () ()
*21.	What about this one? () ()
*22.	Is the following Italian vowel No. 1? () ()
23.	So far, vowel No. 1 has been presented as a rather short, clipped' sound. A longer version of vowel No. 1 would be the following. () ()
24.	This is the short vowel No. 1 followed by the long vowel No. 1. () () ()
*25.	Which is the short vowel, x or y? (x) (y) (x) (y)
* 26.	Are the following three all short? () () () () ()
*27.	Are these three all short? () () () () ()
	* * * *

I-2

28.	Now listen	to	the girl's name spelled A-m-a-n-d-a,	first
	pronounced	in	English, then pronounced in Italian.	
	()	()	() ()	

- 29. Notice that the vowel sounds in the Italian pronunciation are all vowel No. 1.

 ()
- *30. Are they all the short vowel No. 1?
- *31. Which vowel in the word sounds a little <u>longer</u> than the other two --- the first, the second or the third?

 ()
- *32. Which vowel in the word sounds a little <u>louder</u> than the other two --- the first, the second or the third?

 ()
 - 33. That vowel which is relatively loud in an utterance is usually said to be STRESSED, and the other vowels are called UNSTRESSED.
- *34. Which vowel is stressed in the following?
 ()
- *35. Is this stressed vowel longer than the unstressed vowels in the word?

 ()
 - 36. Most speakers of Standard Italian tend to make stressed vowels a little longer than unstressed vowels, although this tendency seems to be less strong in Northern Italy than in the rest of Italy.

* * * * *

- 37. The following is an Italian syllable. Listen closely. (da) (da) (da)
- 38. The sound-type represented by the letter <u>d</u> in Italian is a sound-type not normally heard in English. Said with an American accent, the Italian syllable just given would sound like:

 ()()()

I-3

- 39. Here is the Italian followed by the English: (x) (y) (x) (y)
- 40. The basic difference between the Italian consonant and the English one has to do with the position of the tongue in the mouth. Whereas in English the letter <u>d</u> usually represents a sound-type made by having the front part of the tongue touch the <u>gum ridge behind the upper teeth</u>, in Italian the same letter usually stands for a sound-type made by having the front part of the tongue touch the upper teeth.
- 41. A sound made by having the front part of the tongue touch the upper teeth is sometimes referred to as a DENTAL sound. The symbol /D/ will be used here to represent this particular dental sound.
- 42. Have your tongue touch your upper teeth and repeat the Italian syllable. (The 'X' that appears after some parentheses means that you are to repeat what you hear after what is indicated by each pair of parentheses.)

 ()X ()X
- 43. Now repeat the word Amanda, remembering that the /D/ is dental, and that all the vowels are the same --- vowel No. 1.

 ()X ()X ()X
- *44. As you have seen, vowel No. 1 is represented in Italian by what letter?

TEST (answers not recorded)

Indicate by 'yes' or 'no' whether the utterances you hear are Italian or not. Each utterance will be heard twice.

- 1)
- 2)
- 3)
- 4)
- 5)
- 6)
- 7)
- 8)
- 9)
- 10)

CLASSROOM ACTIVITY

- 1) Correct test answers.
- 2) Practice the following:

vowel No. 1

/DA/

/AMÁNDA/

UNIT II

1.	Listen to the following Italian vowel, which we will call vowel No. 2. () ()
2.	Here is an English vowel. () ()
3.	Here is Italian vowel No. 2 followed by the English. (2) () (2) ()
*4.	Which is the Italian vowel, x or y? (x) (y) (x) (y)
5•	Now listen to the short vowel No. 2 followed by the long vowel No. 2. () () () ()
* 6.	Which is the short vowel, x or y? (x) (y) (x) (y)
*7.	Are the following three all short? () () () () ()
* 8.	Are these three all short? () () () () ()
9.	Vowel No. 2 should be pronounced with the mouth relatively closed, and the lips in a rounded position. Because the lips are rounded it is referred to as a ROUNDED vowel. Round your lips and repeat vowel No. 2 as you hear it. ()X ()X
	* * * *
10.	Now repeat the following syllable containing vowel No. 2. ()X ()X
*11.	Here is another Italian syllable. Does it contain vowel No. 1 or vowel No. 2? () ()

12.	The Italian syllable you just heard begins with a consonan	t
	sound something like the initial consonant of the English	
	word 'key.' Listen to the Italian syllable followed by it	s
	English counterpart.	

()()()

- *13. Are the following all Italian syllables?
 () () () () ()
- *14. Are the following all Italian syllables?
 () () () () ()
- *15. Which is Italian, x or y? (x) (y) (x) (y)
 - 16. The difference between the Italian consonant you have been hearing (which we will represent as /K/) and the English consonant has to do with a characteristic of certain sounds in English which is absent in Italian. Certain English sounds are pronounced with a puff of air, which should be avoided in Italian. A consonant pronounced with such a puff of air is called ASPIRATED. Italian consonants should never be ASPIRATED.
 - 17. Repeat the following Italian syllable, represented <u>ca</u>. Remember that the consonant is <u>not</u> aspirated. (ca)X (ca)X (ca)X
 - 18. This unaspirated sound-type is very much like the second consonant heard in the English word 'scar.'
 - 19. If you listen carefully, you can hear a difference in the pronunciation of the sound-types represented by the letter <u>c</u> in the following two English words: 'car' 'scar.'
 - 20. In the word 'car,' the sound-type in question is aspirated, but in the word 'scar' it is not aspirated. Listen again.

 (car) (scar) (scar)
 - 21. The Italian /K/ is, therefore, more like the consonant represented by the letter <u>c</u> in 'scar' than like the initial consonant of 'car.' It is, in other words, not aspirated. To pronounce it, try thinking of an initial /s/ before uttering the /K/.

22. Now repeat again. (ca)X (ca)X

- 23. Now say the Italian name that corresponds to the English Luke. It is spelled L-u-c-a.

 (Luca)X (Luca)X
- *24. What have we been calling the following vowel sound?
- *25. Is Italian vowel No. 2 stressed in the following name?
 () ()
- *26. What letter is used in Italian to represent vowel No. 2?
 - 27. Repeat the two names you have learned so far.

 (Amanda)X (Luca)X (Amanda)X (Luca)X

TEST A (not recorded)

Use	the following five words to fill in the blanks: aspirated dental rounded short stressed
1)	Vowel No. 2 is avowel.
2)	The first vowel in the name <u>Luca</u> and the second vowel in the name <u>Amanda</u> are
3)	Both the first and the last vowels in the name Amanda are
4)	The letter <u>d</u> in Italian usually represents a consonant.
5)	Italian consonants are normally not
	TEST B (answers not recorded)
	icate by 'yes' or 'no' whether the utterances you hear are lian or not. Each utterance will be heard twice.
1)	
2)	
3)	
4)	
5)	
6)	
7)	
8)	
9)	
10)	

CLASSROOM ACTIVITY

- 1) Correct test answers.
- 2) Practice the following:

```
vowel No. 1 vowel No. 2
```

/DA/

/KA/

/AMÁNDA/

/LÚKA/

UNIT III

1.	Listen to the following Italian vowel, which we will call vowel No. 3. () ()
2.	Here is an English vowel. () ()
3.	Here is Italian vowel No. 3 followed by the English. (3) () (3) ()
*4.	Which is the Italian vowel, x or y? (x) (y) (x) (y)
5•	Now listen to the short vowel No. 3 followed by the long vowel No. 3. () () ()
*6.	Which is the short vowel, x or y? (x) (y) (x) (y)
*7.	Are the following three all short? () () () () ()
*8.	Are these three all short? () () () () ()
9.	To pronounce vowel No. 3 correctly, make your lips tense by pulling your mouth back tightly as if to produce a forced grin. Keep your mouth relatively closed. Repeat after the model. ()X ()X ()X
10.	The following syllable contains vowel No. 3. Listen and repeat. ()X ()X
*11.	Does the following syllable contain vowel No. 3?
*12.	What about this one? () ()

*13.	And this one? () () * * * * *
14.	The Italian syllable you just heard begins with a consonant sound something like the initial consonant of the English word tea. Listen to the Italian syllable followed by its English counterpart. () () () ()
*15.	Are the following all Italian syllables? () () () () ()
*16.	Are the following all Italian syllables? () () () () ()
*17.	Which is Italian, x or y? (x) (y) (x) (y)
18.	There are two main differences between the Italian consonant you have been hearing and the English consonant.
19.	Like the English consonant sound heard in do, the English consonant of tea is made by having the front part of the tongue touch the gum ridge behind the upper teeth. Listen to the following English word. (tea) (tea) (tea)
20.	The Italian consonant heard in frames No. 13 through No. 17 and represented here as $/T/$, is usually made like the Italian $/D/$ by having the front part of the tongue touch the upper teeth.
*21.	What is such a sound called?
*22.	Is the English consonant in teal normally dental?
23.	Now listen carefully to the English word tea. (tea) (tea) (tea)

- 24. The English consonant in this word is followed by a puff of air. Listen again.

 (tea) (tea) (tea)
- *25. Therefore, the English consonant in the word teal is said to be what?
- *26. Are Italian consonants normally aspirated?
- *27. Therefore, is the Italian /T/ aspirated?
- *28. Is the following statement true or false?

 "Unlike the English consonant in 'tea; the Italian /T/
 is normally dental and not aspirated."
 - 29. The unaspirated /T/, though normally dental, is very much like the second consonant heard in the English word *star.*
 - 30. If you listen carefully, you can hear a difference in the pronunciation of the sound-types represented by the letter t in the following two English words: 'tar' 'star.'
 - 31. In the word 'tar,' the sound-type in question is aspirated, but in the word 'star' it is not aspirated. Listen again.

 (tar) (star) (tar)
 - 32. The Italian /T/ is, therefore, more like the consonant represented by the letter t in 'star' than like the initial consonant of 'tar.' It is, in other words, not aspirated. To pronounce it, try thinking of an initial /s/ before uttering the /T/.
 - 33. Now repeat. (ta)X (ta)X (ta)X
 - 34. Now try the following. Remember to avoid making a strong puff of air. Think of inhaling rather than exhaling. (ti)X (ti)X (ti)X
 - 35. Listen again to the Italian syllable <u>ti</u> followed by the English word tea. (ti) (tea) (ti) (tea)
- *36. Is the following Italian or English?

*37.	What about this one? () ()
* 38.	And this one? () ()
	* * * *
39•	Now listen to the girl's name spelled T-i-n-a, first pronounced in English, then pronounced in Italian. () () () ()
40.	Now repeat the Italian version of the name, remembering that the /T/ is dental and not aspirated. (Tina)X (Tina)X
*41.	What letter is used in normal Italian spelling to represent $/\mathrm{T}/?$
*42.	This name contains two vowels, vowel No. 3 and vowel No. 1. Which is stressed? () ()
*43.	Which vowel is longer in this name, vowel No. 3 or vowel No. 1?
*44.	What letter is used to represent vowel No. 3?
45.	Repeat the three names you have learned, after the model. (Amanda)X (Luca)X (Tina)X (Amanda)X (Luca)X (Tina)X

TEST A (not recorded)

	TEST A (not recorded)
Use	the following items to fill in the blanks: dental not aspirated vowel 1 vowel 2 vowel 3
1.	Of the three vowels you have learned, only is rounded.
2.	Unlike the first consonant in the English word tea, both /T/ and /D/ are
3.	/K/, /T/ and /D/ are
4.	The final vowel in the name Tina is
5.	The stressed vowel in the name Tina is
	TEST B (answers not recorded)
	lcate by 'yes' or 'no' whether the utterances you hear are lian or not. Each utterance will be heard twice. 1)
	2)
	3)
	4)
	5)
	6)
	7)
	8)
	9)
1	.0)

CLASSROOM ACTIVITY

- 1) Correct test answers.
- 2) Read the following Italian words or syllables:

а

u

i

da

ca

na

man

lu

ti

Amanda

Luca

Tina

UNIT IV

- *1. Is the following sound, vowel No. 1, No. 2 or No. 3?
 () ()
- *2. What about this one?
- *3. And this one?
- *4. Is this No. 1, No. 2, No. 3 or some other vowel?
 () ()
 - 5. The vowel you have just heard sounds somewhat like the first vowel sound in the English words 'seven' or 'seventy.' Thus, we might conveniently refer to this vowel as vowel No. 7 or vowel No. 70. However, because this vowel, unlike vowels No. 2 and No. 3, is pronounced with the mouth relatively open, perhaps the zero digit in No. 70 can be used effectively here as a reminder of an OPEN vowel. For this reason we shall refer to it as vowel No. 70. In pronouncing it don't be afraid to open your mouth wide.

* * * * *

- 6. The following is a syllable you have already heard. (ca) (ca)
- 7. Remember that the consonant in this syllable is not aspirated.

(ca)X (ca)X

- 8. The particular consonant sound-type in question is /K/. Pronounce this consonant before vowel No. 3.
 ()X ()X
- 9. The combination you have just made is an Italian word that signals a question asking for the identity of someone. Hence it corresponds roughly to the English question words 'who' and 'whom.'

- 12. Now you will hear a question in Italian asking for the identity of a third person being referred to.

 () ()
- *13. This question has two vowels in it. Which of the following are they?

No. 1 and No. 2

No. 70 and No. 1

No. 3 and No. 70

- 14. Here is the proper spelling for this question. Repeat, while looking at the spelling. Notice that our units will use the special type s for vowel No. 70 in a stressed position in a word.

 (Chi è?)X (Chi è?)X (Chi è?)X
- 15. Notice that the question just given contains two words that sound like one, with the stress on the last vowel. ()X ()X
- *16. Two or more words said without any pause between them, form what may be called a BREATH GROUP. The phrase Chi &? has how many breath groups?

* * * * *

- 17. The following may be an answer to Chi &?, and constitutes one breath group. Imitate as closely as possible.

 (È Amanda.)X (È Amanda.)X
- 18. Here are three other possible answers. Listen carefully and repeat, noticing that any consonant that immediately follows the word £ is pronounced strongly.

(È Luca.) X (È Tina.) X (È Eva.) X (È Luca.) X (È Tina.) X (È Eva.) X

19. Repeat the following question-answer pairs.

(Chi e?)X (È Amanda.)X

(Chi è?)X (È Luca.)X

(Chi &?)X (È Tina.)X

(Ch1 &?)X (È Eva.)X

*20. Observe the following model:

S: Chi è?
R: È Amanda.

NOTE: 'S' stands for 'stimulus,' and 'R' stands for 'response.'

You will now be asked the question from the preceding model. Every time you hear the question, quickly give the appropriate response using the names as they appear in the following list. Your response will be confirmed each time.

Alina Amina Bista Eva Fina Gina Lea Lia Lina

Luca Magda

Mena

Mina Nena

Nina

Nini

Sabina

Savina

Spina

Tina

* * * * *

- 21. If the meaning of Chi &? is: 'a question asking for the identity of a person being referred to', the following then are some of the ways of translating the Italian into English:
 - a) Who is it?
 - b) Who is she?
 - c) Who is he?
 - d) What's his name?
 - e) What's her name?
 - f) What's the name of the person being referred to?
- *22. Is there only one English translation possible for the Italian Chi &?
- *23. Do the English translations given all 'mean' the same thing --- that is, may they all be used interchangeably in any given situation?
- *24. Do they all refer to the same specific situation?
- *25. Let us now take the very specific situation in which one wishes to identify a famous man being described in a guessing game. Might one ask any of the following questions?

Who is it?

Who is he?

What's his name?

- *26. In a particular situation then, might two or more utterances be used to refer to the same thing?
- 27. Obviously then, the MEANING of something depends upon the situation or situations in which it is used.
- 28. If you know what something may be used to refer to, and how to use it in a particular situation or context, you have learned one of its MEANINGS.
- 29. The MEANING of an utterance like Chi è? may be arrived at by a definition such as 'a question asking for the identity of a person being referred to', and by examples of situations in which Chi è? is used.

- 30. Sometimes a TRANSLATION of something like Chi &? may give one a clue to its MEANING, but the MEANING of something should not be confused with its TRANSLATION into another language.
- 31. The different translations given for Chi &? are different English ways of expressing what the Italian Chi &? refers to.
- *32. Are the translations themselves MEANINGS, or are they reflections of (or clues to) MEANINGS?
- 33. Sometimes from a number of different translations of an utterance there is one that is used to reflect most of the meanings (or the primary meaning) of the individual words in the utterance. For instance, in the case of Chi &? perhaps the translation most usually found is 'Who is it?'. Such a translation is often referred to as the LITERAL TRANSLATION.
- 34. The English word 'who' is the literal translation of the Italian word chi.
- *35. Consequently, can you expect to find 'who' in most cases in which Italians use the word chi?
- *36. Should you expect to find 'who' in <u>all</u> cases in which Italians use <u>chi</u>, and should you expect to find <u>chi</u> in all cases in which English speakers use 'who'?
- 37. Unfortunately for the language learner, it is not always easy to equate words in one language with words in another language.
- 38. As a consequence, it is impractical (and often misleading) for the language learner to equate words in one language with words in another language.
- 39. Let's suppose for a moment that Charles (a fictitious student of Italian) is the type of student who needs to equate words in one language with words in another language.

- 40. If 'who' is the literal translation of the Italian word chi, Charles would expect to find chi in the normal Italian translation of the following two sentences:
 - (a) Who did it?
 - (b) He's the person who did it.
- 41. However, whereas chi may be used in the translation of (a), it is not to be used in the translation of (b).
- 42. It is natural for Charles to be puzzled by this fact since he has been equating 'who' with chi.
- 43. On the other hand, the student who has been taught that chi is found in certain kinds of questions (for which the LITERAL TRANSLATION into English involves 'who') should not be so puzzled.
- *44. Is sentence (a) a question?
 - 45. Obviously then, you can expect <u>chi</u> in the Italian translation of (a).
- *46. Is sentence (b) a question?
 - 47. Obviously then, you should not expect <u>chi</u> in the Italian translation of (b).
- *48. Is the TRANSLATION of something the same as its MEANING?
- *49. You will now be given both a TRANSLATION and a MEANING of the Italian sentence <u>È Amanda</u>. Tell which is the TRANSLATION and which is the MEANING.
 - a) "A statement identifying 'Amanda' as the individual being referred to."
 - b) "Amanda is the one."
- *50. As a consequence, is it more accurate to say statement 'x' or statement 'y'?
 - x) The Italian word chi means 'who.'
 - y) The Italian word chi may be translated as 'who.'
- *51. In order to learn the MEANING of something, should you pay attention to the situations and contexts in which it is used?

- *52. Can English TRANSLATIONS be used as <u>clues</u> to the MEANING of an Italian word or phrase?
- *53. Can you know the MEANING of something without your being able to give a TRANSLATION of it?
 - As you learn to say things in Italian, try to understand and remember the situations and contexts in which they appear. At all times try to avoid associating Italian words and phrases with English. Naturally, you will find that many times you will be associating Italian and English ---- this is natural for a native speaker of English ---- and sometimes this has to be done. However, if you consciously try to avoid making such associations you will find that you will be
 - a) concentrating more on the Italian way of saying things,
 - b) understanding Italian better, and
 - c) speeding up the learning process, since you will be going directly from the Italian utterance to its MEANING, without having to translate first into English in order to arrive at the MEANING.

TEST (not recorded)

Use		following items to fill in the blanks:
		irated breath group dental literal translation ning open vowel situations strongly pronounced
		nslation vowel No. 70
	1)	The letter <u>e</u> in Italian may represent
	2)	Two or more words said without any pause between the words form what may be called a
	3)	Unlike vowels No. 2 and No. 3, vowel No. 70 is an
	4)	One may get a good clue to the meaning of an utterance by paying attention to the in which it is used.
	5)	'It's Amanda' is the of <u>E Amanda</u> .
	6)	'Amanda is the one' is a of £ Amanda.
	7)	'A statement identifying 'Amanda' as the individual being referred to' is the of È Amanda.
	8)	A consonant immediately following the word $\hat{\underline{\epsilon}}$ is
	9)	One big difference in the pronunciation of the English word 'key' and the Italian word chi is that the consonant in the English word is, whereas the consonant in the Italian word is not.
	10)	The big difference in the pronunciation of the English word 'tea' and the Italian word ti is that the consonant in the English word is aspirated and not, whereas the consonant in the Italian word is not aspirated and (NOTE: The same word fits in both blanks here.)

CLASSROOM ACTIVITY

- 1) Correct test answers.
- 2) Practice the following Italian names according to steps (1) and (2):

Amanda

Alina

Amina

Bista

Eva

Fina

Gina

Lεa

Lia

Lina

Linda

Luca

Magda

Mena

Mina

LITTIC

Nena

Nina

Nini

Sabina

Savina

Spina

Tina

- (1) Instructor calls out the names as students write them on the board.
- (2) Instructor points to individual names on the board, and as one student asks the question Chi &?, another student answers & _____, according to the name pointed to. (NOTE: If only one student is present, instructor asks the question.)

UNIT V

- 1. The following are two English sentences:
 - a) Is it?
 - b) Who is it?
- *2. Are (a) and (b) questions or statements?
- 3. Although both (a) and (b) are questions, they illustrate two different types of questions.
- *4. To which question are you more likely to answer 'Yes' or 'No!?
- *5. Which question are you likely to answer with a person's name?
- 6. Since question (a) is asking for a 'Yes' or 'No' answer, we shall call it a YES-NO QUESTION.
- 7. Since question (b) is asking for information other than 'Yes' or 'No,' we shall call it an INFORMATION QUESTION.
- *8. Is the following a YES-NO QUESTION or an INFORMATION QUESTION?

Do you smoke?

- *9. What about this one?

 'Are they leaving tomorrow?'
- *10. And this one?

 !Why did they do it?!
- *ll. And this one?

 'Where's Joe?'
- *12. And this one?

 !How are you?!
- *13. And this one?

 !Have they finished yet?!
- *14. And this one?

 When is he going?!

- *15. And what about the following Italian question?

 Chi &?
 - 16. Unlike most YES-NO QUESTIONS, INFORMATION QUESTIONS begin with a question word such as 'Who,' 'What,' 'Why' 'When,' 'Where,' 'How.'
- *17. What is the question word in the Italian sentence Chi &?
- *18. Where is the stress in this question --- is it on vowel No. 3 or vowel No. 70?
 - 19. Notice that as you go from the unstressed vowel to the stressed vowel in this utterance there is a drop in the tone of voice, or in the pitch level.

 ()X ()X
 - 20. Notice too that as the voice fades into silence the question ends on a low pitch level.

 ()X ()X
 - 21. This drop in the pitch level as one goes from an unstressed syllable to the stressed syllable, and the maintenance of a low pitch level from the stressed syllable on are important characteristics of what will be referred to here as a LOW (or) STRESS-DROP INTONATION.
- 22. If instead of a drop in pitch level, there were a rise in pitch, the question would not be the one most usually heard, and would sound like:

 ()X ()X
- *24. Are all of the following the same?
 () () () () ()
 - 25. A LOW or STRESS-DROP intonation is very common in information questions in Italian, and it is characteristic, therefore, of what may be referred to as a CASUAL information question.

- *26. Is the LOW or STRESS-DROP intonation that we have been talking about used to communicate anything?
- *27. What have we seen it used for? In other words, what kind of utterance is communicated in the Italian example we have been hearing?
- *28. If this particular intonation is used to communicate something, may we say that the intonation has meaning?
- *29. What is its meaning in the Italian example we have been hearing?

* * * * *

- 30. Now listen to the following question and answer: Chi &? & Amanda.
- *31. In your opinion, are both the question and the answer said with a stress-drop intonation? Listen again.

Chi è? È Amanda.

- 32. The stressed vowel in the answer is indicated here by a line underneath the corresponding vowel letter.

 (È Amanda.)X (È Amanda)X
- 33. Notice that the 'drop' occurs right on the syllable with the stressed vowel.

 (È Amanda.) X (È Amanda) X
- 34. When two utterances contain the same types of changes in pitch levels, they are said to have the same INTONATION PATTERN.
- *35. Do both the following question and the following answer have the same intonation pattern?

 (Chi è?)X (È Amanda.)X
 - 36. In Italian, the same intonation pattern is common for both CASUAL INFORMATION QUESTIONS and CASUAL STATEMENTS.
- *37. We have just learned another meaning for a LOW or STRESS-DROP intonation in Italian. What is it?

* * * * *


- 38. Now pay close attention to the intonation of the following question, asking if it is Amanda. ()x()x
- * 39. Is the intonation of this question the same as the one we used for the CASUAL INFORMATION QUESTION? Listen to it again, followed by the CASUAL INFORMATION QUESTION. (x)X(y)X
- ***40.** Is there any 'drop in pitch level' in the question about Amanda? ()x()x
- *41. Is there any 'rise in pitch level' in this question? () x () x
 - 42. The stress in this question is on the vowel of -man-, indicated here by a line underneath the corresponding vowel letter.


(È Amanda?)X (È Amanda?)X

- Does the 'rise in pitch level' occur just as one reaches *43. the syllable with the stressed vowel? (È Amanda?)X (È Amanda?)X
- * 44. Does the question seem to end on a high pitch level or a low pitch level, relatively speaking?
 - 45. This rise in pitch level as one goes from an unstressed syllable to the stressed syllable, and the maintenance of a high pitch level from the stressed syllable on are important characteristics of what may be referred to here as a HIGH (or) STRESS-RISE INTONATION.
 - 46. Whereas a LOW (or) STRESS-DROP INTONATION is common for a CASUAL INFORMATION QUESTION, a HIGH (or) STRESS-RISE INTONATION is common for a CASUAL YES-NO QUESTION.
- ***47.** What is a common meaning for a HIGH or STRESS-RISE INTONATION in Italian?

48.	If we were to use something resembling a musical scale
	to plot the sentences we have been examining, they would
	look like the following:

a)	casual	information	question
			
	Chi	<u> </u>	
		ځ	





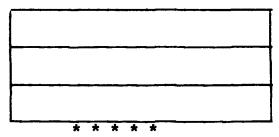
- *49. Listen again to the following ---- is it an INFORMATION QUESTION or a YES-NO QUESTION?

 ()X ()X
- 50. If one were to reply to the preceding question in the affirmative, one could simply say: S1.
- *51. Listen again to this word. Is it being said with a LOW (or) STRESS-DROP INTONATION?

 ()X ()X
- 52. Said with a HIGH (or) STRESS-RISE INTONATION, it would sound like:

 ()X ()X
- *53. With a HIGH (or) STRESS-RISE INTONATION, does the word indicate a question or a statement? Listen again and repeat.

*54. Plot the word <u>Si</u>, said as a casual statement, on the scale below.



- 55. Now listen to a YES-NO QUESTION followed by Si and a more complete answer. Repeat after the model, imitating as closely as possible.

 (È Amanda?)X (Si)X (È Amanda.)X
- 56. Repeat: (È Amanda?)X (Sì, È Amanda.)X
- *57. Following the model shown, answer the questions. Your response will be confirmed each time. (Remember to pronounce strongly any consonant that immediately follows the word £.)

Model. S: & Amanda? R: Sì, & Amanda.

> È Alina? È Amina? È Bista? È Eva? È Fina? È Gina? È Lea È Lia? È Lina? È Linda? È Luca? È Magda? È Mina? È Nena? È Nini? È Sabina? È Savina? È Spina? È Tina?

*58. Now we will do the opposite. As in the model, you will hear a statement for which you are to ask a question.

Model. S: È Amanda.

R: Si? & Amanda?

(the names used will be those of frame No. 57)

* * * * *

NOTE The main purpose of the preceding section was simply to begin making you aware of the importance of intonation so that you will try to imitate it as closely as possible.

With this end in mind we have presented only two commonly heard patterns so far, sometimes exaggerating in order to indicate the differences more clearly to the untrained ear.

If a particular intonation pattern of Italian is similar to one in English accept this as a fact, but do not expect Italian intonation patterns to be like English! Also, if a particular intonation pattern exists in both English and Italian, and its meaning is similar in both languages, accept this as a fact, but do not expect the meaning to be the same! (What may mean cordial politeness in one language may mean anger or displeasure in another.)

The intonation patterns of a language are many and varied, and may even differ from one region to the next. If your instructor's patterns differ from those presented here, by all means imitate your instructor.

TEST A (not recorded)

use	the lollowing underlined items	to fill in the blanks:
	casual information question	information other than
	casual statement	low intonation
	casual yes-no question	low or stress-drop intonation
	high intonation	question word
	high or stress-rise intonation	'yes' or 'no' answer
1)	An intonation pattern character level as one goes from an unstr stressed syllable, plus the mailevel from the stressed syllable	essed syllable to the ntenance of a high pitch
2)	An intonation pattern character level as one goes from an unstr stressed syllable, plus the mailevel from the stressed syllabl	essed syllable to the ntenance of a low pitch
3)	A high or stress-rise intonatio in Italian.	n is often indicative of a
4)	5) A low or stress-drop intona of aor a	
6)	A 'yes-no question' is one that	expects a
7)	An 'information question' is on 'yes' or 'no.'	e asking for
8)	An 'information question' begin	s with a
9)	The word sì, said as a casual y	es-no question, uses a
10)	The word si , said as a casual s	tatement, uses a

TEST B (answers not recorded)

You will hear several utterances, each said twice. Identify the kind of utterance by checking the appropriate column each time.

cuo	11 0211			casual statement	casual information question	casual yes - no question
1)	()	()			
2)	()	()			
3)	()	()			
4)	()	()			
5)	()	()			
6)	()	()			
7)	()	()			
8)	()	()			
9)	()	()			
10)	()	()			
11)	()	()			
12)	()	()			
13)	()	()			
14)	()	()			
15)	()	()			

CLASSROOM ACTIVITY

- 1) Correct test answers.
- 2) Practice reading the TEST B answers* in columns, i.e.
 (a) the casual statements, (b) the casual information questions. (c) the casual yes-no questions.

 *These answers may be obtained from the Instructor or the Instructor's Manual.
- 3) Practice reading the following utterances using the intonations indicated.

Chi è?	(casual information question)
Chi è?	(casual yes-no question) NOTE: This could mean: 'Is the question Chi &?'
È Tina.	(casual statement)
È Tina?	(casual yes-no question)
sì.	(casual statement)
sì?	(casual yes-no question)

UNIT VI

1. In Unit V we examined two kinds of intonation patterns ---- a LOW or STRESS-DROP intonation and a HIGH or STRESS-RISE intonation.

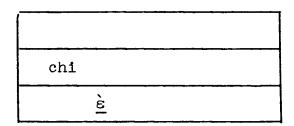
2. These two patterns are indicative of various kinds of CASUAL utterances. For example:

a casual information question - Chi &?

casual statements - È Amanda. Sì.

casual yes-no questions - È Amanda?

- 3. In addition to these two patterns, there is a third type which is heard in Italian in both questions and statements.
- 4. Listen first to the information question asking who someone is and using a STRESS-DROP intonation as illustrated below.



- 5. Remember that one label you learned for this kind of intonation was a CASUAL INFORMATION QUESTION.
- 6. Now listen to the same information question said a little differently.

 () ()
- *7. Is the stress here still on vowel No. 70?
 ()X ()X
- *8. As one goes from the unstressed vowel to the stressed vowel here, is there a drop in pitch level?

 ()X ()X

*9. As one goes from the unstressed vowel to the stressed vowel here, is the pitch level the same?

()X ()X

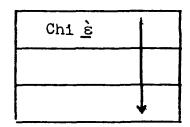
*10. Is there any drop in pitch level at all here?
()X ()X

*11. If there is a drop in pitch level here and the drop does not occur as one goes from the unstressed vowel to the stressed vowel, where does it occur:

()X ()X

*12. Can this intonation rightly be called a LOW or STRESS-DROP intonation if the drop in pitch level occurs after the stressed syllable (or on the stressed syllable itself if no other word follows)?

13. Since the word 'post' expresses the same idea as 'after' this new intonation will be referred to here as a POST-STRESS-DROP intonation, and may be plotted as follows:



NOTE: The vertical arrow indicates a drop in pitch level on the stressed syllable.

14. Because this new intonation is often used to indicate various kinds of emphasis, we will say that it generally signals a POTENTIALLY EMPHATIC UTTERANCE.

.15. Now repeat the CASUAL question followed by the POTENTIALLY EMPHATIC question.

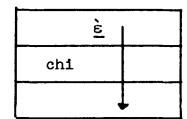
*16. Is the following CASUAL or POTENTIALLY EMPHATIC?

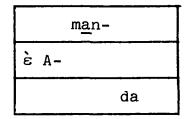
- *17. What about this one?
 () ()
- *18. And this one?
- *19. Now you will hear the expression stating that it is Amanda. Is the meaning CASUAL or POTENTIALLY EMPHATIC?

 () ()
- *20. What about this one?
- *21. And this one?
 - 22. A variation of a POST-STRESS-DROP intonation is one in which there is a <u>rise</u> in pitch level as one goes from the unstressed syllable to the stressed syllable, but after the stressed syllable is reached, there is a <u>drop</u> in pitch level. Listen.

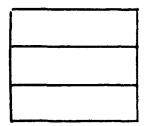
(Chi
$$\underline{\dot{\epsilon}}$$
?) (Chi $\underline{\dot{\epsilon}}$?)

- *23. May this still be called a POST-STRESS-DROP intonation? Listen again and repeat. (Chi $\hat{\epsilon}$?)X (Chi $\hat{\epsilon}$?)X
 - 24. Listen to the same intonation here and repeat. (È Amanda.)X (È Amanda.)X
 - 25. A meaning for this intonation is also a POTENTIALLY EMPHATIC UTTERANCE. It may be plotted as follows:

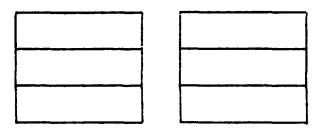




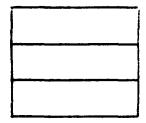
* 26.	Plot	Chi	<u>ε</u> ?	as	a	CASUAL	question,	using	a	STRESS-DROP
	intor	nati	on.							



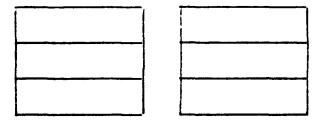
*27. Plot Chi &? as a POTENTIALLY EMPHATIC question in two ways, using a POST-STRESS-DROP intonation each time.



*28. Plot È Amanda. as a CASUAL statement, using a STRESS-DROP intonation.



*29. Plot & Amanda. as a POTENTIALLY EMPHATIC statement in two ways, using a POST-STRESS-DROP intonation each time.



* * * * *

30.	For yes-no questions there are also two kinds of
	POTENTIALLY EMPHATIC intonations. These intonations
	parallel what we have seen in frame No. 29, but instead
	of the POST-STRESS-DROP going to the lowest pitch level
	possible (as in frame No. 29), it drops only slightly
	for yes-no questions. Listen to the two versions.
	() ()

31. The potentially emphatic question asking if it is Amanda may thus be plotted in either of the following ways:

,ω	A-m <u>a</u> n-
	da

* * *	m <u>a</u> r	1-
ξ	A-	da

32. Repeat the CASUAL question followed by the two POTENTIALLY EMPHATIC questions.

(È Amanda?)X ()X ()X (È Amanda?)X ()X ()X

*33. Is the following question CASUAL or POTENTIALLY EMPHATIC?

*34. What about this one?

*35. And this one?
() ()

*36. Identify the following as a CASUAL QUESTION, a CASUAL STATEMENT, a POTENTIALLY EMPHATIC QUESTION, or a POTENTIALLY EMPHATIC STATEMENT.

()x ()x

*37. Do the same with this one. ()X ()X

*38. And with this one. ()X ()X

```
*40.
     Now with this one.
                () x () x
*41.
     And with this one.
                () x () x
*42.
     And with this one.
                ()x()x
*43.
     And with this one.
                ()x()x
44.
     You will now hear a series of short dialogs. Repeat
     each line, imitating the intonation as closely as possible.
     You should review this section many times until you feel
     at ease with these intonations.
         speaker A: Chi è?
                                 (casual information question)
         speaker B: E Amanda.
                                 (casual statement)
                 A: È Amanda?
                                 (potentially emphatic yes-no
                                   question)
                 B: Sì. È Amanda.
                                      (potentially emphatic
                                        statements)
                  A: È Amanda? (casual yes-no question)
    II.
                 B: Sì. È Amanda.
                                      (casual statements)
                          È Amanda?
                  A: Si?
                                      (potentially emphatic
                                        yes-no questions)
                 B: Sì. È Amanda.
                                      (potentially emphatic
                                        statements)
   III.
                 A: Chi ε̂?
                                 (casual information question)
        (no answer, so...) Chi &? (potentially emphatic
                                    information question)
                 B: È Tina.
                                 (potentially emphatic
                                   statement)
                 A: Sì?
                                 (potentially emphatic
                                   yes-no question)
                 B: Si.
                                 (potentially emphatic
                                   statement)
    IV.
                  A: È Tina.
                                 (casual statement)
                 B: Sì? È Tina? (casual yes-no questions)
                 A: Sì. È Tina.
                                    (potentially emphatic
                                      statements)
```

TEST A (not recorded)

Use the following underlined items to fill in the blanks:

information questions

post-stress-drop intonation

potentially emphatic

statements

yes-no questions

- 1) An intonation pattern characterized by either (a) no change in pitch level or (b) a rise in pitch level as one goes from an unstressed syllable to the stressed syllable, plus a drop in pitch level right after the stressed syllable is called a _____.
- 2) A post-stress-drop intonation is often indicative of a utterance in Italian.
- 3) & 4) The post-stress-drop goes to the lowest pitch level possible for _____ and _____.
- 5) The post-stress-drop does <u>not</u> go to the lowest pitch level possible for ______.

TEST B (answers not recorded)

You will hear 20 utterances, each said twice. Identify the kind of utterance by checking two columns for each one --- one check identifying the utterance as CASUAL or POTENTIALLY EMPHATIC, and the second check identifying the utterance as a STATEMENT, an INFORMATION QUESTION, or a YES-NO QUESTION.

						potentially	1	information	
					casual	<u>emphatic</u>	statement	question	question
1)	()	()					
2)	()	()					
3)	()	()					
4)	()	()					
5)	()	()					
6)	()	()					
7)	()	()					
8)	()	()					
9)	()	()					
10)	()	()					
11)	()	()					
12)	()	()					
13)	()	()					
14)	()	()					
15)	()	()					
16)	())					
17)	()	()					
18)	()	()					
19)	()	()					
20)	()	()					
							}		

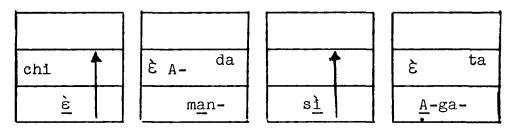
CLASSROOM ACTIVITY

- 1) Correct test answers.
- 2) Practice reading the following utterances using the intonations indicated.
 - a. Chi è? (casual information question)
 - b. Chi è? (potentially emphatic information question)
 - c. È Luca? (casual yes-no question)
 - d. È Luca? (potentially emphatic yes-no question)
 - e. È Luca. (casua: statement)
 - f. È Luca. (potentially emphatic statement)
 - g. Si? (casual yes-no question)
 - h. Sì? (potentially emphatic yes-no question)
 - i. Sì. (casual statement)
 - j. Sì. (potentially emphatic statement)
- 3) First translate into English, and then practice reading the four dialogs of frame No. 44, using the intonations indicated.

UNIT VII

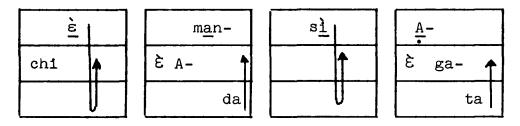
- 1. You have now learned three kinds of intonation patterns --- a LOW or STRESS-DROP intonation, a HIGH or STRESS-RISE intonation, and a POST-STRESS-DROP intonation.
- *2. If the first two patterns are indicative of CASUAL utterances, what is the POST-STRESS-DROP intonation indicative of?
 - 3. In addition to these three patterns, there is a fourth type that is heard in Italian in both INFORMATION QUESTIONS and YES-NO QUESTIONS.
 - 4. Because this fourth type usually suggests greater personal involvement or greater self-interest than the other three patterns, we will say that it is indicative of an INTERESTED utterance.
 - 5. This fourth type of intonation may be divided into two sub-types.
 - 6. Sub-type No. 1 has a <u>low stressed syllable</u> followed by a <u>rise in pitch level</u> as one goes from the STRESS NUCLEUS* to the end of the utterance.

examples:



*The STRESS NUCLEUS means the stressed syllable plus any non-final unstressed syllable(s). 7. Sub-type No. 2 has a high stressed syllable followed by first a drop in pitch level on or leading to the last syllable and then a rise in pitch level as the voice fades into silence.

examples:



8. Looking at the diagrams of frame No. 6, repeat after the model.

(Chi
$$\stackrel{\cdot}{\underline{\epsilon}}$$
?)X ($\stackrel{\cdot}{\epsilon}$ Amanda?)X (S $\stackrel{\cdot}{\underline{1}}$?)X ($\stackrel{\cdot}{\epsilon}$ Agata?)X

9. Now look at the diagrams of frame No. 7 and repeat after the model.

(Chi
$$\stackrel{.}{\underline{\varepsilon}}$$
?)X ($\stackrel{.}{\xi}$ Amanda?)X (S $\stackrel{.}{\underline{1}}$?)X ($\stackrel{.}{\xi}$ Agata?)X

*10. What is a meaning of the intonations we have been hearing in frames No. 8 and No. 9?

* * * * *

- 11. Repeat the following CASUAL INFORMATION QUESTION followed by the INTERESTED INFORMATION QUESTION of sub-type No. 1.

 (a)X (b)X (a)X (b)X
- 12. Repeat the following CASUAL INFORMATION QUESTION followed by the INTERESTED INFORMATION QUESTION of sub-type No. 2. (a)X (b)X (a)X (b)X
- 13. Repeat the following CASUAL YES-NO QUESTION followed by the INTERESTED YES-NO QUESTION of sub-type No. 1.

 (a)X (b)X (a)X (b)X
- 14. Repeat the following CASUAL YES-NO QUESTION followed by the INTERESTED YES-NO QUESTION of sub-type No. 2.

 (a)X (b)X (a)X (b)X

*15.	Identify the following utterance as a CASUAL QUESTION or an INTERESTED QUESTION. Repeat each time. ()X ()X
*16.	What about this one? ()X ()X
*17.	And this one? ()X ()X
*18.	Is the following a CASUAL QUESTION, a POTENTIALLY EMPHATIC QUESTION, or an INTERESTED QUESTION? ()X ()X
* 19.	What about this question? ()X ()X
* 20.	And this one? ()X ()X
*21.	And this one? ()X ()X
*22.	And this one? ()X ()X
* 23.	And this one? ()X ()X
*24.	<pre>Is this a question or a statement? ()X ()X</pre>
* 25.	<pre>Is this a question or a statement? ()X ()X</pre>
* 26.	What about this one? ()X ()X
*27.	And this one? ()X ()X
* 28.	And this one? ()X ()X

VII-3

*****29. What about this one? () x () x

- 30. The consonant you just heard in the preceding example is one that had not been presented earlier. It is a sound very much like the second consonant heard in the English word !spy.!
- If you listen carefully, you can hear a difference in the 31. pronunciation of the sounds represented by the letter p in the following two English words 'par' - 'spar'.
- 32. In the word 'par', the letter p stands for an aspirated sound-type, but in the word 'spar' there is no aspiration. Listen again.

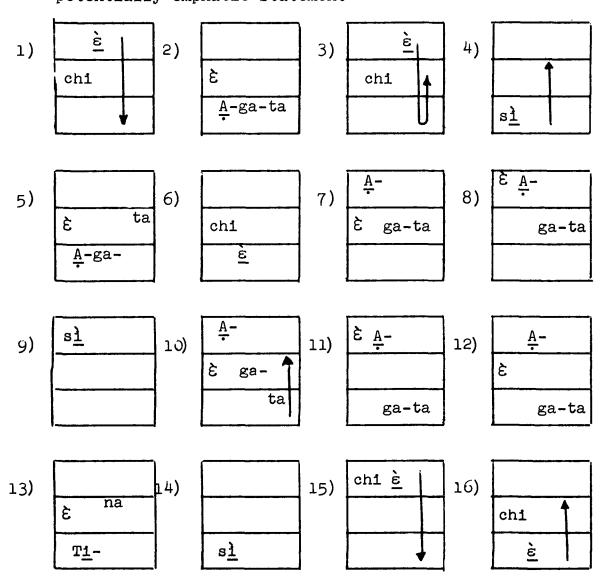
(par) (spar) (par) (spar)

- The Italian /P/ is, therefore, more like the sound-type 33. represented by the letter p in 'spar' than like the initial consonant of 'par.' It is, in other words, not aspirated!
- 34. Occurring after the word &, it, like any other initial consonant following &, is strongly pronounced. Repeat the question of frame No. 29. (È Pia?)X (È Pia?)X
- In order not to release a strong puff of air when making 35. the /P/, you might try (as you were told to do for T in Unit III) thinking of inhaling rather than exhaling. (pi)X (pi)X (pi)X
- 36. Listen now to the Italian syllable pi followed by the English word 'pea.' (pi) (pea) (pi) (pea)
- Is the following Italian or English? *****37. () ()
- *****38. What about this one? ()
- And this one? *****39. () ()

TEST A (not recorded)

The 20 diagrams below illustrate the various intonation patterns you have heard so far. Label each diagram as one of the following:

casual information question
potentially emphatic information question
interested information question
casual yes-no question
potentially emphatic yes-no question
interested yes-no question
casual statement
potentially emphatic statement



VII-5

TEST B (answers not recorde!)

You will hear 20 utterances, each said three times. Identify the kind of utterance by checking two columns for each one --- one check identifying the utterance as 'casual,' 'potentially emphatic' or 'interested,' and the second check identifying the utterance as a 'statement,' an 'information question,' or a 'yes-no question.'

							potentially			information	
					i	casua1	<u>emphatic</u>	interested	statement	question	question
					-						
1)	()) ()	()						
2)	()	()	()						
3)	()	()	()						
	()				Ĭ						
	()				i						
					- 1						
	()				i				1		
	()				- 1						
8)	()) ()	()						
9)	()	()	()						
10)	()	()	()						
11)	()	()	()						
12)					- 1				<u> </u>		
13)					- 1						
14)					- 1						
					- 1						
15)					!						
16)					i						
17)	()	()	()						
18)	()	())						
19)	()	()	()						
20)	()	())						
					١			ĺ			
					ļ						
					l						
					- 1						

CLASSROOM ACTIVITY

- 1) Correct test answers.
- 2) Students practice reading the utterances of TEST A.
- 3) Using the utterances of TEST A, instructor reads and students identify the utterances solely by hearing them.
- 4) Practice reading the following dialogs, using the intonations indicated.

```
I.
       speaker A:
                   Chi È?
                             (interested information question)
       speaker B: E Amanda. (potentially emphatic statement)
                   E Amanda? (interested yes-no question)
               A :
                        È Amanda.
                                   (potentially emphatic
                                      statement)
                   È Amanda?
  II.
               Α:
                                    (casual yes-no question)
                   Sì. È Amanda.
                                    (casual statements)
               B:
               A :
                   Sì? È Amanda?
                                    (interested yes-no
                                     questions)
                   Sì. È Amanda.
                                    (potentially emphatic
               В:
                                     statements)
III.
               A :
                   Chi è?
                                    (interested information
                                      question)
   (no answer, so...) Chi è?
                                    (potentially emphatic infor-
                                     mation question)
               в:
                   È Tina.
                                    (potentially emphatic
                                     statement)
                   Sì?
               A :
                                    (interested yes-no question)
                   sì.
               В:
                                    (potentially emphatic
                                     statement)
  IV.
               A: È Pia.
                                    (casual statement)
               В:
                   Sì? È Pia?
                                    (interested yes-no questions)
               Α:
                   Sì.
                       È Pia
                                    (potentially emphatic
                                     statements)
```

UNIT VIII

* 1.	Is	the	following	sound,	vowel	No.	1,	No.	2,	No.	3	or	No.	70?
			()()											

- *2. What about this one?
- *3. And this one? () ()
- *4. And this one? () ()

ROUNDED vowels?

- *5. Is this one of the four vowels you have studied or some other vowel?

 () ()
 - 6. The vowel you have just heard sounds somewhat like the first vowel sound heard in the English word 'forty.' It is pronounced with the mouth relatively open and rounded. Thus, a convenient name for this vowel might be vowel No. 40, and the zero digit in No. 40 can be used effectively here as a reminder of an OPEN vowel. In pronouncing it make sure that your mouth is kept open and rounded throughout the production of the sound.

 ()X ()X ()X
- *7. Of the five Italian vowels you have now heard, two are pronounced with the lips in a rounded position and may therefore be called ROUNDED vowels. Which are these two

- 8. The following is a syllable you have already heard.
 (na)X (na)X
- 9. The consonant sound-type in this syllable will be named /N/. Pronounce this consonant before vowel No. 40. ()X ()X
- 10. The combination you have just made is an Italian word. Its meaning is the opposite of \underline{si} .

11. Repeat the word, this time looking at its proper spelling.

Notice that our units will use the special type <u>o</u> for vowel No. 40 in a stressed position in a word.

(no)X (no)X (no)X

*12. In both spelling and meaning, this word should remind you of the English word no. Is the following word Italian or English?

()()

- *13. Which of the following is Italian, a, b or c?
 (a) (b) (c) (a) (b) (c)
 - 14. Repeat the Italian again, remembering to round your lips and to keep them rounded throughout the production of the sound.

(no)X (no)X (no)X

15. Repeat the following casual question-answer pairs.

Remember that any consonant that immediately follows the word $\hat{\epsilon}$ is pronounced strongly.

(È Amanda?)X (Sì, È Amanda.)X (È Luca?)X (Sì, È Luca.)X (È Tina?)X (Sì, È Tina.)X (È Eva.)X (Sì, È Eva.)X (È Lola?)X (Sì, È Lola.)X

- *16. Notice that the first vowel in this last name, <u>Lola</u>, is now a familiar one. What is it?
 - 17. The questions of frame No. 15 were yes-no questions followed by an affirmative Si answer. Now repeat the following question-answer pairs in which the immediate answer is a negative No. What follows the No is extra information. Imitate the intonations as closely as possible.

POTENTIALLY

CASUAL EMPHATIC

(È Amanda?)X (No. È Luca.)X
(È Luca?)X (No. È Tina.)X
(È Tina?)X (No. È Eva.)X
(È Eva?)X (No. È Lola.)X
(È Lola?)X (No. È Amanda.)X

- *18. If someone points to a picture of Tina and asks & Amanda?, what may you answer and what extra information may you give in accordance with frame No. 17?
- *19. However, the question E Tina? in reference to a picture of Tina, should evoke what response?
- *20. You will now be asked a series of questions about the identity of someone. Each time you give a positive or a negative answer as in frames No. 18 or No. 19 respectively, according to the names that follow. Your response will be confirmed every time.
 - (1) Amanda
 - (2) Cola
 - (3) Lola
 - (4) Eva
 - (5) Nina
 - (6) Amanda
 - (7) Alina
 - (8) Magda
 - (9) Cola
 - (10) Lia

21. Listen to the following question-answer pairs in which the answer begins with a negative No and is followed by a negative statement. Notice that the consonant immediately following the word no is strongly pronounced!

È Amanda? No, non è Amanda. È Luca? No, non è Luca. È Tina? No, non è Tina. È Eva? No, non è Eva. È Lola? No, non è Lola.

- *22. The negative statement contains a new word. What is it?
- *23. The function of this new word is to negate the meaning of what follows. Thus, if \(\hat{\chi}\) Amanda translates as IIt's Amanda, what is a translation of Non \(\hat{\chi}\) Amanda?

- 24. Whereas in ordinary conversation the word no may occur alone as a short answer to a question, the word non never does, and must be followed by something. A simple way of defining the difference between these two words is to say that no is a stressed word that occurs before a pause (represented in writing by a punctuation mark of some kind), but non is normally an unstressed word that does not occur before a pause.
- 25. Listen again to the following question-answer pairs and repeat, paying close attention to both the intonation and the major stress in the negative statement.

 POTENTIALLY

	TOTHUTTANI
CASUAL	EMPHATIC
(ε Amanda?) X	(No, non ε Amanda.)X
(È Luca?)X	(No, non ὲ Luca.)Χ
(È Tina?)Χ	(No, non È Tina.)X
(ξ Eva?)X	(No, non è Eva.)X
(È Lola?)X	(No, non ε Lola.)X

- *26. In the negative statements following the word no, where does the major stress occur?
- *27. You will now be asked a series of questions about the identity of someone. Each time, give a complete response following the Sì or No that is given. Use an affirmative statement after Sì and a negative statement after No. Your response will be confirmed each time.
 - (1) si
 - (2) Sì
 - (3) No
 - (4) No
 - (5) sì
 - (6) No
 - (7) si
 - cN (8)
 - (9) No
 - (10) sì

28. Up until now you have been asked only one kind of yes-no question ---- an affirmative one. For example, & Amanda?

- 29. The following is a negative yes-no question ---- Non & Amanda?
- *30. Notice that here the major stress occurs in the same place as in the corresponding negative statement. Where does the major stress occur? Listen again: Non & Amanda?
 - 31. A normal response to the question Non & Amanda? may be one of the following:

Sì, è Amanda. No, non è Amanda. No. È Lola.

- *32. Are these the same responses that one might hear in answer to the affirmative question: E Amanda?
- *33. According to what has been said in this unit, is the following question-answer sequence normal in Italian?

 Non & Amanda? Sì, non & Amanda.
- 34. Accordingly, here is a definition of <u>sì</u> ---- 'a word indicating that the affirmative counterpart of a given question is true.'
- 35. Similarly, the word <u>no</u> indicates that the <u>negative</u> counterpart of a given question is true.
- *36. Applying the meanings given in frames No. 34 and No. 35, fill in the blanks with \underline{Si} or \underline{No} in the following questionanswer pairs:

(1) È Nini? ____, È Nini. (2) È Sabina? ____, È Sabina. (3) È Savina? ____. È Eva.

(4) È Spina? ____, non è Spina. (5) È Agata? ____. Non è Linda.

(6) Non è Cola? ____, è Cola. (7) Non è Lola? ____, è Lola.

(8) Non & Amanda? . & Gina.

(9) Non & Luca? ____, non & Luca.

(10) Non è Tina? ____, non è Tina.

If necessary, repeat the preceding until you have mastered it!

- 37. We have now examined two kinds of simple yes-no questions
 --- an affirmative one and a negative one.
- 38. Listen now to a third kind. E Amanda, no?
- 39. What is being expressed in this kind of question is an affirmative statement followed by a question, no?, asking for confirmation or verification as to the validity of the statement. This type of question is sometimes called a VERIFICATION QUESTION.
- 40. In English, this particular verification question may be expressed as:

"It's Amanda, isn't it?"

"It's Amanda, right?"

"It's Amanda, isn't that correct?"

- 41. In Italian, a normal response to this kind of question is the same as what one might hear in answer to the simple questions: È Amanda? or Non È Amanda?
- *42. Thus, is the following question-answer sequence normal in Italian?

È Eva, no? Sì, è Eva.

*43. Is this normal?

È Eva, no? No, non è Eva.

*44. Is this normal?

È Eva, no? No. È Lola.

TEST A (not recorded)

Fill in the blanks with \underline{Si} or \underline{No} in the following questionanswer pairs:

1)	È Alina?	, è Alina.
2)	È Lea	Non È Lola.
3)	Non ὲ Pia?	, ὲ Pia.
4)	È Mina, no?	, è Mina.
5)	È Nena, no?	Non & Amanda.
6)	È Amina?	È Tina.
7)	Non È Lina?	, ὲ Lina.
8)	È Pina?	, non è Pina.
9)	È Nina, no?	, non è Nina.
10)	Non è Lina?	È Lola.
11)	È Nini, no?	È ε _{να} .
12)	È Sabina, no?	Non ὲ Agata.
13)	È Gina?	, ὲ Gina.
14)	Non è Luca?	È Cola.
15)	È Bista?	Non & Amanda.
16)	Non è Mena?	, non è Mena; è Linda.
17)	È Savina, no?	, è Savina.
18)	Non ὲ Magda?	, è Magda.
19)	È Spina, no?	Non è Eva; è Spina.
201	È Eva?	è Iola

TEST B (not recorded)

Match the items on the left with those on the right.

- (1) a (A) 'rounded' vowels
- (2) ϵ (B) a verification question
- (3) i (C) a letter representing vowel No. 1
- (4) o (D) a letter representing vowel No. 40
- (5) u (E) normally an unstressed word that does not occur before a pause
- (6) vowels No. 40 and No. 70 (F) a letter representing vowel No. 70
- (7) vowels No. 2 and No. 40 (G) a letter representing vowel No. 3
- (8) no (H) a stressed word that occurs before a pause
- (9) non (I) 'open' vowels
- (10) È Lola, no? (J) a letter representing vowel No. 2.

CLASSROOM ACTIVITY

- 1) Correct test answers.
- 2) Read the following in Italian:

a ϵ Amanda u o Luca i Tina ϵ va Lola

3) <u>VISUAL AIDS</u>: pictures of different people --- the pictures should bear names like Amanda, Luca, Tina, etc.

Instructor holds up different pictures and asks questions like:

	STUDENT ANSWER
Chi è?	È
È Amanda? Non È Eva? È Lola, no?	Sì, è (or) No, non e, è

UNIT IX

- *2. Is the sound you just heard a vowel?
- *3. How many vowels do you hear in the following?
- *4. How many pulse-beats did you hear?
- *5. How many syllables did you hear, then?
 - 6. Now listen carefully.
 ()
- *7. How many syllables did you hear?
 - 8. In this last utterance, two sounds were present, but only one syllable. Listen again.

 () ()
- *9. Is the first sound-type you heard in this utterance vowel No. 3?
- 10. For convenience, we shall represent the first sound-type in this utterance as /Y/.
- *11. Is /Y/ a vowel if it does not constitute a syllable by itself?
- *12. According to Unit C, what do we call a sound-type similar to a vowel, but not constituting a syllable?
- *13. Is /Y/ a semivowel?
- *14. Is /I/ a semivowel?

15. Now listen to the following Italian name.

()()

* 16.	How many pulse-beats or syllables do you hear in this name? Listen again. () ()
17.	In order to represent the sound-types in this name, we will write: /BYÁNKA/
* 18.	How many vowels does the name contain?
* 19.	Does a vowel precede the stressed vowel?
* 20.	Does a semivowel precede the stressed vowel?
21.	Now repeat the name, making sure that you pronounce only two syllables. ()X ()X
22.	Notice that the /NK/ combination sounds very much like the ending of the English word sunk. ()X ()X
23.	Now look at the way the Italian name is actually spelled, and repeat the name again. (Bianca)X (Bianca)X
*24.	<pre>Is the following pronunciation Italian?</pre>
*25.	Which of the following is Italian, a, b, or c? (a) (b) (c) (a) (b) (c)
26.	Repeat the Italian again. (Bianca)X (Bianca)X
* 27.	If you are introduced to someone whose last name is (), how would you spell the name? Repeat after the model. ()X ()X
* 28.	And if someone's last name is (), how is his name spelled? Repeat after the model. ()X ()X

- *29. If someone's last name is (), how is his name spelled?

 Repeat after the model.

 ()X ()X
- *30. Here is the name of a famous Italian wine -- (). How is the name spelled? Repeat after the model. ()X ()X

- *31. Now listen to the following utterance and tell if you hear /I/ or /Y/.

 () ()
- *32. What about this time?
 - 33. The utterances you heard in frames No. 31 and No. 32 mean two different things. Literal translations of these utterances are respectively 'Who loves?' (for frame No. 31) and 'he (or) she is calling' (for frame No. 32).
- *34. Is this an equivalent of 'Who loves?' or 'He (or) She is calling'?

 () ()
- *35. What about this one?
- *36. The following Italian word is an equivalent of 'was spying.' Does it contain /I/ or does it contain /Y/?
- *37. In view of the preceding, would you say that it is important to keep /I/ and /Y/ differentiated, i.e., not to confuse the two?
- *38. How is /I/ represented in Italian writing?
- *39. How is /Y/ represented in the Italian word /BYÁNKA/?
- 40. The letter <u>y</u> is not normally used in Italian writing, and occurs rarely, mainly in words that have been borrowed from other languages. For example, <u>yacht</u>, <u>yankee</u>.

- 41. In a few words, /Y/ is represented by the letter j, another letter not normally used in Italian. For example, j_2-j_3 .
- 42. However, the letter most usually used to represent /Y/ is the letter i.

- 43. Now listen to the semivowel /Y/ after a vowel. ()X ()X
- *44. How do you think this word is spelled in Italian?
 ()X ()X
- 45. Mai is an Italian word which in most situations translates either the English word 'never' or 'ever.'
- *46. How many syllables do you hear in this word? (mai)X (mai)X
- *47. How many syllables do you now hear in this, the utterance for the Haitian woman!?
 - 48. In this last item the 'normal' pronunciation is reflected in: /LAITYÁNA/.
 - 49. However, in a word like <u>mai</u> in which the letter <u>i</u> is in word-final position after a vowel letter, the pronunciation may be either: /MAY/ or /MÁI/.
- *50. How many syllables, then, may be heard in the pronunciation of the Italian word for '(n)ever'?
 - 51. Because in some words it is important to keep /I/ and /Y/ differentiated, and because the Italian writing system does not do this, our units have two dots above the letter intext to a vowel letter in those words in which the preferred pronunciation seems to be with unstressed /I/ rather than /Y/. If the letter i next to a vowel letter is not so marked, students may for the time being follow the general rule of reading it as /Y/ in an unstressed position.

Thus:

but.

mai

normal spelling

spiava
l'haitiana

Bianca

our spelling

spïava
l'haïtiana

Bianca

mai

* * * * *

- 52. Listen to the following question and repeat.
 ()X ()X
- 53. What you just heard was a casual question asking if a particular individual or thing is in the area. Some of the translations for this utterance are:

IIs he/she/it in?!
IIs he/she/it around?!
IIs he/she/it present?!
IIs he/she/it there?!

- 54. Now look at the spelling and repeat. (C'è?)X (C'è?)X
- 55. If you want to ask if a particular individual is in a given area, you may add a name. Repeat, pronouncing the first consonant of the name very strongly!

 (C'è Bianca?)X (C'è Bianca?)X
- *56. Translate the following sentence into Italian: 'Is Bianca in?'
 - 57. Here is the same question, using an INTERESTED intonation.

 Repeat.

 (C'è Bianca?)X (C'è Bianca?)X
 - 58. A complete affirmative answer is: Sì, c'è Bianca. Repeat, noticing that the consonant immediately following Sì is strongly pronounced!

 (Sì, c'è Bianca.)X (Sì, c'è Bianca.)X
 - 59. A short affirmative answer is: Sì, c'è. Repeat. (Sì, c'è.)X (Sì, c'è.)

- *60. Translate the following into Italian:

 'Is Bianca around?' 'Yes, she's around.'
 - 61. A complete negative answer is: No, non c'è Bianca.

 Repeat, placing the major stress on c'è.

 (No, non c'è Bianca.)X (No, non c'è Bianca.)X
 - 62. The complete negative answer may also be: No, Bianca non c'è. Repeat, placing the major stress on c'è. (No, Bianca non c'è.)X (No, Bianca non c'è.)X
 - 63. A short negative answer is: No, non c'è. Repeat, placing the major stress on c'è.

 (No, non c'è.)X (No, non c'è.)X
- *64. Translate the following into Italian:

 "Is Bianca there?" "No, Bianca isn't here."
 - 65. Here is the sentence for 'Bianca is never in' or 'Bianca is not ever in.' Notice the stress on mai.

 Bianca non c'è mai.

or Non c'è m<u>a</u>i Bianca.

- *66. According to what you have observed so far, in a <u>question</u> involving <u>c'è</u>, does the name of the person usually precede <u>c'è</u> or follow <u>c'è</u>?
- *67. According to what you have observed so far, in an affirmative statement involving c'è, does the name of the person usually precede c'è or follow c'è?
- *68. According to what you have observed so far, in a <u>negative</u> statement involving <u>c'è</u>, does it matter whether the name of the person precedes <u>c'è</u> or follows <u>c'è</u>?
 - 69. The three preceding frames have commented on certain kinds of <u>frequent</u> word order. You should, however, expect to hear other possibilities.

*****70. Observe the following model:

S: C'è Bianca?

R: Sì, c'è Bianca.

You will now be given a series of questions asking if a particular individual is in the area. Give a complete affirmative response as in the model above. Your response will be confirmed each time.

*****71. Observe the following model:

S: C'è Bianca?

R: No, non c'è Bianca.

You will now be given a series of questions asking if a particular individual is in the area. Give a complete negative response as in the model above. Your response will be confirmed each time.

Now you will be asked one of the following kinds of *****72. questions:

> C'è Bianca? 'Is Bianca in?' Non c'è Bianca? 'Isn't Bianca in?'
> C'è Bianca, no? 'Bianca is in, isn't she?'

Regardless of the kind of question, you are to answer either in the affirmative (as in frame No. 70) or in the negative (as in frame No. 71), according to the indication given. Your answer will be confirmed each time.

1) SÌ 6) No 2) Sì 7) No 3) Sì \mathbf{N} o 8) 4) Sì 9) c

10) 5) Sì No

You will now hear a series of short dialogs. Repeat each 73. line, imitating as closely as possible. You should review this section many times until you feel at ease with each line. Note that in dialog V, the word chi is like & and c's in that a consonant immediately following it is normally strongly pronounced!

A: C'è Bianca? I.

B: Sì, c'ε.

A: C'à Eva? II.

B: No, non c'è.

- A: C'è Eva? III. B: No, Eva non c'è; c'è Bianca.
- A: C'è Bianca? IV.
 - B: Chi?
 - A: Bianca!
 - B: Sì, $c'\underline{\hat{\epsilon}}$.
- ٧.
- A: Chi c'è?
 B: C'è Bianca.

 - A: Non c'è Eva? B: No, Eva non c'è.
- VI.
- A: C'è Eva, no?
 B: No, Eva non c'è.
 A: Oh, non c'è mai!
- A: C'è l'haïtiana? VII.
 - B: No, non c'è l'haïtiana.

TEST A (answers not recorded)

You will hear 20 utterances, each said twice, and each containing <u>either</u> vowel No. 3 or the semivowel /Y/. For each utterance, put a check in the appropriate column according to whether you hear the vowel or the semivowel.

	vowel No. 3	semivowel /Y/
1)		
2)		
3)		
4)		
5)		
6)		
7)		
8)		
9)		
10)		
11)		
12)		
13)		
14)		
15)		
16)		
17)		
18)		
19)		
20)		

TEST B (not recorded)

Translate the following into Italian, using what has been presented to date.

- 1) Is Gina in? No, she's not.
- 2) Who's there? Luca's there.
- 3) Who is it? It's Luca.
- 4) It's Bianca, isn't it? No, it's Eva.
- 5) Isn't Linda around? No, she's never around.
- 6) The Haitian woman is present, isn't she? Yes, she is.
- 7) Isn't it Lola? Yes. It's not Lia.
- 8) Is Tina here? Yes, Tina's here.
- 9) Is Luca there? No, he isn't.
- 10) Amanda's here, right? No, Amanda's not here.

CLASSROOM ACTIVITY

- 1) Correct test answers.
- 2) Practice reading the first 16 answers of Test A. These may be obtained from the Instructor or the Instructor's Manual.
- 5) First translate into English, and then practice reading the seven dialogs of frame No. 73.

UNIT X

- *2. Is the sound you just heard a vowel?
- *3. How many vowels do you hear in the following?
- *4. How many pulse-beats did you hear?
- *5. How many syllables did you hear, then?
- *7. How many syllables did you hear?
 - 8. In this last utterance, two sounds were present, but only one syllable. Listen again.

 () ()
- *9. Is the first sound-type you heard in this utterance vowel No. 2?
- 10. For convenience, we shall represent the first sound-type in this utterance as /W/.
- *11. Is /W/ a vowel if it does not constitute a syllable by itself?
- *12. According to Unit C, what do we call a sound-type similar to a vowel, but not constituting a syllable?
- *13. Is /W/ a semivowel?
- *14. Is /U/ a semivowel?

15. Now listen to the following Italian word.

()

- *16. How many pulse-beats or syllables do you hear in this word?
 - 17. In order to represent the sound-types in this word, we will write:

/KWI/

- *18. How many vowels does the word contain?
- *19. Does a vowel precede /I/ here?
- *20. Does a semivowel precede /I/ here?
- 21. Now repeat the word, making sure that you pronounce only one syllable.

 ()X ()X
- 22. Remember that /K/ is not aspirated. ()X ()X
- 23. Now look at the way the Italian word is actually spelled, and repeat it again.

 (qui)X (qui)X
- 24. Notice that the /KW/ combination is represented here by the letters qu. This is normal in Italian, and there are very few exceptions to this rule.
- 25. The word <u>qui</u> is an Italian word which in most situations translates the English word 'here,' as opposed to 'there.'
- 26. The opposite of qui is li.
- *27. How might you express in Italian the idea, ! Here, not there!?
- *28. If you are introduced to someone whose last name is (), how would you spell the name?

* * * * *

*29. Now listen to the following utterance and tell if you hear /U/ or /W/ in the second syllable.

* 30.	What	about	this	time?
_			()	()

- 31. The utterances you heard in frames No. 29 and No. 30 mean different things. Literal translations of these utterances are respectively 'laky' or 'pertaining to a lake' (for frame No. 29) and 'which' or 'she who' (for frame No. 30).
- *32. Is this an equivalent of 'laky' or 'which'?
 () ()
- *33. What about this one?
- *34. The following Italian word is an equivalent of 'duel.'

 Does it contain /U/ or does it contain /W/?

 () ()
- *35. In view of the preceding, would you say that it is important to keep /U/ and /W/ differentiated, i.e., not to confuse the two?
- *36. How is /U/ represented in Italian writing?
- *37. How is /W/ represented in the Italian word /KWI/?
- 38. The letter \underline{w} is not normally used in Italian writing, and occurs only rarely, mainly in words that have been borrowed from other languages. For example, watt, Washington.
- 39. The letter normally used to represent /W/ is the letter \underline{u} .

- 40. Now listen to the semivowel /W/ after a vowel. ()X ()X
- *41. How would you spell this word in Italian?
 ()X ()X
- *42. How many syllables do you hear in this name?

 ()X ()X

- *43. How many syllables do you hear in the following Italian word, the word for 'fearful'?

 () ()
- 44. Because in some words it is important to keep /U/ and /W/ differentiated, and because the Italian writing system does not do this, our units have two dots above the letter u next to a vowel letter in those words in which the preferred pronunciation seems to be with unstressed /U/ rather than /W/. If the letter u next to a vowel letter is not so marked, students may follow the general rule of reading it as /W/ in an unstressed position.

Thus:	normal spelling	our spelling
	lacuale	lacüale
	duello	düsllo
	pauroso	paüroso
bu	t,	
	qui	qui
	Augusta	Augusta

- 45. Listen to the following question and repeat, remembering to pronounce the consonant following ε very strongly!

 (ε qui?) χ (ε qui?) χ
- 46. What you just heard was a casual question asking if a particular individual or thing is here. The normal translation for this utterance is:

 *Is he/she/it here?
- 47. If you want to ask whether a particular individual is here, you may add a name. Repeat.

 (È qui Augusta?)X (È qui Augusta?)X
- *48. Translate the following sentence into Italian: 'Is Augusta here?'
 - 49. Here is the same question, using an INTERESTED intonation. Repeat.

 (È qui Augusta?)X (È qui Augusta?)X
 - 50. A complete affirmative answer is: Sì, è qui Augusta. Repeat, placing the major stress on qui.

 ()X ()X

X-4

- 51. The complete affirmative answer may also be: Sì, Augusta è qui. Repeat, placing the major stress on qui.

 ()X ()X
- 52. A short affirmative answer is: Sì, è qui. Repeat, placing the major stress on qui.

 ()X ()X
- *53. Translate the following into Italian:

 'Is Augusta in this place?' 'Yes, she's here.'
- 54. A complete negative answer is: No, non $\dot{\epsilon}$ qui Augusta. Repeat, placing the major stress on $\dot{\epsilon}$.

 ()X ()X
- 55. The complete negative answer may also be: No, Augusta non $\underline{\hat{\epsilon}}$ qui. Repeat, placing the major stress on $\underline{\hat{\epsilon}}$.

 ()X ()X
- 56. A short negative answer is: No, non $\frac{\varepsilon}{2}$ qui. Repeat, placing the major stress on $\frac{\varepsilon}{2}$.
- *57. Translate the following into Italian:

 'Is Augusta here?' 'No, Augusta isn't here.'
- 58. Here is the sentence for 'Augusta is never here.' Notice the stress on mai.

Augusta non è mai qui.

or Non è mai qui Augusta.

- *59. According to what you have observed so far, in a question involving <u>è qui</u>, does the name of the person usually precede <u>è qui</u> or follow <u>è qui</u>?
- *60. According to what you have observed so far, in a <u>statement</u> involving <u>è qui</u>, does the name of the person usually precede or follow?
- *61. In frame No. 26 you were given the opposite of qui. What is it?

- *62. In order to ask if someone is here in Italian, you say: È qui? What would you say, then, to ask if someone is there?
- *63. Translate the following sentence into Italian: 'Is Augusta there?'
- 64. Here is the same question, using an INTERESTED intonation.
 Repeat.
 (È lì Augusta?)X (È lì Augusta?)X
- 65. If in a given sentence you wish to talk about 'in that place' instead of 'in this place,' the word <u>lì</u> is simply used in place of <u>qui</u>.
- *66. Express the following idea using li: 'Augusta is never there.'

- *67. In Unit IX you were given an expression that is used to talk about someone being in a given area. What was it?
- 68. A major difference between c'è and è qui or è lì is that the latter two expressions are preferably used whenever one is pointing to an area or emphasizing the idea of 'here' or 'there.' C'è, on the other hand, implies no emphasis on the location and is often used as a translation of the English 'is in,' 'is around,' 'is present.'
- *69. Imagine that you and a friend are looking closely at a map, and that your friend is pointing to different places and each time asking if a particular individual is in the place indicated. You will now be asked questions patterned after the model below. Reply as indicated, paying close attention to what is to be stressed. Your response will be confirmed each time. Note: A consonant immediately following the word qui is ordinarily strongly pronounced!
 - S: È qui Augusta?
 - R: Sì, $\hat{\epsilon}$ qu<u>i</u> Augusta. (if an affirmative response is indicated)
 - (or)
 R: No, non $\stackrel{\circ}{\underline{\varepsilon}}$ qui Augusta. (if a negative response is indicated)

1)	sì	6)	sì
	No	7)	sì
3)	$N_{\mathcal{O}}$	8)	cN
4)	sì	9)	c
5)	No	10)	SÌ

*70. Now imagine that you have moved away from the map while your friend has remained near it. This time, although your friend's questions will contain the word qui, your answers will contain the word li. Note: A consonant immediately following the word li is ordinarily strongly pronounced!

S: È qui augusta?
R: Sì, È lì Augusta. (if an affirmative response is indicated)

(or)
R: No, non $\hat{\mathbf{E}}$ ld Augusta. (if a negative response is indicated)

1)	$N_{\mathfrak{I}}$	6)	No
2)	fa		c N
3)	fa	8)	Sì
	c	9)	sì
5)	sì	10)	c N

*71. With your friend still near the map, but yourself away from it, imagine your friend asking you for the name of a person who happens to be in a given area. Follow the model below, using the names indicated. Your response will be confirmed each time. Note: in this kind of situation you are expected to use c'è!

S: Chi c'è qui? 'Who is here?'
R: C'è (name) lì.**!(name) is there.'

- 1) Gina 6) Savina 2) Nini 7) l'haïtiana 3) Mεna 8) Bianca 4) Nena 9) Augusta 5) Magda 10) Guendalina
 - **The word order may also be: Li c'à (name).

*72. Now imagine that you have been given a list of names (List A). Your friend has another list of names (List B).

List B
(your friend's list)
0.3.4
Alina
Lia
Nina
Cola
Magda
Linda
Pia

Your friend will first ask a question involving c'è (as in frame No. 72 of Unit IX). If the name is on either list, answer: Sì, c'è; otherwise, answer in the negative, repeating the name at the end of your response.

Then you will be asked whether the name is either 'there' (meaning on your list) or 'here' (meaning on his list, List B). Answer according to the model, always repeating the name at the end of a negative response, but omitting it in an affirmative response.

Your responses will be confirmed each time.

TEST A (answers not recorded)

You will hear 20 utterances, each said twice, and each containing either vowel No. 2 or the semivowel /W/. For each utterance put a check in the appropriate column according to whether you hear the vowel or the semivowel.

	vowel	No. 2	semivowel /W/
1)			
2)			
3)			
4)			
5)			
6)			
7)			
8)			
9)			
10)			
11)			
12)			
13)			
14)			
15)			
16)			
17)			
18)			
19)			
20)			

TEST B (not recorded)

Using what has been presented to date, translate the following into Italian. NOTE: items within parentheses are to serve as aids to the situational meaning, and underlined words indicate greater emphasis. Some sentences involve the use of c'è, whereas other sentences involve è qui or è lì. You should be guided in your choice by the models given in frames No. 69, 70 and 71!

(pointing to a spot on a map)

- 1) Is it here? No, it's not there.
- 2) Is Augusta there? Yes, Augusta is there.
- 3) Bianca is in this spot, isn't she? No, Bianca's not there; she's here!
- 4) Who is here? The Haitian woman is here.
- 5) Isn't Luca in that place? No, he's not there!

* * * * *

(on the phone)

- 6) Is Luca there? No, he isn't.
- 7) Is Luca there? No, he's never here!

- 8) Is Gina around? Yes, she is.
- 9) Has Tina arrived? Yes, she has.
- 10) Is the Haitian woman <u>here</u>? Yes, the Haitian woman is <u>here</u>!

CLASSROOM ACTIVITY

- 1) Correct test answers.
- 2) Practice reading the first 15 answers of Test A. These may be obtained from the Instructor or the Instructor's Manual.
- 3) Instructor writes several names on the board. He then asks students location questions as below, which students are to answer using what has been presented to date. Students may also ask location questions of the Instructor or of other students. NOTE: X stands for a name.

QUESTIONS	ANSWERS
C'È X? C'È X, no? Non c'È X?	{ Sì,
Chi c' $\hat{\epsilon}$ $\left\{\begin{array}{l} 1\hat{i} \\ qui? \end{array}\right.$	C'È X lì. (or) Lì c'È X.
ε {lì qui X?	{ Sì,

4) Review the identification activity (classroom activity No. 3) of Unit VIII.

RECAPITULATION (Units I - X)

SOUND-TYPES

Sound-types	written symbols	as in:	<u>unit</u>
No. 1 (or) /A/ No. 2 (or) /U/	a u (ü*)	<u>Amanda</u> Luca	I
NO. 2 (OF) /0/	u (u*)	lacüale	II
No. 3 (or) /I/	i (i*)	T <u>i</u> na, splava	III
No. 70 (or) /E/	e **	εva	IV
No. 40 (or) /0/	ə **	<u>L</u> ola	VIII

*This symbol is used in these units to indicate that a <u>vowel</u> rather than a <u>semivowel</u> is preferred. It is found on a letter only in an unstressed position in a word.

**This special type has been adopted in these units as an aid to students.

semivowels

<u>/Y/</u>	i	B <u>i</u> anca, ma <u>i</u>	IX
/W/	u	q <u>u</u> i, A <u>u</u> gusta	Χ

SOME SPELLING FEATURES TO REMEMBER

sound

combinations	written symbols	as in:	<u>unit</u>
/KI/	chi	<u>chi</u>	IV
/KY/	chi	<u>chi</u> anti	IX
/KW/	qu	qui	X

Note too, that the word $\underline{c \, \dot{\epsilon}}$ is pronounced like the beginning part of the English word 'cello.'

The letters \underline{j} , \underline{w} and \underline{y} are not normally used in Italian writing, and occur only rarely, usually in words borrowed from other languages. For example, $\underline{j}_0 - \underline{j}_0$, \underline{w} att, \underline{y} acht.

SOME SOUND FEATURES TO REMEMBER

rounded vowels: No. 2 and No. 40 are pronounced with the mouth rounded throughout the production of the sound.

examples: Luca, Lola

open vowels: No. 70 and No. 40 are pronounced with the mouth relatively open throughout the production of the sound.

examples: Eva, Lola

dental consonants: /D/ and /T/ are usually dentals (i.e., the front part of the tongue touches the upper teeth).

examples: Amanda, Tina

unaspirated consonants: /P/, /K/ and /T/ are not aspirated (i.e., they are not accompanied by a puff of air). As a clue to remembering them, think of the English word 'pact.'

examples: Pia, Luca, Tina

strongly pronounced consonants: after certain words (like $\frac{\grave{\epsilon}}{k}$, $\frac{c^{\dagger}\grave{\epsilon}}{k}$, $\frac{c^{\dagger}}{k}$, $\frac{c^$

examples: È Luca.

C'È Bianca.

Chi c'È?

È qui Pia?

È lì Tina?

Sì, c'E.

No, non c'È.

RECAP. (I-X) 2

MEANING VERSUS TRANSLATION (unit IV)

The meaning of an utterance depends upon the situation or situations in which it is used; a translation is a way of rendering the meaning in a given language. Thus, one meaning for Chi &? is "a question asking for the identity of a person being referred to," but the following are some English translations of Chi &? - "Who is it?" "Who is she?" "Who is he?" "What's his name?"

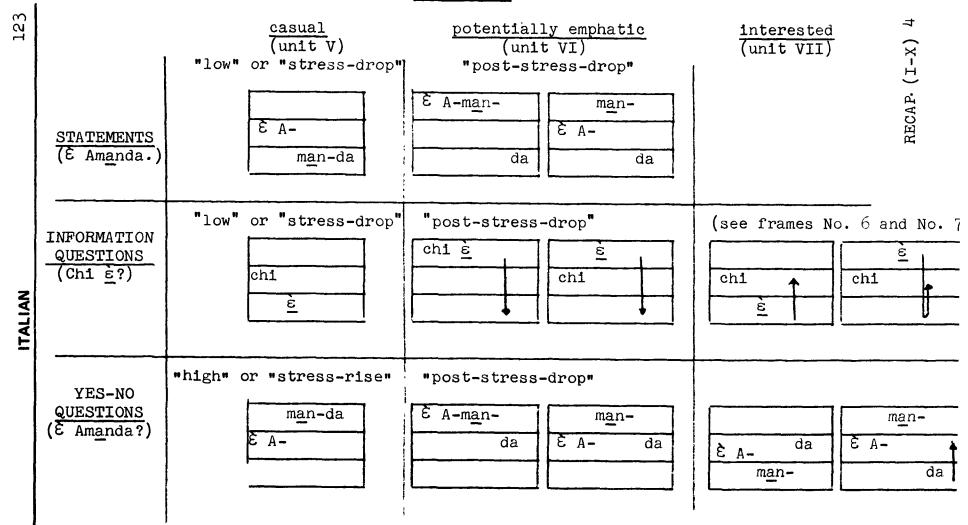
NO VERSUS NON (unit VIII)

No is a stressed word that occurs before a pause, but non is normally an unstressed word that does not occur before a pause.

MEANING OF ST AND NO (unit VIII)

Sì is a word indicating that the affirmative counterpart of a given question is true; no is a word indicating that the negative counterpart of a given question is true. In other words, sì means agreement with an affirmative statement; no means agreement with a negative statement.

INTONATION



(units IV, V, VI, VII, VIII)

AFFIRMATIVE STATEMENTS	VERIFICATION QUESTIONS	NEGATIVE STATEMENTS	YES-NO QUESTIONS	INFORMATION QUESTIONS
È Amanda.	È Amanda, no?	Non è Amanda.	(Non) È Amanda?	<u>Chi (ε)?</u>
'It's Amanda.'	'It's Amanda, isn't it?	'It's not Amanda.'	'Is(n't) it Amanda?'	<pre>!Who (is he/she/it)?!</pre>

RECAP. (I-X) 5

AFFIRMATIVE STATEMENTS	VERIFICATION QUESTIONS	NEGATIVE STATEMENTS	YES-NO QUESTIONS	INFORMAT:
<u>C'è</u> .	C'è, no?	Non c'è (mai).	(Non) c¹ὲ?	Chi c'è?
He/she/it is around /in/there/ here.!	'He/she/it is around, right?'	'He/she/it isn't (ever) around.'	<pre>Is(nit) he/ she/it around?!</pre>	'Who is a
			Non c'È mai?	Chi non o
			<pre>IsnIt he/ she/it ever around?I</pre>	Who isn (ever) a
COMMENT: A r	name (e.g. Bianca	i a) may either pre	cede any of the above	

TION QUESTIONS

around?!

c'ε (mai)?

nt around?1

RECAP. (I-X) 6

constructions or follow c'è (mai). However, it is safer for beginning students to place a name after c'è (mai), since in questions and affirmative statements this is its normal position.

> C'è Bianca. 'Bianca is around/in/there/here.' Thus:

> > Non c'è (mai) Bianca? 'Isn't Bianca (ever) around?'

COMMENT: Use this construction in response to an information question beginning with Chi.

UNIT XI

1. Listen to the following sound and repeat.

()x ()x ()x

*2. Because the vowel you just heard sounds somewhat like the first vowel sound heard in the English word 'forty,' what is the name we have given it?

()x()x

3. Remember that vowel No. 40 is an OPEN vowel. Keep your mouth relatively open and rounded throughout the production of the sound.

()x()x

4. Now listen to the following new sound.

()()()

5. The vowel you just heard differs from vowel No. 40 in several ways. One difference has to do with the relative openness of the mouth. The mouth is open more for vowel No. 40 than for this vowel.

()()()

6. As a matter of fact, the position of the mouth should be the same for this new vowel as it is for vowel No. 2. Listen to both these vowels.

(new vowel) (vowel No. 2) (new vowel) (vowel No. 2)

7. This new vowel you have been hearing should remind you a little of the vowel sound heard in the English word 'four,' though the Italian vowel is somewhat shorter. It is pronounced with the mouth relatively closed and rounded. We shall refer to this vowel from now on as vowel No. 4. It is always represented by the letter o. Listen carefully, but do not repeat.

(o) (o) (o)

* * * * *

8. Listen to the following English words.
Low owe Joe go dough

9. Notice that they all rhyme.
(low)X (owe)X (Joe)X (go)X (dough)X

- 11. In other words, what the Italian hears in these English utterances is vowel No. 4 followed by the semivowel /W/.

 Listen again and repeat.

 (lou)X (ou)X (giou)X (gou)X (dou)X
- 12. If from these utterances one were to drop the semivowel /W/, they would all end in vowel No. 4 and as Italian syllables, they would then be represented in Italian as: (lo)X (o)X (gio)X (go)X (do)X
- 13. The important thing to remember in pronouncing vowel No. 4 in Italian is that the mouth should be in a closed and rounded position to begin with, and that this pursed position should be maintained throughout the production of the sound. Even the slightest forward movement of the lips during the production of the sound can convey to the Italian that you are saying /OW/ instead of /O/.
- 14. Repeat the following utterances as presented. Notice that you will be alternating between /O/ and /OW/.

(lo)X (lou)X (o)X (ou)X (gio)X (giou)X (go)X (gou)X (do)X (dou)X

*15. Now you will be given some of the ten utterances of frame No. 14. Write what an Italian would write for each utterance.

- 16. For frame No. 15 you should have written: 10, gou, o, dou, gio.
- *17. Here are five more examples. Write what an Italian would write for each utterance.



- 18. For frame No. 17 you should have written: gio, do, ou, gou, lo.
- *19. Now try this test involving fifteen utterances. Write what an Italian would write for each utterance.



20. For frame No. 19 you should have written: go, giou, lo, gio, do, dou, gou, ou, o, go, lou, giou, lo, o, dou.

* * * * *

- (a) If out of the fifteen utterances, you got fewer than eleven correct, you should return to frame No. 11 and review from there until you do get more than ten correct. Then proceed with frame No. 21.
- (b) If out of the fifteen utterances, you got more than ten correct, proceed with No. 21.

- 21. Conventional Italian spelling does not differentiate between vowel No. 40 and vowel No. 4. Both are represented by the letter o. Thus, /VÓTO/ which is a word for 'void, vacuum, empty space' and /VÓTO/ which is the word for 'grade, mark, vote, vow' are both normally represented as voto.
- 22. As can be seen from the preceding example, the difference between vowel No. 40 and vowel No. 4 is important when it is related to a difference in the meanings of words.
- 23. It has been found, however, that such is the case with these two vowels only when they appear in the <u>stressed</u> position of a word. In unstressed positions it is not important to make a clear distinction between the two vowel sounds, and in unstressed positions either vowel No. 4 or a vowel somewhat intermediate in quality between vowel No. 40 and vowel No. 4 is for all practical purposes perfectly acceptable.
- 24. Even in the stressed position of a word, however, not all speakers (whether educated or not) conform to the dictionary pronunciation of words with vowel No. 40 or vowel No. 4.
- 25. Thus, although the dictionary pronunciation of the word for 'grade' or 'vote' is /VÓTO/, some speakers do say /VÓTO/ for 'grade' or 'vote.'
- 26. These units will continue to make a distinction between stressed /D/ and stressed /O/ according to the dictionary pronunciation. The former will generally be represented on and the latter o. In the few cases in which the Florentine and the Roman pronunciations differ, the symbol will be used to represent a Florentine /D/ but a Roman /O/ for the same word, and the symbol of will be used to represent a Florentine /D/ for the same word.
- 27. Thus, there is a poetic word for 'uncut' or 'unshaven' which would be written <u>intonso</u>, thereby indicating that one is likely to hear a stressed /2/ in the Florentine pronunciation, but a stressed /0/ in the Roman version.

- 28. The word for 'vogue' or 'fashion' would be written v_{0ga} to indicate that one is likely to hear a stressed $\sqrt{0}$ in the Florentine pronunciation, but a stressed $\sqrt{2}$ in the Roman version.
- 29. It is important to remember that what these units are indicating is simply a guide. If at any time the instructor's pronunciation varies from this guide, the student should be ready to accept such variation and try to imitate his instructor.

* * * * *

- 30. The following is the Florentine pronunciation of the Italian word for 'yoke.' Listen carefully and repeat.

 ()X ()X ()X
- 31. In this pronunciation the word for 'yoke' contains a stressed vowel No. 4 followed by an unstressed vowel No. 4. Make sure that you do not add the semivowel /W/ to either of these vowel No. 4.s.

 ()X ()X
- 32. Now look at the way the word is spelled. Observe how gi before o stands for the consonant sound in Gina and that the letter i serves to show that the syllable here is not /GO/go.

 (giôgo)X (giôgo)X
- 33. Now here is the word for 'sirloin.' Repeat. (lombo)X (lombo)X (lombo)X
- 34. Now we have the word for a male 'pigeon' or 'dove.' It is also the Italian version of 'Columbus.' Repeat. (colombo)X (colombo)X
- 35. If the final vowel of this word is changed to vowel No. 1, we have the word for a female 'pigeon' or 'dove.' It is also a girl's name. Repeat.

 (colomba)X (colomba)X (colomba)X
- 36. Here are four Italian given names containing vowel No. 4. The first two are feminine names and the last two are masculine names. Repeat.

 (Colomba)X (Tosca)X (Gosto)X (Noè)X

Cobcay (Gob ocy) (Nocy)

- Now here are four Italian given names containing vowel No. 40. Again the first two are feminine names and the last two are masculine names. Repeat.

 (Lola)X (Sonia)X (Cola)X Tonio)X
- 38. As you have probably noticed, many feminine given names in Italian end in vowel No. 1. Some exceptions are Clso, Saffo, and Nini (a variant of Nina).
- 39. Most masculine given names in Italian end in vowel No. 4.

 Some exceptions are <u>Cola</u>, which is short for <u>Nicola</u> (related to the English 'Nicholas'); <u>Luca</u> (related to the English 'Luke' or 'Lucas'); <u>Nos</u> (related to the English 'Noah');

 <u>Giovanni</u> (related to the English 'John').
- 40. Many Italian given names have both masculine and feminine forms. In such cases the masculine name often ends in vowel No. 4 and the feminine name most usually ends in vowel No. 1.
- *41. Thus, what would the masculine counterpart of Tina be?
- *42. What would the masculine counterpart of Augusta be?
 - 43. Some names, however, have <u>only</u> a masculine form or <u>only</u> a feminine form. There is no feminine counterpart of the masculine <u>Nicola</u>, for example; similarly, there is no masculine <u>counterpart</u> of the feminine <u>Bianca</u>.
- *44. Translate the following model into English.
 - S: C'è Aldo?
 - R: $N_{\underline{o}}$, Aldo non $c^{\dagger}\underline{\grave{\epsilon}}$; $c^{\dagger}\grave{\epsilon}$ Alda.
- *45. You will now hear a series of questions based on the preceding model. Give a complete response patterned after the model. Make sure that the second name you mention always ends in vowel No. 1. Your response will be confirmed each time.
- *46. From the preceding exercise you may have noticed that all the masculine names ended in vowel No. 4 except for one name. What was that name?

*47. Now you will be given a series of questions involving feminine names. Give a complete response patterned after the model of frame No. 44, but this time be very careful to make the second name that you mention end in vowel No. 4. Remember ---- do not add any semivowel /W/ after vowel No. 4! Your response will be confirmed each time.

TEST A (answers not recorded)

You will hear 25 utterances, each said twice. Each utterance will contain a stressed, rounded vowel (i.e., vowel No. 2, vowel No. 4 or vowel No. 40). For each utterance write the letter that appropriately represents the stressed vowel, as indicated below.

vowel	letter
No. 2	u
No. 4	0
No. 40	э

1)

2)

3)

4)

5) 6)

7) 8)

9)

10) 11)

12)

13)

14)

15) 16)

17)

18)

19) 20)

21)

22)

23) 24)

25)

TEST B (answers not recorded)

You will hear 25 names, each said twice. Each name is spelled with the letter o on the end. Some of the names will be pronounced correctly with a final vowel No. 4, but others will be mispronounced because a semivowel /W/ will follow vowel No. 4. For each utterance put a check in the appropriate column according to whether the name is pronounced correctly or mispronounced.

		pronounced corre		mispronounced
1)	Adolfo			
2)	Alano			
3)	Aldo			
4)	Alijo			
5)	AII JIISO			
6)	Antonio			
7)	Augus CO			
8)	Dentalitio			
9)	DINO			
10)	Dona Co			
11)	Elio			
12)	Faus to			
13)	Gino			
14)	Guido			
15)	Lεo			
16)	Livio			
17)	Nando			
18)	Nino			
19)	Quinto			
20)	Silvio			
21)	Tano			
22)	Tino			
23)	Ugo			
		* * * * *		
24)	Cleo		· · · · · · · · · · · · · · · · · · ·	
25)	Saffo			

TEST C (not recorded)

Translate the following thoughts into Italian as best you can by using only what has been presented to date.

- 1) Has Colomba arrived yet? (N.B. Do not use qui or 111)
- 2) What's the name of the person you just mentioned?
- 3) Aldo is the one you mean, right?
- 4) You can find Silvio over there.
- 5) You'll never find Gino around here!
- 6) May I speak to Antonio? (said on the phone)
- 7) Antonio is gone.
- 8) Hasn't Nino come in yet? (N.B. Do not use qui or 11!)
- 9) Who is here?
- 10) He's always away.

CLASSROOM ACTIVITY

- 1) Correct test answers.
- 2) Practice reading the names in Test B. Pay special attention to the final vowel. There should be no semivowel /W/ at the end of these names.
- 3) 'Stressed Vowel' Game: Instructor writes the following letters on the board:

a u i o o e

A student is then called upon to go to the board. The Instructor reads several names from the following lists and the student writes each in the appropriate column according to the <u>stressed</u> vowel in the name. The stressed vowel should correspond to the vowel letter heading the column.

When the student has finished writing several names, any wrong spelling and any improper word placement are corrected, and the student then reads the corrected names. He should also be able to identify which names are masculine and which are feminine.

Points may be awarded as follows:

Each student should have a chance to play this game, with each student being given the same number of names.

The winner is the student with the largest number of points at the end of the game.

FEMININE

a	u	i	0	ე	ε
Asata* Alda Amanda Bianca Donata Fabia Fausta* Flavia Giovanna Magda Nanda Saffo	u Augusta	Alina Amina Bista Dina Fina Gina Guendal Lia Lidia Lina Linda Livia Mina Nina Nina Pina Sabina Sabina Savina Silvia Spina	Colomba Tosca	Antonia Lola Sonia	Clso Eva Lsa
		Tina			

MASCULINE

a	u	i	0	ე	ε
Alano Aldo Alfio Donato Fabio Fausto* Flavio Giovanni Nando Tano	Augusto Luca Ugo	Beniamino Dino Gino Guido Lino Livio Nino Pino Quinto Silvio Tino	Gosto	Adolfo Alfonso Antonio Cola Nicola Tonio	Elio Lso Nos**

- *A dot (to be explained later) should be placed under the first vowel letter of this name to indicate the stressed vowel.
- ** The accent mark (to be explained later) is as much a part of the written word as the individual letters. Therefore, to omit it from this name is an error.

UNIT XII

l.	Listen	to	the	following sound and r	epeat.
		() X	()x()x	

- *2. Because the vowel you just heard sounds somewhat like the first vowel sound heard in the English word 'seventy,' what is the name we have given it?

 ()X ()X
 - 3. Remember that vowel No. 70 is an OPEN vowel. Keep your mouth relatively open throughout the production of the sound.

() x () x

- 4. Now listen to the following <u>new</u> sound.
- 5. The vowel you just heard differs from vowel No. 70 in several ways. One difference has to do with the relative oppenness of the mouth. The mouth is open more for vowel No. 70 than for this vowel.

 () () ()
- 6. As a matter of fact, the position of the mouth should be the same for this new vowel as it is for vowel No. 3.

 Listen to both of these vowels.

 (new vowel) (vowel No. 3) (new vowel) (vowel No. 3)
- 7. This new vowel you have been hearing should remind you a little of the vowel sound heard in the English word 'eight,' though the Italian vowel is somewhat shorter. It is pronounced with the mouth relatively closed and pulled back tightly. We shall refer to this vowel from now on as vowel No. 8. It is always represented by the letter e. Listen carefully, but do not repeat.

 (e) (e) (e)

* * * * *

- 8. Listen to the following English words. lei weigh bey

XII-1

- 11. In other words, what the Italian hears in these English utterances is vowel No. 8 followed by the semivowel /Y/. Listen again and repeat.

 (lei)X (uei)X (bei)X
- 12. If from these utterances one were to drop the semivowel /Y/, they would all end in vowel No. 8 and as Italian syllables, they would then be represented in Italian as: (le)X (ue)X (be)X
- 13. The important thing to remember in pronouncing vowel No. 8 in Italian is that the mouth should be in a <u>closed</u> and <u>retracted</u> position to begin with, and that this 'grinning' position should be maintained <u>throughout the production</u> of the sound. Even the slightest relaxing of the lips during the production of the sound can convey to the Italian that you are saying /EY/ instead of /E/.
- 14. Repeat the following utterances as presented. Notice that you will be alternating between /E/ and /EY/.

(le)X (lei)X (ue)X (uei)X (be)X (bei)X

*15. Now you will be given some of the six utterances of frame
No. 14. Write what an Italian would write for each utterance.


() () ()

16. For frame No. 15 you should have written: <u>be</u>, <u>ue</u>, <u>lei</u>, ue, bei.

*17. Here are five more examples. Write what an Italian would write for each utterance.



- 18. For frame No. 17 you should have written: <u>le</u>, <u>uei</u>, <u>uei</u>, <u>be</u>, <u>le</u>.
- *19. Now try this test involving fifteen utterances. Write what an Italian would write for each utterance.



20. For frame No. 19 you should have written: <u>lei</u>, <u>uei</u>, <u>bei</u>, <u>be</u>, <u>ue</u>, <u>le</u>, <u>ue</u>, <u>bei</u>, <u>ue</u>, <u>bei</u>, <u>uei</u>, <u>lei</u>.

* * * * *

- (a) If out of the fifteen utterances, you got fewer than eleven correct, you should return to frame No. 11 and review from there until you do get more than ten correct. Then proceed with frame No. 21.
- (b) If out of the fifteen utterances, you got more than ten correct, proceed with frame No. 21.

- 21. Conventional Italian spelling does not differentiate between vowel No. 70 and vowel No. 8. Both are represented by the letter e. Thus, /PÉSKA/ which is the word for 'peach' and /PÉSCA/ which is the word for 'fishing' or 'load of fish' are both normally represented as pesca.
- 22. As can be seen from the preceding example, the difference between vowel No. 70 and vowel No. 8 is important when it is related to a difference in the meanings of words.
- 23. It has been found, however, that such is the case with these two vowels only when they appear in the <u>stressed</u> position of a word. In unstressed positions it is not important to make a clear distinction between the two vowel sounds, and in the unstressed positions either vowel No. 8 or a vowel somewhat intermediate in quality between vowel No. 70 and vowel No. 8 is for all practical purposes, perfectly acceptable.
- 24. Even in the stressed position of a word, however, not all speakers (whether educated or not) conform to the dictionary pronunciation of words with vowel No. 70 or vowel No. 8.
- 25. Thus, although the dictionary pronunciation of the word for 'fishing' is /PÉSKA/, some speakers do say /PÉSKA/ for 'fishing.'
- 26. These units will continue to make a distinction between stressed /E/ and stressed /E/ according to the dictionary pronunciation. The former will generally be represented $\underline{\varepsilon}$ and the latter \underline{e} . In the few cases in which the Florentine and the Roman pronunciations differ, the symbol \underline{e} will be used to represent a Florentine /E/ but a Roman /E/ for the same word, and the symbol $\underline{\hat{e}}$ will be used to represent a Florentine /E/ but a Roman /E/ for the same word.
- 27. Thus, the word for 'temple' would be written $\underline{\mathsf{tempio}}$ to indicate that one is likely to hear a stressed $/\mathsf{E}/$ in the Florentine pronunciation, but a stressed $/\mathsf{E}/$ in the Roman version.
- 28. The word for Elba would be written $\frac{2}{2}$ to indicate that one is likely to hear a stressed $\frac{2}{2}$ in the Florentine pronunciation, but a stressed $\frac{2}{2}$ in the Roman version.

29. It is important to remember that what these units are indicating is simply a guide. If at any time the instructor's pronunciation varies from this guide, the student should be ready to accept such variation and try to imitate his instructor.

* * * * *

- 30. The following is an Italian word for 'baby.' It is a French borrowing. Listen carefully and repeat.

 ()X ()X ()X
- 31. This word is pronounced here with an unstressed vowel No. 8 followed by a stressed vowel No. 8. Make sure that you do not add the semivowel /Y/ to either of these vowel No. 8:s.

 ()X()X

32. Now look at the way the word is spelled. The accent marks are simply marks retained from the French spelling.

(bébé)X (bébé)X

- 33. Now here is the word for 'chick-pea.' Repeat. (cece)X (cece)X
- 34. Don't be surprised by the spelling <u>ce</u>. After all, the English word 'cello' is spelled with <u>ce</u>. Here is the word for 'cement.' Repeat.

 (cemento)X (cemento)X (cemento)X
- 35. Here is another word that looks like its English counterpart. It is the word for 'element.' Repeat. (elemento)X (elemento)X (elemento)X
- 36. Here are four Italian given names containing vowel No. 8. The first two are feminine names and the last two are masculine names. Repeat.

 (Fede)X (Lena)X (Bela)X (Cecè)X
- Now here are four Italian given names containing vowel No. 70. Again the first two are feminine names and the last two are masculine names. Repeat.

 (Lea)X (Mena)X (Leo)X (Elio)X

- *38. In Unit XI we saw that feminine given names in Italian tend to end in a certain vowel. What is this vowel?
- *39. Also in Unit XI we saw that masculine given names in Italian tend to end in a certain vowel. What is this vowel?
 - 40. Many Italian given names, however, end in vowel No. 8. Such names may be masculine or feminine names, and there is no way to tell which is which from the spelling.
 - 41. Here is a list, read twice, of feminine names ending in vowel No. 8. Look at the spelling for each and repeat after the model. Make sure that you do not add any semivowel /Y/ after vowel No. 8.

(Adɛle)X	(Adɛle)X
(Cice)X	(Cice)X
(Cloe)X	(Cloe)X
(Dafne)X	(Dafne)X
(Ebe)X	(Ebe)X
(Edvige)X	(Edvige)X
(Egle)X	(Egle)X
(Selsne)X	(Selɛne)X

42. Now here is a list, read twice, of masculine names ending in vowel No. 8. As before, look at the spelling for each, and repeat after the model. Do not add any semivowel /Y/ after vowel No. 8.

```
(Adone)X
(Adone)X
(Dante)X
                       (Dante)X
                       (Felice)X
(Felice)X
                       (Leone)X
(Leone)X
(Napoleone)X
                       (Napoleone)X
(Pasquale)X
                       (Pasquale)X
(Samuɛle)X
                       (Samuɛle)X
(Valɛnte)X
                       (Valente)X
```

*43. Observe the following model.

S: C'è Adele?

R: No, Adele non c'è; c'è Adone.

You will now hear a series of questions based on the preceding model and using the feminine names from frame No. 41. Give a complete response patterned after the model and using the masculine names (in order) from frame No. 42. Remember --- do not add any semivowel /Y/ after vowel No. 8! Your response will be confirmed each time.

*44. Observe the following model.

S: C'è Adone?

R: No, Adone non c'è; c'è Adele.

You will now be given a series of questions involving the masculine names from frame No. 42. Give a complete response patterned after the above model, and using the feminine names (in order) from frame No. 41. Remember again --- do not add any semivowel /Y/ after vowel No. 8! Your response will be confirmed each time.

(answers not recorded) TEST A

You will hear 25 utterances, each said twice. Each utterance will contain one of three stressed, unrounded vowels (i.e., vowel No. 3, vowel No. 8 or vowel No. 70). For each utterance write the letter that appropriately represents the stressed vowel, as indicated below.

VOW	<u>el</u>	<u>letter</u>
No.	3	i
No.	8	е
No.	70	ε

1)

2)

3) 4)

5) 6)

7) 8)

9)

10) 11)

12)

13)

14)

15) 16)

17)

18)

19)

20)

21) 22)

23)

24)

25)

TEST B (answers not recorded)

You will hear 20 names, each said twice. Each name is spelled with the letter <u>e</u> on the end. Some of the names will be pronounced correctly with a final vowel No. 8, but others will be mispronounced because a semivowel /Y/ will follow vowel No. 8. For each utterance put a check in the appropriate column according to whether the name is pronounced correctly or mispronounced.

		pronounced cor.	rectry	mispronounced
1)	Adone			
2)	Dante			
3)	Felice			
4)	Leone			
5)	Napoleone			
6)	Pasquale			
7)	Samuɛle			
8)	Solone			
9)	Ulisse			
	Valente			
11)	Vitale			
		* * * *		
12)	Adɛle			
13)	Cice		· · · · · · · · · · · · · · · · · · ·	
14)				
15)	Dafne			
16)	€be			
17)				
18)	Egle			
19)	Fede			
20)	Selsne			

CLASSROOM ACTIVITY

1) Correct test answers.

Vitale

- 2) Practice reading the names in Test B. Pay special attention to the final vowel. There should be no semivowel /Y/ at the end of these names.
- 3) Stressed Vowel Game: Instructor writes the following letters on the board:

Proceed as in Classroom Activity No. 3 of Unit XI, this time including the following names.

0

е

3 C

Valente

FEMININE Elsa Cice Fede Cloe Adɛle Dafne €be Edvige Lena Egle Selene MASCULINE Cecè Adone Bela Dante Felice Ulisse Leone Samuele Pasquale

Napoleone

Solone

UNIT XIII

PRELIMINARY NOTE

From this unit on, frame comments, explanations and questions will <u>not</u> normally be recorded. These should be read carefully <u>before</u> you turn on the recorder and listen to (a) examples, usually indicated by () and/or (b) frame responses.

UNIT XIII

- *2. These three words have one letter in common. What is it?
- *3. Does the letter s in these three words represent the same type of sound? Listen again.

 (sun)X (basis)X (this)X
- 4. The type of sound we have been talking about is often referred to as the 's' sound.
- 5. Italian has a sound-type very similar to this, which we will represent here as /S/.

* * * * *

- 6. If we listen carefully to the types of sounds represented by the letter <u>s</u> in other English words, we notice that it is not always this same type of sound.
- 7. Consider the English words: (easy) (is) (his)
- *8. Does the letter <u>s</u> in these three words represent the same sound-type represented by the <u>s</u> in 'sun,' 'basis,' or 'this'? Listen again.
 - (easy)X (is)X (his)X
 - 9. Italian has a sound-type very similar to that heard in 'easy,' 'is,' and 'his.' We will represent this sound-type as /\$/.

* * * *

- 10. Now consider these three English words: (sure) (sugar) (mission)
- *11. Does the letter <u>s</u> in these three words represent the socalled 's' sound of 'sun,' 'basis,' or 'this'? Listen again. (sure)X (sugar)X (mission)X

Italian has a sound-type very similar to that heard in 12. 'sure,' 'sugar,' and 'mission.' We will represent this sound-type as /5/.

- 13. Now consider these three English words: (Asia) (pleasure) (vision)
- ***14.** Does the letter s in these three words represent the so-called 's' sound of 'sun,' 'basis,' or 'this'? Listen again.

(Asia)X (pleasure)X (vision)X

In Tuscan, a sound-type similar to that heard in 'Asia,' 15. 'pleasure' and 'vision' does exist, but because it is regionally limited (mainly to Tuscany), beginning students should avoid using it in Italian.

16. Besides these four different sound-types represented by the letter s in English, it might be useful to remember that in some English words the letter s represents no sound. Consider, for example, 'island, 'corps, 'debris,'

- The letter s in Italian is most usually used to represent 17. either /S/ or /\$/. Depending on what follows the letter s in a given word, three cases may be established.
- *****18. The first case would be the one in which nothing follows the letter s, that is, it occurs in final position in a word. Listen to the following examples and tell which occurs, /S/ or /\$/. (autobus) (gas)

(bis)

- 19. The second case is the one in which a consonant letter follows the letter s in a given word. Depending on the consonant letter that follows, the letter s may represent either /S/ or /\$/. An easy way to remember the rule involved here is to use the phrase 'safe pact' as a reminder. The five consonants represented in this phrase can be used to remind you that the letter s in Italian always represents /S/ before the letters 's,' 'f,' 'p,' letters representing /K/, and 't.' Before all other consonant letters, s represents /\$/.
- *20. Here are five Italian words. Applying the SAFE PACT rule of frame No. 19, put a cut (1) above each s that represents /\$/.

sbuca scala schifo sdenta sfida

- 21. For frame No. 20 you should have marked only the first and fourth words. Thus, <u>\$buca</u>, <u>\$denta</u>.
- *22. Here are five more Italian words. Again put a cut (') above each s that represents /\$/.

 sgslo disgusto Oslo smania snido
 - 23. For frame No. 22 you should have marked every <u>s</u> except the second one in the second word.
- *24. Now apply this same rule to the following 25 words.

spia	svaga	spl ɛ nde	slega	sbianca
squalo	sfilata	sgonfio	dismonto	disnudo
smela	svina	esclama	slavo	sgomento
basso	Lisbona	sconto	sdogana	maschio
stadio	snoda	fisso	spiega	disgela

25. For frame No. 24 you should have marked only the following words: śmela, śvaga, śvina, Lisbona, śgonfio, ślega, dismonto, ślega, ślega, sbeap">sbeap">sbeap">sbeap">sbeap">sbeap"sbeap"<a href="m

* * * * *

(a) If out of the 25 words, you got fewer than 20 correct, you should return to frame No. 19 and review from there until you do get 20 or more correct. Then proceed with frame No. 26.

(b) If out of the 25 words, you got 20 or more correct, proceed with frame No. 26.

- 26. The third case involving the letter \underline{s} is the one in which a <u>vowel letter</u> $(\underline{a}, \underline{e}, \underline{i}, \underline{o}, \underline{u})$ follows it in a given word.
- 27. In this case, at the beginning of a word, only /S/ occurs. For example, sì, Sabina, Sonia.
- 28. For $-\underline{ss}$ within a word, a strongly pronounced /S/ occurs. Thus, Ulisse.
- 29. After a consonant, /S/ occurs. Thus, Alfónso, Elsa. NOTE: A regional pronunciation (primarily Central and Southern Italian) has what sounds like /TS/ after some consonants (for example, /ALFÓNTSO/, /ÉLTSA/), but students are advised to use only /S/ in this case.
- 30. For -s- between vowel letters within a word, several possibilities exist. In the general North, /\$/ occurs. In the Tuscan region, one hears some words with /\$/ and others with /\$/. In the rest of Italy, one generally hears /\$/. Thus, for example, the following situation exists with regard to the words for 'nose' and 'vase.'

	naso InoseI	<u>vaso</u> 'vase'
Northern:	/NASO/	VÁ\$O/
Tuscan:	/NÁSO/	/VÁ S O/
other:	/náso/	/VÁSO/

- 31. Better Italian dictionaries indicate the general Tuscan pronunciation with regard to -s- between vowel letters within a word.
- 32. Because the Tuscan pronunciation with regard to this matter is the most unpredictable of all, and because this course does not attempt to teach a pronunciation that is limited to Tuscan, these units will in no way mark the letter -s-between vowel letters.

- 33. Students may, therefore, choose to pronounce <u>either</u> /\$/ or /S/ in this case, but they should not strive to imitate more than one model of pronunciation.
- J4. If one does not attempt to learn the dictionary (Tuscan) pronunciation with regard to the -s- between vowel letters within a word, perhaps the easiest rule to follow is to imitate the general Northern pronunciation, namely, /\$/. The 'other' Italian pronunciation with /S/ can be dangerous, since a slightly strong pronunciation, which we will indicate here as /Ś/, can sometimes mean another word, one that would be spelled with -ss-. For example, the word for 'house' or 'home' spelled casa is in Roman pronunciation /KÁSA/, but if one says /KÁŚA/ one has pronounced the Italian word for 'case' or 'box,' spelled casa. This confusion can be avoided if one pronounces the word for 'house' as /KÁŚA/, in accordance with the Northern pronunciation.

* * * * *

35. In order for the student to have simple guidelines involving the letter s in Italian, all he needs to know is that he must use /\$/ only before consonants other than the SAFE PACT consonants of frame No. 19. In other cases he may always use /S/, except that he can better avoid the 'house' - 'case' type of mistake by using /\$/ for the single -s-between vowel letters within a word.

- 36. Here is a word that signals a question asking for the identity of something. Hence it corresponds roughly to the English question word 'what.' Listen and repeat, making sure that you do not add the semivowel /Y/ on the end!

 (che?)X (che?)X
- 37. You will have noticed that the /K/ is represented here by ch. This should not seem so strange, since English too has words in which a corresponding type of sound is represented by ch. Consider, for example, the word 'chemistry.'
- 38. The question word <u>che</u> is like the question word <u>chi</u>, in that it may occur in the same position in sentences as the word <u>chi</u>.

- *39. How do you say, 'Who is there?' using the word 1?
- *40. Therefore, how would you say, 'What's over there?' using the word 11?
- *41. The word che is like \(\hat{\varepsilon}\) and c'\(\hat{\varepsilon}\) in that any consonant immediately following it is strongly pronounced. Listen carefully and repeat.

 (Che c'\(\hat{\varepsilon}\) 1\(\hat{1}\)?)X
 - 42. Here is a word meaning 'thing.' (cosa)X (cosa)X
 - 43. In Italian, whenever the question word <u>che</u> appears, as in the sentence, <u>Che c'è lì</u>?, it may be replaced by the phrase <u>che cosa</u>, the second word here beginning with a strongly-pronounced /K/.
- *44. Therefore, how would you say, 'What's over there?' using the phrase che cosa?
 - 45. A third way of expressing the same idea as <u>che</u>? or <u>che cosa</u>? is by using only <u>cosa</u>?
- *46. Therefore, what is a third way of saying, 'What's over there?'
 - 47. Although Italian has these three different ways of expressing 'what?' Italians sometimes prefer one of these in a given sentence. Of the three expressions, perhaps the one that is almost always acceptable is che cosa. Therefore, unless specifically told to do otherwise, use che cosa? rather than che? or cosa?

- *48. The expression che cosa? or cosa? normally loses its final vowel before the word \(\varepsilon\). Therefore, how would you say, 'What is it?' in Italian?
 - 49. Here is the word for 'this.' Repeat, making sure that you do not add the semivowel /W/ on the end! (questo)X (questo)X

50.	Here is the sentence often used when asking for the identity
	of something. Its usual English equivalent is 'What's this?'
	Repeat, making sure that both the second and the last words
	begin with a strongly - pronounced /K/!
	(Che cos'à questo?)X (Che cos'à questo?)X
	(Che costè questo?)X

51. Here is a normal response to the above question, that may be used in various situations, such as when pointing to a picture of a small basket or a waste-basket. Listen carefully and repeat.

()x ()x ()x

52. If one is pointing to a picture of a wolf, the normal response is:

()X ()X

53. Notice that each of these responses begins with /EWN/. Repeat each one.

(a)X (b)X (a)X (b)X

54. Here is the way these sentences look. Notice that although three words are involved in each sentence, the first two words are pronounced in one syllable.

(È un cestino.)X (È un lupo.)X (È un cestino.)X (È un lupo.)X

55. In Italian, when a word ending in a vowel letter (for example, $\dot{\epsilon}$) is followed in the same breath group by a word beginning with a vowel letter (for example, un), it is normal for the two vowel letters to represent one syllable, unless special stress is involved.

(È un cestino.)X (È un lupo.)X (È un cestino.)X (È un lupo.)X

56. Here are eight other possible answers to Che cosiè questo? that might be used in a word-guessing game. Listen and repeat each one.

(È un cece.)X 'It's a chick-pea.'
(È un cemento.)X 'It's a (type of) cement.'
(È un dente.)X 'It's a tooth.'
(È un giôgo.)X 'It's a yoke.'
(È un naso.)X 'It's a nose.'
(È un sasso.)X 'It's a stone.'
(È un sofà.)X 'It's a sofa.'
(È un topo.)X 'It's a rat.'

XIII-7

- *57. Now you will be asked the question Che cos's questo?

 Answer each time by using the following sentences in the order given. Your response will be confirmed each time.
 - (1) È un cece.
 - (2) È un cemento.
 - (3) È un cestino.
 - (4) È un dente.
 - (5) È un giôgo.
 - (6) È un lupo.
 - (7) È un naso.
 - (8) È un sasso.
 - (9) È un sofà.
 - (10) È un topo.
- *58. You will now be asked the same question. Answer as in frame No. 57. Do so, however, by translating the following sentences. Your response will be confirmed each time.
 - (1) 'It's a chick-pea.'
 - (2) 'It's a (type of) cement.'
 - (3) 'It's a waste-basket.'
 - (4) IIt's a tooth.
 - (5) 'It's a yoke.'
 - (6) 'It's a wolf.'
 - (7) 'It's a nose.'
 - (8) 'It's a stone.'
 - (9) 'It's a sofa.'
 - (10) 'It's a rat.'

* * * * *

If you did not feel comfortable with this last frame, repeat frames No. 57 and No. 58 until you know the ten utterances well. When you feel you have mastered the utterances, continue with frame No. 59.

- *59. Here is the same question. Answer again by translating the following sentences. Your response will be confirmed each time.
 - (1) 'It's a (type of) cement.'
 - (2) 'It's a chick-pea.'
 - (3) IIt's a nose.
 - (4) 'It's a rat.'
 - (5) 'It's a sofa.'

- (6) 'It's a stone.' (7)'It's a tooth.' 'It's a waste-basket.' (8) 'It's a wolf.' (9) (10)'It's a yoke.'
- *60. Observe the following model.

S: Che cos'è questo? (pointing to a rat)

È un topo. R:

S: È un topo? 'Is it a rat?'

Sì, è un topo.

You will now be asked questions as in the model above. Give a complete response patterned after the model. Your response will be confirmed each time.

- (1)(pointing to a stone) (2) (pointing to a yoke) (3) (pointing to a (type of) cement) (pointing to a wolf) (4) (5) (pointing to a nose) (6) (pointing to a chick-pea) (pointing to a waste-basket) (7) (pointing to a rat) (8) (9) (pointing to a sofa) (10)(pointing to a tooth)
- *61. Observe the following model.

S: È un topo questo? 'Is this a rat?' (pointing to a rat) Sì, è un topo. (or) È un topo questo? (pointing to a wolf)

No, ε un lupo. R:

You will be asked questions as in the model above. Give a complete affirmative or negative response as in the model, according to the cue given. Your response will be confirmed each time.

- (pointing to a (type of) cement) (1)
- (2) (pointing to a nose)(3) (pointing to a waste-basket)
- (4) (pointing to a wolf)
- (pointing to a stone)

- (6) (pointing to a yoke)
- (7) (pointing to a tooth)
- (8) (pointing to a chick-pea)
- (9) (pointing to a rat)
- (10)(pointing to a sofa)
- *****62. Observe the following model.

S (student): (pointing to a rat) Che cosiè questo? È un topo?

R: Sì, è un topo.

This time you are to initiate the conversation by asking questions according to the cue given. Answers will always be given in the affirmative.

- (pointing to a waste-basket) (1)
- (2) (pointing to a stone)
- **(**3) (pointing to a tooth)
- (4) (pointing to a rat)
- (pointing to a (type of) cement)
- (5) (6) (pointing to a nose)
- (pointing to a sofa) (7)
- (8) (pointing to a yoke)
- (9) (pointing to a chick-pea)
- (10)(pointing to a wolf)
- *63. Observe the following model. Che

c'ε lì? Che cosa What is there over S: Cosa there?

(pointing to a rat)

R: Qui c'è un topo. 'There's a rat here.'

You will be asked questions as in the model above. Give a complete response as in the model, according to the cue Your answer will be confirmed each time. given.

- (1)(pointing to a chick-pea)
- (2) (pointing to a (type of) cement)
- (3) (pointing to a waste-basket)
- (4) (pointing to a tooth)
- **(**5) (pointing to a stone)
- (6)(pointing to a nose)
- (7) (pointing to a wolf)
- (8) (pointing to a yoke)
- (9) (pointing to a sofa)
- (10)(pointing to a rat)

XIII-10

TEST A (answers not recorded)

You will hear 20 words, each said twice. For each word put a check in the appropriate column, according to whether you hear /S/ or /S/ in the word.

	<u>/s/</u>	<u>/\$/</u>		
1)				
2)				
3)				
4)	 			
5)		······································		
6)	 			
7) 8)	 	~		
	 			
9)	 			
10)	 			
11)	 			
12)	 			
13)	 			
14)	 			
15)	 			
16)	 	 	· · · · · · · · · · · · · · · · · · ·	
17)	 			
18)		 		
19)		 		
20)				

(answers not recorded) TEST B

You will hear 10 utterances, each said once. Translate each one into English.

- 1)

- 2) 3) 4) 5) 7) 8)

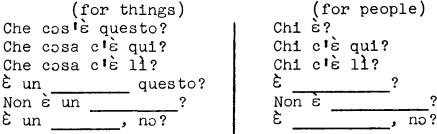
- 9) 10)

CLASSROOM ACTIVITY

- 1) Correct test answers.
- 2) Practice reading the following words aloud:

Sabina	naso	casa
gas	disgɛla	cassa
spia	scala	cosa
sbuca	Lisbona	schifo
Alfoonso	squalo	posa
svina	vaso	disnudo
fisso	sbianca	Pisa
spiɛga	sgɛlo	sdenta
bis	smania	ossc
Ulisse	sfida	0 8 G

3) Using visual aids both for the ten items of frame No. 63 and for people's names (see Classroom Activity No. 3 of Unit VIII), the Instructor asks such questions as:



4) Using the same visual aids as in (3), students ask each other the above questions.

UNIT XIV

- *1. How do you say, 'What's this?' in Italian?
- *2. How do you say, 'It's a waste-basket' in Italian?
- *3. How do you say, 'It's a sofa' in Italian?
- 4. The Italian word sofà is like the English word 'sofa' both in sound and in meaning. This is not simply a coincidence, but happens to be so because both words have the same origin --- in this case, both words come from an Arabic word. Any two words that have the same origin are called COGNATES.
- 5. Italian has a large number of cognates of English words. For this reason a lot of Italian words are easily recognized by speakers of English.
- *6. Here are three such words. What are the English cognates?

 (a)X (a)X

 (b)X (b)X

 (c)X (c)X
 - 7. Now look at the spelling of these three words. Repeat.

 (animale)X (animale)X

 (elefante)X (elefante)X

 (italiano)X (italiano)X
 - 8. Notice the letter <u>f</u> in the Italian word for elephant. This is normal. Italian never uses <u>ph</u> to represent this sound-type, that is /F/.
 - 9. Notice, too, that the word for 'Italian' is not capitalized. This, too, is normal. In Italian, nationality and regional terms are normally not capitalized except in plural phrases such as the equivalents of 'the Italians,' 'the English,' 'the Romans,' 'the Tuscans.'
- 10. Another important fact about the word <u>italiano</u> is that whereas it may refer to a boy or a man, it is <u>not</u> to be used as the equivalent of 'Italian girl' or 'Italian woman.'

*11. Here is another cognate of an English word. This one is not so easily recognizable. What do you think the English cognate is?

(ospedale)X (ospedale)X

12. Now here are three Italian words that have no commonly used English cognate:

the word for 'bone' - (psso)X (psso)X
the word for 'man' - (psso)X (psso)X
the word for 'egg' - (psso)X (psso)X
the word for 'egg' - (psso)X (psso)X

13. Here is the sentence for 'It's an animal.' Listen carefully. Do not repeat.

(È un animale.) (È un animale.)

- 14. Notice that there is no pause anywhere in the sentence.

 Repeat, being especially careful not to pause after un.

 (È un animale.)X (È un animale.)X
- *15. Now think of a word-guessing game. You will be asked the question Che cosis questo? Answer each time by using the following sentences in the order given. Your response will be confirmed each time. Remember --- do not pause after un!
 - (1) E un animale.
 - (2) È un elefante.
 - (3) È un italiano.
 - (4) È un ospedale.
 - (5) È un osso.
 - (6) È un uomo.
 - (7) È un uovo.
- *16. Now you will be asked the same question. Answer as in frame No. 15. Do so, however, by translating the following sentences. Your response will be confirmed each time.
 - (1) 'It's an animal.'
 - (2) 'It's an elephant.'
 - (3) 'It's an Italian (male).'
 - (4) It's a hospital.
 - (5) 'It's a bone.'
 - (6) It's a man.
 - (7) 'It's an egg.'

* * *

If you did not feel comfortable with the last frame, repeat frames No. 15 and No. 16 until you know the seven utterances well. When you feel you have mastered the utterances, continue with frame No. 17.

* * *

- *17. Here is the same question. Answer again by translating the following sentences. Your response will be confirmed each time.
 - (1) 'It's an animal.'
 - (2) 'It's a bone.'
 - (3) 'It's an egg.'
 - (4) 'It's an elephant.'
 - (5) 'It's a hospital.'
 - (6) 'It's an Italian (male).'
 - (7) 'It's a man.'

* * * * *

- 18. Here is the Italian word for 'dog.' Repeat. (cane)X (cane)X
- 19. Here is the sentence for 'It's a dog.' Listen carefully.

 Do not repeat.

 (È un cane.)
- 20. Notice that the first two consonants in this sentence are /NK/. In Unit IX it was pointed out that this combination sounds like the ending of the English word 'sunk.' Listen again and repeat.
 - (È un cane.)X (È un cane.)X (È un cane.)X
- 21. The letter <u>n</u> in Italian represents a type of sound that differs according to whatever follows it. In all cases, the sound-type is one that involves the air escaping through the nose, i.e., a NASAL.
- 22. The first masal in the sentences \(\frac{\xi}{\chi}\) un cestino and \(\frac{\xi}{\chi}\) un animale is really different from the first masal in \(\frac{\xi}{\chi}\) un cane, despite the fact that Italians ordinarily think of them as the same.

23. The nasal before /K/ is like the nasal before /G/ (as in Gosto). Listen to the sentence for 'It's a sweater,' and repeat.

(È un golf.)X (È un golf.)X

- 24. The variation of /N/ that is heard before /K/ and /G/ we shall call the KEG nasal, and the letters \underline{k} and \underline{g} in 'keg' can be used to remind one that we are referring to the variation heard before /K/ and /G/.
- 25. Repeat the following utterances involving the KEG nasal.

```
(È un cane.)X
                    'It's a dog.'
(È un golf.)X
                    'It's a sweater.'
(È un chianti.)X
                    'It's a (kind of) Chianti
                      (wine).
(È un chimono.)X
                     'It's a kimono.'
(È un cono.)X
                     'It's a cone.'
(È un consolato.)X
                    'It's a consulate.'
(È un conto.)X
                     'It's an account.' (or)
                     'It's a (hotel or restaurant)
                       bill.
```

- *26. You will now be asked the question Che cosiè questo?

 Answer each time by using the following sentences in the order given. Your response will be confirmed each time.
 - (1) È un cane.
 - (2) È un golf.
 - (3) È un chianti.
 - (4) È un chimono.
 - (5) È un cono.
 - (6) È un consolato.
 - (7) È un conto.
- *27. You will now be asked the same question. Answer as in frame No. 26. Do so, however, by translating the following sentences. Your response will be confirmed each time.
 - (1) 'It's a dog.'
 - (2) 'It's a sweater.'
 - (3) 'It's a (kind of) Chianti.'
 - (4) IIt's a kimono.
 - (5) 'It's a cone.'
 - (6) IIt's a consulate.
 - (7) 'It's an account.'
 - (8) 'It's a (hotel or restaurant) bill.'

* * *

If you did not feel comfortable with the last frame, repeat frames No. 25, No. 26 and No. 27 until you know the seven utterances well. When you feel you have mastered them, continue with frame No. 28.

* * *

- *28. Here is the same question. Answer again by translating the following sentences. Your answer will be confirmed each time.
 - (1) 'It's an account.'
 - (2) 'It's a (kind of) Chianti.'
 - (3) 'It's a cone.'
 - (4) 'It's a consulate.'
 - (5) 'It's a (hotel or restaurant) bill.'
 - (6) 'It's a dog.'
 - (7) 'It's a kimono.'
 - (8) 'It's a sweater."

* * * * *

- 29. Here is the Italian word for 'fig.' Repeat. (fico)X (fico)X
- 30. Here is the sentence for 'It's a fig.' Listen carefully.

 Do not repeat.

 (È un fico.) (È un fico.)
- 31. Notice that the first two consonants in this sentence form the combination /NF/. The nasal before /F/ is like the nasal before /V/. In both cases one's upper teeth should touch one's bottom lip during the production of the /N/, giving what we shall call the FIVE nasal. Thus, the letters \underline{f} and \underline{v} in 'five' can be used to remind one that we are referring to the variation of /N/ heard before /F/ and /V/.
- 32. Listen carefully and repeat the following utterances involving the FIVE nasal.

```
(È un fico.)X

(È un film.)X

(È un fuco.)X

(È un fuco.)X

(È un vaso.)X

(È un velo.)X

(È un vino.)X

(È un voto.)X

(L' sa fig.'

(L' sa film (= a movie).'

(L' sa fire.'

(L' sa vase.'

(L' sa veil.'

(L' sa (type of) wine.'

(L' sa grade (= a mark).')
```

- * 33. You will now be asked the question Che cos's questo?

 Answer each time by using the following sentences in the order given. Your response will be confirmed each time.
 - (1) È un fico.
 - (2) È un film.
 - (3) È un fusco.
 - (4) È un vaso.
 - (5) È un velo.
 - (6) È un vino.
 - (7) È un voto.
 - *34. You will now be asked the same question. Answer as in frame No. 33. Do so, however, by translating the following sentences. Your response will be confirmed each time.
 - (1) 'It's a fig.'
 - (2) 'It's a movie.'
 - (3) 'It's a fire.'
 - (4) 'It's a vase.'
 - (5) 'It's a veil.'
 - (6) 'It's a (type of) wine.'
 - (7) 'It's a mark.'

* * *

If you did not feel comfortable with this last frame, repeat frames No. 32, No. 33 and No. 34 until you know the seven utterances well. When you feel you have mastered them, continue with frame No. 35.

* * *

- *35. Here is the same question. Answer again by translating the following sentences. Your response will be confirmed each time.
 - (1) 'It's a vase.'
 - (2) 'It's a fire.'
 - (3) 'It's a grade.'
 - (4) 'It's a film.'
 - (5) 'It's a veil.'
 - (6) 'It's a wine.'
 - (7) 'It's a mark.'
 - (8) 'It's a fig.'
 - (9) 'It's a movie.'

* * * * *

36. Here is the Italian word for 'male child.' Repeat. (bambino)X (bambino)X (bambino)X

XIV-6

37. Here is the sentence for 'It's a child.' Listen carefully.

Do not repeat.

(È un bambino) (È un bambino)

38. Notice that now the \underline{n} of \underline{un} actually stands for /M/. Listen again and repeat.

(È un bambino) X (È un bambino) X (È un bambino) X

- 39. It is normal in Italian to have /M/ (and not /N/) precede /B/, /M/, or /P/. Within a word, the spelling reflects this and never has the letter n precede b, m or p. If a word ends in the letter n, however, students must remember that before an initial b, m or p, the n represents /M/. This /M/ we shall call the BUMP nasal, and the letters b, m, and p in 'bump' can be used to remind one that we are referring to the nasal that occurs before /B/, /M/ and /P/.
- 40. Listen carefully and repeat the following utterances involving the BUMP nasal.

```
(È un bambino.)X
                     'It's a (male) child.
(È un bastone.)X
                     'It's a cane.' or 'It's a
                        stick.
                     'It's a wooded area (woods).'
(È un bosco. X
(È un mese.)X
                     'It's a month.'
(È un monumento.) X 'It's a monument.'
(È un pane.)X
                     'It's a loaf of bread.'
(È un pilota.)X
                    'It's a (male) pilot.'
(È un posta.)X
                    'It's a (male) poet.'
                     'It's a bridge.'
(È un ponte.)X
```

- *41. You will now be asked the question Che cosiè questo?

 Answer each time by using the following sentences in the order given. Your response will be confirmed each time.
 - (1) È un bambino.
 - (2) È un bastone.
 - (3) È un bosco.
 - (4) È un mese.
 - (5) & un monumento.
 - (6) È un pane.
 - (7) È un pilota.
 - (8) È un posta.
 - (9) È un ponte.

- * 42. You will now be asked the same question. Answer as in frame No. 41. Do so, however, by translating the following sentences. Your response will be confirmed each time.
 - (1) 'It's a (male) child.'
 - (2) 'It's a cane.'
 - (3) 'It's a wooded area.'
 - (4) It's a month.
 - (5) 'It's a monument.'
 - (6) 'It's a loaf of bread.'
 - (7) 'It's a (male) pilot.'
 - (8) 'It's a (male) poet.
 - (9) 'It's a bridge.'

* * *

If you did not feel comfortable with this last frame repeat frames No. 40, No. 41 and No. 42 until you know the nine utterances well. When you feel you have mastered them, continue with frame No. 43.

* * *

- *43. Here is the same question. Answer again by translating the following sentences. Your response will be confirmed each time.
 - (1) 'It's a bridge.'
 - (2) 'It's a cane.'
 - (3) 'It's a (male) child.'
 - (4) 'It's a loaf of bread.'
 - (5) 'It's a month.'
 - (6) 'It's a monument.'
 - (7) 'It's a (male) pilot.'
 - (8) 'It's a (male) poet.'
 - (9) 'It's a stick.'
 - (10) 'It's a wooded area.'

* * * *

- * 44. Observe the following model.
 - S: Che cosiè questo? (pointing to an animal)
 - R: È un animale.
 - S: È un animale?
 - R: Sì, è un animale.

You will now be asked questions as in the model above. Give a complete response patterned after the model. Your response will be confirmed each time.

- (1) (pointing to an animal)
- (2) (pointing to a (type of) cement)

- (3) (pointing to a (kind of) Chianti)
 (4) (pointing to a cone)
 (5) (pointing to a consulate)
 (6) (pointing to an elephant)
- (7) (pointing to a fig)(8) (pointing to a film)
- (9) (pointing to an Italian man)
- (10) (pointing to a kimono)
- * 45. Observe the following model.
 - S: È un monumento questo? (pointing to a monument)
 - R: Sì, è un monumento.

(or)

- S: È un monumento questo? (pointing to a hospital)
- R: No, ε un ospedale.

You will be asked questions as in the model above. Give a complete affirmative or negative response as in the model, according to the cue given. Your response will be confirmed each time.

- (1) (pointing to a monument)
- (2) (pointing to a nose)
- (3) (pointing to a hospital)
- (4) (pointing to a (male) pilot)
- (5) (pointing to a (male) poet)
- (6) (pointing to a sofa)
- (7) (pointing to a vase)
- (8) (pointing to a veil)
- (9) (pointing to a (type of) wine)
- (10) (pointing to a man)
- *46. Observe the following model.

S (student): (pointing to a dog) Che cos'è questo?
È un cane?

R: Sì, è un cane.

This time you are to <u>initiate</u> the conversation by asking questions according to the cue given. Answers will always be given in the affirmative.

- (1) (pointing to a dog)
- (2) (pointing to a fire)
- (3) (pointing to a (male) child)(4) (pointing to a small basket)
- (5) (pointing to a bone)

XIV-9

- (6) (pointing to a (hotel or restaurant) bill)
- (7) (pointing to a chick-pea)
- (8) (pointing to a cane)
- (9) (pointing to a tooth)
- (10) (pointing to an egg)
- *47. Observe the following model.

R: Qui c'è un golf.

You will be asked questions as in the model above. Give a complete response as in the model, according to the cue given. Your response will be confirmed each time.

- (1) (pointing to a sweater)
- (2) (pointing to a grade (= a mark))
- (3) (pointing to a wooded area)
- (4) (pointing to a yoke)
- (5) (pointing to a month)
- (6) (pointing to a wolf)
- (7) (pointing to a loaf of bread)
- (8) (pointing to a stone)
- (9) (pointing to a bridge)
- (10) (pointing to a rat)

* * * * *

NOTE: Unless you feel confident that you have mastered the drills in frames No. 44 thru No. 47, do not continue.

* * * * *

*48. Observe the following model.

- S: C's un animale qui? 'Is there an animal here?'
 (pointing to an animal)
- R: Sì, c'è un animale qui. 'Yes, there's an animal here.'

(or)

S: C'è un animale qui?

(pointing to a monument)

R: No, non c'è un animale qui. 'No, there isn't an animal here.'

You will be asked questions as in the model above. Give a complete affirmative or negative response as in the model, according to the cue given. Your response will be confirmed each time.

XIV-10

```
(pointing to an animal)
 (2)
      (pointing to a monument)
 (3)
      (pointing to a dog)
 (4)
      (pointing to a sweater)
 (5)
(6)
      (pointing to a kimono)
      (pointing to a man)
      (pointing to an egg)
 (8)
      (pointing to a rat)
      (pointing to a consulate)
 (9)
(io)
      (pointing to a month)
```

TEST A (not recorded)

In some of the following sentences the letter \underline{n} represents /M/. Circle each such \underline{n} .

- 1) È un lupo.
- 2) È un osso.
- 3) È un cono.
- 4) È un vaso.
- 5) È un mese.
- 6) È un pane.
- 7) È un ospedale.
- 8) È un sofà.
- 9) È un bastone.
- 10) È un cestino.
- 11) È un golf.
- 12) È un pilota.
- 13) È un naso.
- 14) È un monumento.
- 15) È un cece.
- 16) È un elefante.
- 17) È un bosco.
- 18) È un conto.
- 19) È un fuoco.
- 20) È un bambino.
- 21) È un voto.
- 22) È un ponte.
- 23) È un dente.
- 24) È un posta.
- 25) È un topo.

TEST B (answers not recorded)

You will hear ten utterances, each said once. Translate each one into English.

- 1)
- 2)
- 3)
- 4)
- 5)
- 6)
- 7)
- 8)
- 9)
- 10)

TEST C (not recorded)

Translate the following thoughts into Italian as best you can by using only what has been presented so far.

- 1) What is there over there?
- 2) There's a stone there.
- 3) There's a child here.
- 4) Is this a kimono?
- 5) No, it's not a fig; it's an egg.
- 6) It's a cane, isn't it?
- 7) Do you see a (hotel) bill there?
- 8) Is it a pilot?
- 9) Is there a consulate there?
- 10) No, there isn't an Italian man here.

CLASSROOM ACTIVITY

- 1) Correct test answers.
- 2) Same as Classroom Activity No. 3 of Unit XIII, but with the addition of the questions C'è un qui and C'è un lì and also the following words:

un	11	and	also	the	following	words:
animale		cane	€		fico	bambino
elefante		golf	e .		film	bastone
italiano		chia	anti		fuəco	osacd
ospedale		chin	onc		vaso	mese
osso		cond)		velo	monumento
uomo		cons	solato)	vino	pane
uovo		cont	to		voto	pilota
						poεta
						ponte

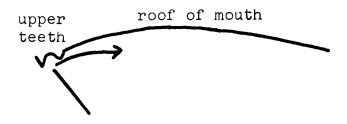
NOTE: Remember the BUMP nasal (frame No. 39)!

3) Using the same visual aids as in (2), students ask each other the above questions.

VX TINU

- *2. Because this name is a two-syllable word, what does the letter <u>i</u> in the name represent, vowel No. 3 (i.e., /I/) or the semivowel /Y/?
- 3. However, if you listen carefully, you might notice that the /Y/ is not strongly pronounced, and it even sounds a little like vowel No. 3.

 (Sonia)X (Sonia)X
- 4. This is normal in Italian whenever /N/ is followed by /Y/. The reason for it is that /N/ and /Y/ are not normally pronounced with the tongue in the same position. For the /N/, the front part of the tongue normally touches either the upper teeth or the ridge directly behind the upper teeth; for the /Y/, the front part of the tongue is normally away from the upper teeth. Thus, in going from the /N/ position to the /Y/ position, the tongue moves back in the mouth, giving the sound heard in Sonia. In the following diagram, the arrow indicates this backward movement of the tongue.



5. Here are two other utterances with /NY/. Repeat. (Lavinia)X (Lavinia)X 'girl's given name'

(la Campania)X (la Campania)X region in Southern Italy

* * * * *

6. Besides the /NY/ combination, Italian has a sound-type that sounds very much like /N/ + /Y/, and yet is different. In order to make this type of sound, the front part of the tongue is normally away from the upper front teeth to begin

with. Consequently, there is <u>no</u> backward tongue movement as described in frame No. 4.

- 7. In addition, this new sound-type is usually <u>very strongly pronounced</u>, thus differentiating it even further from /NY/.
- 8. This new sound-type, which will be represented here as /N/, occurs in the following utterances. Listen carefully and repeat.

(/SÓNA/)X (/SÓNA/)X '(s)he is dreaming'
(/LAVÍNA/)X (/LAVÍNA/)X 'the vineyard'
(/LAKAMPÁNA/)X (/LAKAMPÁNA/)X 'the country' (as opposed to 'the city' or 'the town')

- 9. Notice that the distinction between /NY/ and /N/ is important because it is related to a difference in meaning.
- 10. Whereas the /NY/ combination is normally represented in Italian by ni, / \dot{N} / is normally represented by gn.
- *11. Thus, how would /KAMPÁNA/ be represented in normal spelling?
- 12. Now here are the three items of frame No. 8. Repeat each one, remembering that gn represents /N/. the Roman pronunciation of:

(sôgna)X (sôgna)X
(la vigna)X (la vigna)X
(la campagna)X (la campagna)X

- 13. Remember that the symbol <u>ô</u> in <u>sôgna</u> is used in these units to indicate that one is likely to hear a stressed /0/ in the Florentine pronunciation, but a stressed /0/ in the Roman version. (See Unit XI)
- 14. The letters gn in Italian never represent the combination heard in the English words 'magnificent' or 'signal.' The symbol gn always represents the nasal unit /N/.
- *15. Here is another contrasting pair of words. Tell which one contains /NY/ and which contains /N/.

 (a) (b) (a) (b)

16.	The word <u>Giunio</u> is a boy's given name, as opposed to the word <u>giugno</u> (normally spelled with a small initial <u>g</u>) which is the word for the month of June. Listen and repeat. (Giunio)X (giugno)X (Giunio)X (giugno)X
17.	Both /NY/ and /M/ may occur at the beginning of words. Listen and repeat the following. (nisnte)X (nisnte)X 'nothing' (gnomo)X (gnomo)X 'gnome'
18.	Now here are the five items you have had with /NY/. Repeat carefully, remembering the backward tongue movement of

frame No. 4.

```
(Sonia)X (Sonia)X
(Lavinia)X (Lavinia)X
(la Campania)X (la Campania)X
(Giunio)X (Giunio)X
(nisnte)X
         (nisnte)X
```

19. Now repeat the following five items, all with /N/. Remember that /N/ is strongly pronounced, and that you should start the sound by keeping the front part of the tongue away from the upper front teeth.

```
the Roman pronunciation of: (sôgna)X (sôgna)X
   (la vigna)X (la vigna)X (la campagna)X
                    (giugno)X
    (giugno)X
    (gnomo)X
                     (gnomo)X
```

Here are the ten items from frames No. 18 and No. 19, 20. presented in contrast. Repeat each one carefully.

```
(Sonia)X the Roman pronunciation of: (sôgna)X
(Lavinia)X
             (la vigna)X
(la Campania)X (la campagna)X
(Giunio)X
              (giugno)
(nisnte)X
             (gnomo)X
```

Now here are the same ten items presented in random order. Pronounce each one as you hear it, and write the items correctly in the space provided.

(1)	
(2)	
(3)	

(4)	
(4) (5) (6)	
(6)	
(7)	
(8)	
(9) (10)	
(10)	

22. In the preceding frame you should have written gn only for numbers (1), (2), (6), (8) and (9).

* * * * *

23. Listen carefully to the following and repeat.

24. What you just heard in frame No. 23 are two common given names in English, pronounced as they ordinarily would be by a large number of speakers of American English. Notice that the two names rhyme.

(a)X (b)X

*25. Write out these two names in English.
()X ()X

26. Notice again that as they are pronounced here, the two names rhyme.

(Betty)X (Eddie)X (Betty)X (Eddie)X

27. Naturally, these names may be pronounced differently, without making them rhyme. Listen and repeat this pronunciation.

(Betty)X (Eddie)X

28. The kind of pronunciation of these two names that was heard in frame No. 27 is sometimes referred to as a careful, reading pronunciation not normally heard in the everyday, colloquial speech of most Americans.

- 29. The pronunciation heard in frame No. 26, on the other hand, is normal in the colloquial speech of many Americans.
- 30. These different levels of pronunciation in English may conveniently be labeled here as:
 - (1) COLLOQUIAL for the pronunciation in which Betty and Eddie rhyme, as in frame No. 26, and
 - (2) READING for the pronunciation in which Betty! and Eddie! do not rhyme, as in frame No. 27.
- 31. Here are some other pairs of English utterances spelled with t and d which also rhyme in COLLOQUIAL American speech.

(latter)X (ladder)X (meaty)X (needy)X (heating)X (heeding)X seating)X (seeding)X waiting)X (wading)X (wader)X waiter)X eighty)X (lady)X (at it)X (add it)X (hit it)X (hid it)X (bit it)X (bid it)X (set it) (said it)X feet up) (feed up)X (lit up)X (lid up)X

- 32. What was heard in the last frame for each word spelled with t and d was not the consonant sound heard in the English 'two' or 'do' nor what was heard in the READING pronunciation of frame No. 27. You heard, instead, what is normal in COLLOQUIAL American speech--a single, quick flap of the tongue against the ridge directly behind the upper front teeth.
- 33. A convenient name, therefore, for the type of sound heard in this COLLOQUIAL pronunciation is TONGUE-FLAP.

34. Repeat the following six English names as pronounced here, with the TONGUE-FLAP.

(Betty)X	(Betty)X
(Eddie)X	(Eddie)X
(Lita)X	(Lita)X
(Dotty)X	(Dotty)X
(Nedda)X	(Nedda)X
(Sadie)X	(Sadie)X

35. Let us imagine now that there are six Italians with the names listed below. Only the initial of the last name is shown here!

given name	<u>last nar</u>	ne
(Bianca	B)x
(Elio	E)x
(Lavinia	L)x
(Dina	D)X
(Nina	N) X
(Sonia	S)х

36. Notice that the fictitious last names given above sound like the items of frame No. 34. Repeat again! NOTE:

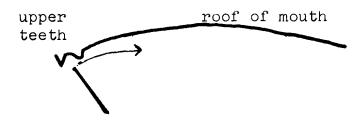
Do not write out the last names since you have not yet been told how the TONGUE-FLAP is represented in Italian! This will be explained in a later unit.

```
(Bianca B---)X
(Elio E---)X
(Lavinia L---)X
(Dina D---)X
(Nina N---)X
(Sonia S---)X
```

* * * * *

- 37. Now let us go on to something different. Repeat the following masculine given name. (Elio)X (Elio)X
- *38. Because the name is a two-syllable word, what does the $-\underline{i}$ -in the name represent, vowel No. 3 (i.e., /I/) or the semivowel /Y/?

- 39. However, if you listen carefully, you might notice that the /Y/ is not strongly pronounced, and it even sounds a little like vowel No. 3. $(\xi lio)X$ $(\xi lio)X$
- 40. This is normal in Italian whenever /L/ is followed by /Y/. The reason for it is that /L/ and /Y/ (like /N/ and /Y/) are not normally pronounced with the tongue in the same position. For the /L/, the front part of the tongue almost always touches either the upper teeth or the ridge directly behind the upper teeth; for the /Y/, the front part of the tongue is normally away from the upper teeth. Thus, in going from the /L/ position to the /Y/ position, the tongue moves back in the mouth, giving the sound heard in Elio. Here is the same diagram you saw in frame No. 4, in which the arrow indicates this backward movement of the tongue.



- 41. Here are some other utterances with /LY/ in them. Repeat. (voliamo)X (voliamo)X we fly (l'Emilia)X (l'Emilia)X (region in Northern Italy) (1'Italia)X 'Italy' (l'Italia)X (l'olio)X (l'olio)X the oil
- 42. Besides the /LY/ combination, Italian has a sound-type that sounds very much like /L/ + /Y/, and yet is different. In order to make this type of sound, the front part of the tongue is normally away from the upper front teeth to begin with. Consequently, there is no backward tongue movement as described in frame No. 40.
- 43. Like /N/, this new sound-type is usually very strongly pronounced, thus differentiating it even further from /LY/.

44. This new sound-type, which will be represented here as /L/, occurs in the following utterances. Listen carefully and repeat.

```
( /VOĽÁMO / )X ( /VOĽÁMO / )X | we want |
( /LEMÍĽA / )X ( /LEMÍĽA / )X | the miles |
( /LITÁĽA / )X ( /LITÁĽA / )X | (s)he cuts them |
( /LŚĽO / )X ( /LŚĽO / )X ( affluent of the Po River )
```

- 45. Notice that the distinction between /LY/ and /L/ is important because it is related to a difference in meaning.
- 46. Whereas the /LY/ combination is normally represented in Italian by \underline{li} , /L/ is normally represented by \underline{gl} (before the letter \underline{i}) and \underline{gli} (elsewhere).
- *47. Thus, how would /VOLÁMO/ be represented in normal spelling?
 - 48. Now here are the four items of frame No. 44. Repeat each one, remembering that gli represents /L/.

```
(vogliamo)X(vogliamo)X(le miglia)X(le miglia)X(li taglia)X(li taglia)X(l'Oglio)X(l'Oglio)X
```

49. Unlike the letters gn, which never represent a combination of consonant sounds, the symbol gl sometimes does represent a sound combination (/G/ plus /L/). It always does so before any vowel letter other than i, but before the letter i only in a small number of words. Here are a few examples.

```
glandola

Egle (feminine given name)

glaba 'clod, lump'

glabo 'globe'

glutine 'gluten'

anglicano 'Anglican'

negligante 'negligent'
```

50. Whereas /LY/ may occur at the beginning of a number of words /L/ occurs initially only in a very limited number of cases. However, these cases occur with high frequency. Listen and repeat the following.

8-VX

(glielo dà)X	(glielo dà)X	'(s)he gives it to him'
(gli piace)X	(gli piace)X	it's liked by

51. Now here are the five items you have had with /LY/. Repeat carefully, remembering the backward tongue movement of frame No. 40.

```
(1 Emilia)X (1 Emilia)X (1 Italia)X (1 Italia)X
```

52. Now repeat the following five items, all with /L/. Remember that /L/ is strongly pronounced, and that you should start the sound by keeping the front part of the tongue away from the upper front teeth.

```
(le miglia)X (le miglia)X (li taglia)X (li taglia)X (li taglia)X (li taglia)X (glielo dà)X (glielo dà) (gli piace)X
```

53. Here are the ten items from frames No. 51 and No. 52 presented in contrast. Repeat each one carefully.

11000 111 001101 0000	opowo owo o
(1ºEmilia)X	(le miglia)X
(1 Italia)X	(li taglia)X
X(oilc!1)	(l'Oglio)X
(Elio)X	(glielo dà)X
(listo)X	(gli piace)X

*54. Now here are the same ten items presented in random order. Pronounce each one as you hear it, and write the item correctly in the space provided.

(1)	
(1) (2) (3)	
(3)	
(4)	
(5)	
(6)	
(7)	
(7) (8)	
(9)	
10)	

(

55. In the preceding frame you should have written gli only for numbers (2), (3), (5), (8) and (10).

* * * * *

56. Here are several utterances to learn. Listen and repeat.

(nome)X (nome)X 'name, given name'

(cognome)X (cognome)X 'surname, last name'

(nome e cognome)X (nome e cognome)X 'full name,

first name and last name'

the Florentine pronunciation of: (pôsto)X
the Roman pronunciation of: (pôsto)X 'place'
(maggio)X (maggio)X 'May'
(luglio)X (luglio)X 'July'
(agosto)X (agosto)X 'August'

the Florentine pronunciation of: (Bolôgna)X
the Roman pronunciation of: (Bolôgna)X Bologna! (city in
Northern Italy)

```
(Paglia)X
            (Paglia)X
(Segni)X
            (Segni)X
                          Italian surnames
(Vegli)X
            (Vegli)X
(Giulio)X
            (Giulio)X
                          (masculine given names)
            (Emilio)X
(Emilio)X
(Giulia)X
            (Giulia)X
                          (feminine given names)
(Emilia)X
            (Emilia)X
```

*57. Observe the following model.

S: Chi è?

R: È Bianca B---.

You will now be asked the question Chi $\dot{\epsilon}$? Answer each time by using the name given. Your response will be confirmed each time. Remember that a consonant immediately following $\dot{\epsilon}$ is normally strongly pronounced.

```
(1) Bianca B---

(2) Elio ---

(3) Lavinia L---

(4) Dina D---

(5) Nina N---

(6) Sonia S---

(7) As in frame No. 35.
```

- (7) Giunio Segni
- (8) Giulio Paglia
- (9) Giulia Paglia
- (10) Emilio Vegli
- (11) Emilia Segni

NOTE: If you had trouble recalling the first six names, review this drill until you master it.

- ***** 58. Observe the following model.
 - S: Nome e cognome.
 - R: Nome. Bianca Cognome: B---

Use the full names each time as they appear in the drill of frame No. 57. Your response will be confirmed each time.

- ***** 59. Observe the following model.
 - S: Che cos'è? (pointing to a map of Italy)
 R: È l'Italia. 'It's Italy.'

Imagine that you are looking at a rough drawing of the map of Italy. You will be asked questions as in the model above. Give a complete response as in the model, in accordance with the cue given. Your response will be confirmed each time. Remember that a consonant immediately following & is normally strongly pronounced!

- (1) (pointing to Italy)
- (2) (pointing to the region of Campania)(3) (pointing to the region of Emilia)
- (4) (pointing to Bologna)
- (pointing to the Oglio affluent of the Po River)
- *60. Observe the following model.
 - S: Che cos's 'Bianca'? What is Bianca!?!
 - 'Bianca' è un nome. 'Bianca' is a name.'

You will be asked twenty questions as in the model above. Give a complete response patterned after the model, but using the word nome, cognome, pôsto, or mese as the case may be. Your response will be confirmed each time.

- *61. Study the following model.
 - S: Che cosa fa? | What is (s)he doing?!
 - R: Chiama. '(S)he's calling.'
 - S: Chi chiama? 'Who(m) is (s)he calling?'
 - R: Chiama Bianca. (S)he's calling Bianca.
 - S: Bianca chi? Bianca who?
 - R: Bianca B---. Bianca B---.

You will now be asked questions as in the model above. A space is provided after each question for your response. Answer as in the model, using the names given below. The individual responses will be confirmed each time.

- (1) Bianca B---
- (2) Elio ---
- (3) Lavinia L---
- (4) Dina D---
- (5) Nina N---
- (6) Sonia S---
- (7) Giunio Segni
- (8) Giulio Paglia
- (9) Giulia Paglia
- (10) Emilio Vegli
- (11) Emilia Segni
- *62. Study the following model.
 - S: Che cosa fa? What is (s)he doing?
 - R: Sôgna. '(S)he's dreaming.'
 - S: Che cosa sôgna? What is (s)he dreaming about?
 - R: Sôgna l'Italia. '(S)he's dreaming about Italy.'

You will now be asked questions as above. A space is provided after each question for your response. Answer as in the model, using the items given below. The individual responses will be confirmed each time.

- (1) l'Italia
- (2) Bolôgna
- (3) la Campania
- (4) la campagna
- (5) la vigna
- (6) l'olio
- (7) giugno (name of month)
- (8) Giunio (personal name)
- (9) agosto (name of month)
- (10) Augusto (personal name)

```
*63. Study the following question-answer pairs.
```

- S: Che cosa fa? R: Chiama.
- S: Che cosa fa? R: Sôgna.
- S: Che cosa fa? R: Non fa nisnte.*

*Notice that like <u>mai</u> 'never,' the word <u>niente</u> 'nothing' occurs in conjunction with non.

Thus: Non c'è mai. (S)he's never around. (S)he's not ever around.

Non fa niente. '(S)he's doing nothing.'
'(S)he's not doing anything.'

NOTE: A consonant immediately following <u>fa</u> is normally strongly pronounced. Thus, <u>niente</u> begins with a strongly pronounced /N/ here!

You will be asked questions as above. Each time give one of the responses on the right, according to the cue given. Your response will be confirmed each time.

- (1) (looking at a man calling someone)
- (2) (looking at a man dreaming)
- (3) (looking at a man doing nothing)
- (4) (looking at a woman calling someone)
- (5) (looking at a girl not doing anything)
- (6) (looking at a boy dreaming)
- (7) (looking at a girl dreaming)
- (8) (looking at a woman not doing anything)
- (9) (looking at a boy not doing anything)
- (10) (looking at a man calling someone)

*64. Study the following model.

S: Gli piace l'Italia?**
R: Sì, gli piace.

(or)
No, non gli piace.

'Yes, he likes it.'

(or)

(or)

No, he doesn't like it.'

** NOTE: Think of gli piace as a unit similar in force to '(it) is liked by him.' Therefore,

Gli piace l'Italia? corre

Sì, gli piace.

No, non gli piace.

corresponds closely to
'Is Italy liked by him?'
corresponds closely to
'Yes, it is liked by him.'
corresponds closely to

'No, it is not liked by him.'

You will now be asked questions as in the model above. Answer each time according to the cue given. Your response will be confirmed each time.

- (1)SÌ (2) Sì
- (3) No
- (4) No
- (5) Sì
- (6) C_{N}
- (7) No SÌ
- (8)
- (9) Sì
- (10)No
- *****65. Study the following model.

S(student): Che cosa fa? What is he doing?

'He's dreaming of Italy.' Sôgna l'Italia.

Gli piace l'Italia? S: Does he like Italy?

Sì, gli piace l'talia. 'Yes, he likes Italy.' R:

This time you are to initiate the conversation by asking the first question of the model. Continue the conversation as in the model. Space is provided for your two questions which will be confirmed each time.

(ten conversations)

- *****66. Study the following models.
 - Elio \mathcal{E}_{--} chiama (garbled). s:

'Elio E--- is calling (garbled).'

Chi chiama Elio E---? R - S:

'Who(m) is Elio calling?'

R: Elio E--- chiama Bianca B---.

Elio E--- is calling Bianca B---.

(or)

S: (garbled) chiama Bianca B---.

'(garbled) is calling Bianca B---.

Chi chiama Bianca B---? R - S:

Who is calling Bianca B---?!

Elio Ε--- chiama Bianca Β---. R:

Elio E--- is calling Bianc. B---.

You will hear a statement which is partially garbled, followed by a space. In this space ask a chi 'who/whom' question about the garbled portion as in one of the models above. Your question will be confirmed and followed by a final response. Note that chi may have the force of 'who! or 'whom' depending on context.

(fifteen statements)

TEST A (answers not recorded)

You will hear 20 utterances, each said twice. For each utterance put a check in the appropriate column, according to what you hear in the utterance.

1)	<u>/NY/</u>	<u>/\\</u>	
2)			
3)			
4)			 · · · · · · · · · · · · · · · · · · ·
5) 6)			
7)			
9)			
10)			
	/LY/	<u>/Ľ/</u>	
11) 12) 13) 14)			
12)			
13)			
14)			
15) 16)			
16)			
17)			
18) 19)			
19)			
20)			

(answers not recorded) TEST B

You will hear 25 English utterances, each said twice. For each utterance write 'yes' or 'no' according to whether you hear a tongue flap or not.

1) 2)

3) 4) 5) 7)

8)

9) 10)

11)

12)

13) 14)

15) 16)

17) 18)

19)

20)

21)

22) 23)

24) 25)

XV-17

TEST C (not recorded)

Translate the following thoughts into Italian as best you can by using only what has been presented so far.

- 1) Full name.
- 2) What is he doing?
- 3) He's dreaming of Italy.
- 4) He's not doing anything there.
- 5) He doesn't like Italy.
- 6) He doesn't like anything over there.
- 7) He likes Bianca.
- 8) Bologna doesn't appeal to him.
- 9) What is she dreaming about?
- 10) Nothing interests him.
- 11) She never calls.
- 12) She's never in.
- 13) There's nothing here.
- 14) It's nothing.
- 15) She's calling Giunio.
- 16) It's May.
- 17) He never dreams.
- 18) He never dreams of the Haitian girl.
- 19) He never dreams of anything.
- 20) He never does anything.
- 21) Who(m) is Luca calling?
- 22) Who is calling Gina?
- 23) Who is not dreaming about Italy?
- 24) Who is never doing anything here?
- 25) Who is never there?

CLASSROOM ACTIVITY

- 1) Correst test answers.
- 2) Practice reading the items in Test A. These may be obtained from the Instructor's Manual.
- 3) Practice the drill of frame No. 58, using actual names of students in class, plus:

Bianca B--Elio E--Lavinia L--Dina D--Nina N--Sonia S---

- 4) Practice the drill of frame No. 59, using an actual map of Italy that shows the places mentioned in the drill.
- 5) Instructor asks random questions from the drill of frame No. 60.
- 6) Practice the drill of frame No. 66.
- 7) Instructor puts the following on the board:

Elio E Lavinia L Emilia Segni	۶	Bianca B Colomba Amanda
Tina Augusto		Lola Nina N

A		В
Dina D Emilio Vegli Giulia Paglia Eva Elsa		Giulio Paglia Sonia S Augusta Giunio Segni Luca
Dafne Cice Edvige Fede Lena	70	l'Italia Bolôgna giugno luglio agosto
Pasquale Felice Leone Cecè Samusle		la Campania la vigna l'olio la campagna maggio

The idea to be visualized in the two diagrams plus columns A and B is that an individual in column A is either (1) calling (illustrated in the upper diagram) the person named opposite him/her in column B, or (2) dreaming (illustrated in the lower diagram) of the person, place or thing listed opposite him/her in column B. The people listed in column B are supposedly doing nothing.

Now students are to engage in the following kinds of dialogs using names selected at random from column Λ .

```
examples: Che cosa fa Elio E---?
Chiama.
Chi chiama?
Chiama Bianca B---.

Che cosa fa Eva?
Sôgna.
Che cosa sôgna?
Sôgna Giunio Segni.

Che cosa fa Lola?
Non fa niente.
XV-20
```

8) Using the same visual aids as in activity No. 7, assume that Emilio Vegli dislikes the first five girls mentioned in column B, but likes everyone and everything else listed in column B.

Instructor asks students and/or students ask each other questions about whether Emilio likes a particular person, place or thing mentioned in column B.

```
examples: { Gli piace Lola? No, non gli piace. } Gli piace Bolôgna? Sì, gli piace.
```

RECAPITULATION (Units XI - XV)

SOUND-TYPES			
Sound-types	written symbols	as in:	unit
vowels			
No. 4 (or) /0/			
(closed, rounded)	0	C <u>olo</u> mba	XI
No. 8 (or) /E/			
(closed, unrounded)	е	F <u>e</u> d <u>e</u>	XII
consonants and soun	d combinations		
/B/	b	<u>bambi</u> no	VIX
/ F/	f	ele <u>f</u> ante	VIX
/G/	(see unit XVIII)	golf	XIV
/K/	(see unit XVIII)	<u>che, chi, cane</u>	VIX
/Ľ/	fgl [before i]	gli piace	VX
/ 11/	gli [elsewhere]	vogliamo	VX
/LY/	li	voliamo	VX
/M/	∮ m	mese	XIV
, ,	l ii	un pane	
/ N / /Ň/	n	cane	VIX
/Ň/	gn	sôgna	VX
/NY/	ni	Sonia	VX
/P/	р	pane	VIX
/S/	S	gas, spia,	
• •		[Tuscan] naso	XIII
/\$/	S	sbuca,	
•		Tuscan] vaso	XIII
/V/	v	<u>v</u> ino	XIV

SOME SPELLING FEATURES TO REMEMBER (units XI and XII)

The symbol $\frac{\hat{o}}{\hat{o}}$ (as in \hat{voga}) is used in these units to indicate a vowel that is likely to be pronounced /0/ by a Florentine, but /2/ by a Roman.

The symbol $\underline{\delta}$ (as in <u>intonso</u>) is used in these units to indicate a vowel that is likely to be pronounced $/\Omega/$ by a Florentine, but $/\Omega/$ by a Roman.

The symbol $\hat{\underline{e}}$ (as in $\hat{\underline{E}}$ lba) is used in these units to indicate a vowel that is likely to be pronounced /E/ by a Florentine, but /E/ by a Roman.

The symbol $\underline{\check{e}}$ (as in $\underline{\check{tempio}}$) is used in these units to indicate a vowel that is likely to be pronounced $/\mathcal{E}/$ by a Florentine, but $/\mathcal{E}/$ by a Roman.

'SAFE PACT' CONSONANTS (Unit XIII)

'Safe pact' consonants are the Italian sounds that are the closest to those sounds represented by the consonant letters in the phrase SAFE PACT.

THE LETTER s (Unit XIII)

The letter s in Italian always represents /\$/ before consonants other than the SAFE PACT consonants. In other cases, students may always use /S/, but are advised to use /\$/ for the single -s- between yowel letters within a word.

THE LETTER n (Unit XIV)

The letter \underline{n} in Italian represents a NASAL sound-type (i.e., it involves the air escaping through the nose) that differs according to whatever follows $\pm t$.

The KEG nasal: the variation of /N/ heard before /K/ and /G/. The FIVE nasal: the variation of /N/ heard before /F/ and /V/. The BUMP nasal: the nasal /M/ heard before /B/, /M/ and /P/.

THE TONGUE FLAP (Unit XV)

The TONGUE FLAP is the consonant sound-type heard in colloquial American English within the words 'Betty' and 'Eddie' when these two words rhyme.

ITALIAN GIVEN NAMES (Units XI and XII)

Most feminine given names in Italian end in /A/. Some exceptions are: Clso, Saffo, Nini, Adele. Most masculine given names in Italian end in /O/. Some exceptions are: Cola, Nicola, Luca, Nos, Giovanni, Adone.

COGNATES (Unit XIV)

Cognates are words that have the same origin, like the Italian sofà and the English 'sofa.'

SOME USEFUL CONSTRUCTIONS (Unit XV) non...mai | not...ever|

Non c'è mai.

'(S)he is { never around.'
not ever around.'

RECAP. (XI-XV) 2

non...niente

Non fa niente.

'not...anything'

'(S)he is { doing nothing.' not doing anything.'

gli piace

it is liked by him! or !he likes it!

Gli piace l'Italia?

'Is Italy liked by him? or 'Does he like Italy?'

Chi chiama Elio?

Who is calling Elio?!
Who(m) is Elio calling?!

IDENTIFICATION SENTENCES (Unit XIII)

		(Onic XIII)		-	1
AFFIRMATIVE STATEMENTS	VERIFICATION QUESTIONS	NEGATIVE STATEMENTS	YES-NO QUESTIONS	INFORMATION QUESTIONS Che?	(/X-TX)
È un sofà.	È un sofà, no?	Non è un sofà.	(Non) è un sofà?	Cosa? Che cosa? What?!	
'It's a sofa.'	'It's a sofa, isn't it?'	'It's not a sofa.'	'Is(n't) it a sofa?	What?! בְּבְּי	NEC.
			(No:) è un sofà questo?	Che cos'è?	
			'Is(n't) this a sofa?'	What is it?	
				Che costè ques	sto?
				What is this:	? t

IDENTIFICATION - LOCATION SENTENCES (Units XIII - XIV)

203			(Units XIII - XIV	7)	
S	AFFIRMATIVE STATEMENTS	VERIFICATION QUESTIONS	NEGATIVE STATEMENTS	YES-NO QUESTIONS	INFORMATION QUESTIONS
	C'è un sofà	Ciè un sofà	Non c'è un sofà	(Non) c'è un sofà	Che Cosa ciù lì?
	There's a sofa there.	1	There isn't a sofa there.	'Is(n't) there a sofa there?'	'What is there?'
TALIAN	Lì c'è un sofà.	Lì c'è un sofà, no?	Lì non c'è un sofà.	Lì (non) c'è un sofà?	$\left\{\begin{array}{c} \frac{\text{che}}{\text{cosa}} \\ \frac{\text{Li}}{\text{che}} & \frac{\text{cosa}}{\text{che}} \\ \frac{\text{cosa}}{\text{che}} & \frac{\text{cosa}}{\text{che}} \end{array}\right\}$
ITA			ļ	(Non) c'è mai un sofà 11?	Che Cosa Che cosa non ciè (mai) li?
				Is(n't) there ever a sofa there?'	'What isn't (ever) there?'
				Lì (non) c'è mai un sofà?	

UNIT XVI

- 2. What you have just heard is the question Italians normally ask when inquiring about one's health. Thus, it is an equivalent of the English, 'How is he?' or 'How is she?'
- 3. Repeat again, this time looking at the spelling. (Come sta?)X (Come sta?)X
- 4. A name may be added to this phrase to ask about a particular individual. Thus, for example, 'How is Amanda?' may be expressed as:

 (Come sta Amanda?)X (Come sta Amanda?)X
- 5. A consonant immediately following sta is normally strongly pronounced. Therefore, the /B/ in the following question is strongly pronounced.

 (Come sta Bianca?)X (Come sta Bianca?)X
- 6. A common short answer to this question is the word for 'fine.' Repeat.

 (Bene.)X (Bene.)X (Bene.)X
- 7. Another possible short answer is the word for 'fairly well' or 'pretty well.' Repeat.

 (Benino.)X (Benino.)X (Benino.)X
- 8. At times Italians answer by using a phrase that corresponds closely to the English 'so so.' Repeat.

 (Così così.)X (Così così.)X (Così così.)X
- 9. If one is not feeling well, the opposite of bene may be used as an equivalent of bad or ill. Repeat.

 (Male.)X (Male.)X (Male.)X
- 10. A fifth possible answer is one that corresponds to the English 'not bad' or 'one can't complain.' Repeat.

 (Non c'è male.)X (Non c'è male.)X (Non c'è male.)X

- 11. One way to remember some of these English equivalents is to notice that:
 - a) both bene and 'fine' are four-letter words,
 - b) both così così and 'so so' are phrases consisting of a repeated item;
 - c) both non c'è male and 'not bad' or 'one can't complain' contain a negative (non or 'not').
- *12. Look at the following table:

bene	<u>benino</u>	così così	non c'è male
Dafne	Fede	Dante	Leone
Cice	Cloe	Felice	Bela
Elsa	Adɛle	Adone	Cecè

You will now be asked a question about the health of the different people mentioned above. Give a short answer, according to the column in which each name appears. Your response will be confirmed each time.

For example:

S: Come sta Felice?

R: Così così.

* * * * *

13. The phrase <u>Come sta</u>? may be answered with a longer statement containing the word <u>sta</u>. This is possible with the four responses given in frames No. 6 through No. 9, but not with <u>Non cis male</u>.

Thus:

```
(Sta bene.)X '(S)he is fine.'
(Sta benino.)X '(S)he is fairly well.'
(Sta così così.)X '(S)he is so so.'
(Sta male.)X '(S)he is ill.'
```

*14. Now again using the table of frame No. 12, answer the Come sta.... question by using sta wherever possible. Your response will be confirmed each time.

* * * * *

- 15. Negative answers simply use non as follows:

 (Non sta bene.)X (S)he is not feeling well.

 (Non sta molto bene.)X (S)he is not feeling very well.
- *16. How would you ask, 'Isn't he feeling well?' in Italian?
- *17. Putting the name at the end of the question, how would you ask, 'Isn't Luca feeling well?' in Italian?
- *18. How then, would you ask, 'Is Luca feeling well?' in Italian?
 - 19. Remember that regardless of whether the question is phrased negatively (as in frame No. 17) or affirmatively (as in frame No. 18), the normal answer is either:

 Sì, sta bene.

 (or)

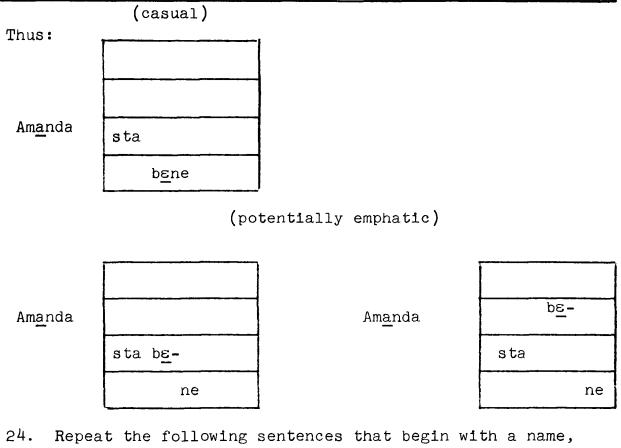
No, non sta bene. (See Unit VIII, frames 28-36)

- 20. Notice that in the sentences you just heard, the word bene is stressed in the affirmative response, but the word sta is stressed in the negative response. Listen again and repeat.

 (Sì, sta bene.)X (No, non sta bene.)X
- *21. Now once more using the table of frame No. 12, answer the Sta.... question affirmatively for any name mentioned in frame No. 12, but negatively for any name not mentioned there! Your response will be confirmed each time.

* * * * *

- 22. A long answer using sta may have a name precede the whole phrase or follow it.
- 23. If the name precedes, the phrase itself may involve a STRESS-DROP (CASUAL) intonation or a POST-STRESS-DROP (POTENTIALLY EMPHATIC) intonation.




imitating the stress and intonation as closely as possible.

(Amanda sta bene.)X (Luca sta benino.)X (Tīna sta cosīcosì.)X (Gino sta male.)X (Bianca non sta bene.)X (Augusta non sta molto bene.)X

25. If the name follows, again the phrase itself may involve a STRESS-DROP intonation or a POST-STRESS-DROP intonation, but what is characteristic about the intonation of this sentence is that any unstressed syllables preceding or following the last stress are on the same pitch level as the last stress!

Thus:



26. Now repeat the following sentences, all of which end with a name. Imitate the stress and intonation as closely as possible.

(Sta bene Amanda.)X
(Sta benino Luca.)X
(Sta così così Tina.)X
(Sta male Gino.)X
(Non sta bene Bianca.)X
(Non sta molto bene Augusta.)X

- *27. You will now be asked questions about the health of the six people just mentioned. Respond sing the sentences of frame No. 24, but begin your answer with Sì or No whenever you are answering a YES-NO question. Your response will be confirmed each time.
- *28. Proceed as in the preceding frame, but this time respond using the sentences of frame No. 26. Remember to begin your answer with Sì or No whenever you answer a YES-NO question. Your response will be confirmed each time.

* * * * *

*29. Here are some names you learned in Unit 15. What did we call the sound-type that all of the second names have in common?

Bianca B--Elio E--Lavinia L--Dina D--Nina N--Sonia S---

- *30. Does the following utterance contain this TONGUE-FLAP?

 ()X ()X
 - 31. The previous utterance may have reminded you of the girl's name 'Etta,' in English. Listen again and repeat.

 ()X ()X
- *32. Does the following contain the TONGUE-FLAP? Repeat.

 ()X ()X

33. The previous utterance may have reminded you of the

	colloquial English 'oughta' as in, 'I oughta go.' Listen again and repeat. ()X ()X ()X
* 34.	Does the following contain the TONGUE-FLAP? Repeat. ()X ()X ()X
35•	The previous utterance may have reminded you of the girl's name 'Oda,' in English. Listen again and repeat. ()X ()X ()X
36.	The previous utterance is heard in the following Italian word, that also contains $/N/$. Listen and repeat. ()X ()X ()X
37.	Now repeat the following. ()X ()X ()X
* 38.	How would you ask, 'How is Emilia Segni?' in Italian?
39.	Now repeat the following. ()X ()X ()X
40.	What you have just said is the equivalent of, 'How is Mrs. Segni?' Repeat again, making sure that you pronounce the TONGUE-FLAP of frames No. 34 and No. 35. (Come sta la sig. Segni?)X (Come sta la sig. Segni?)X (Come sta la sig. Segni?)X
41.	Remember that a consonant immediately following sta is strongly pronounced. For example, the /L/ of la. (Come sta la sig. Segni?)X (Come sta la sig. Segni?)X
* 42.	Does the following contain a TONGUE-FLAP? ()X ()X
43.	The previous utterance may have reminded you of something that rhymes with the boy's name 'Jody,' in English. Listen again and repeat. ()X ()X ()X

44.	Now change the stress to the second syllable. ()X ()X ()X
45.	Repeat the following. ()X ()X ()X
46.	Also the following, that contains $/N/$. ()X ()X ()X
47.	Also the following. ()X ()X ()X
48.	Now the following. ()X ()X ()X
49.	Now repeat the following ()X ()X ()X
50.	What you have just said is the equivalent of, 'How is Miss Paglia?' Repeat again, being careful to pronounce the TONGUE-FLAP.
	(Come sta la sig. na Paglia?)X (Come sta la sig. na Paglia?)X (Come sta la sig. na Paglia?)X
	* * * *
51.	How do you say, 'How is Mrs. Segni?' in Italian?
52.	Repeat just the last part of the previous Italian utterance beginning with /O/, remembering to pronounce the TONGUE-FLAP. ()X ()X ()X
53.	If now the /A/ that precedes <u>Segni</u> is so softly pronounced that a listener hardly hears it, one gets the following utterance, still with the TONGUE-FLAP. Repeat. ()X ()X ()X
54.	Repeat the following, that contains another $/N/$. ()X ()X
55•	Now the following. ()X ()X

- 56. Now repeat the following.

 ()X ()X ()X
- 57. What you have just said is the equivalent of, 'How is Mr. Segni?' Repeat again, being very careful to pronounce the TONGUE-FLAP.

(Come sta il sig. Segni?)X (Come sta il sig. Segni?)
(Come sta il sig. Segni?)X

58. Notice that <u>sta</u> plus <u>il</u> are combined into one syllable. Repeat.

(sta_il)X (sta_il)X (sta_il)X

* * * * *

- 59. Now repeat the following sentences.

 (Come sta la sig. Segni?)X (Come sta la sig. Segni?)X

 (Come sta la sig. Paglia?)X(Come sta la sig. Paglia?)X

 (Come sta il sig. Segni?)X (Come sta il sig. Segni?)X
- * 60. You will now be asked the above questions and others like them. Answer by placing the title and name first in your answer, and by using the cues given below. Your response will be confirmed each time.
 - 1. bene
 - 2. benino
 - 3. così così
 - 4. benino
 - 5. non sta bene
 - 6. non sta molto bene
 - 7. bene
 - 8. così così
 - 9. non sta molto bene
 - 10. male

* * * * *

61. If one does not know the name, has forgotten it, or simply does not wish to use it, it may be omitted in sentences like those of frame No. 60. In doing so, however, the man's title occurs with a final /E/ and has the force of the English 'gentleman.' Repeat the following question-answer pairs.

```
(Come sta la sig. a?)X (La sig. a sta bene.)X (Come sta la sig. ?)X (La sig. a sta bene.)X (Come sta il sig.?)X (Il sig. sta bene.)X
```

- *62. You will now hear a short paragraph in Italian, read twice. The paragraph is followed by ten questions. In the spaces below write out complete answers to each question, making the answers longer than just one word. After the ten questions have been read, you will hear the answers that you should have written. Check yourself! NOTE: Have your instructor check the spelling later!
 - 1.
 - 2.
 - 3.
 - 4.
 - 5.
 - 6.
 - 7. 8.
 - 0.
 - 9. 10.

XVI-9

TEST A (answers not recorded)

One word in each of the following sentences begins with a strongly pronounced consonant. Underline each consonant letter that represents such a sound.

- 1) Chi sôgna la campagna?
- 2) Qui c'è il sig. Segni.
- 3) C'è Bianca lì?
- 4) È Luca, no?
- 5) Lì c'è un vaso.
- 6) Sì, c'è un ospedale qui.
- 7) No, non c'è un cestino qui.
- 8) Che cosa fa il sig. Paglia?
- 9) Non fa mai niente.
- 10) La sig. a Segni non sta bene.

TEST B (answers not recorded)

You will hear a short paragraph in Italian, read twice. The paragraph is followed by twelve questions. In the spaces below write out complete answers to each question, making the answers longer than just one word.

1)	 			
3)	 			
4)	 	 		
5)				
6)				
9)				
12)				

TEST C (not recorded)

Translate the following thoughts into Italian as best you can by using only what has been presented so far.

- 1) How is Mr. Jones feeling?
- 2) Doesn't he feel very well?
- 3) Miss Brown is so so. (referring to health)
- 4) Is Amanda all right?
- 5) One can't complain.
- 6) She's feeling pretty well, isn't she?
- 7) How is Mrs. Paglia coming along? (asked of a patient in the hospital)
- 8) The gentleman isn't well.
- 9) What's the young lady's health situation?
- 10) The lady is ill, isn't she?

CLASSROOM ACTIVITY

- 1) Correct test answers.
- 2) Practice reading the Test A sentences, making the one appropriate word in each sentence begin with a strongly pronounced consonant.
- 3) Instructor asks random questions on the paragraph of frame No. 62.
- 4) Instructor asks random questions on the paragraph of Test B.
- 5) Review the THOUGHT TRANSLATION sentences at random from Test C of Units XIV, XV and XVI.

UNIT XVII

- *1. How do you say, 'How is (s)he?' in Italian?
- *2. How do you say, '(S)he is fine! in Italian?
 - 3. Notice that in both the question and the answer referring to the health of a third person, the same word sta occurs. Repeat.

 (Come sta?)X (Sta bene.)X
 - 4. In formal situations in Italian the question <u>Come sta?</u>
 may be used to refer to a person being addressed. Thus, it
 is also an equivalent of, 'How are you?' said to one person.

 * * * * *
 - 5. Study the following question-answer pair:

 Come sta? 'How are you?' Sto bene. 'I'm fine.'
- *6. Is sta found in the answer just given?
- *7. What is in the answer in place of sta?
 - 8. The variation in the forms sta and sto is a type of variation that is very common in Italian. It is a variation that corresponds to a difference in the person being referred to ---- sta refers to either the person being addressed ('you') or a third person ('he' or 'she'), whereas sto refers only to the person saying sto ('I'.). This type of variation is one of the defining characteristics of a large class of words called VERBS.
 - 9. A verb form like <u>sta</u> or <u>sto</u> that shows limitations regarding the person being referred to is called a FINITE VERB.
- 10. It is important to note that if you are asked a question containing a verb form that refers only to a third person, the same verb form may be repeated unchanged in your answer.

Thus:

(question) (answer)

Come sta Amanda? - Sta bene.
Sta bene il sig. Segni? - Sì, sta bene.

- ll. However, a change is required in your answer whenever the verb form in the question refers to the person being addressed ('you') or the person speaking ('I').

 Thus: (question) (answer)

 Come sta? 'How are you?' Sto bene.

 Sto bene? 'Am I well?' Si, sta bene.
- 12. Just as a consonant immediately following the word states is strongly pronounced, so a consonant immediately following the word sto is normally strongly pronounced. Repeat the following, pronouncing a very strong /B/.

 (Come sta?)X (Sto bene.)X

* * * * *

- *13. How do you say, 'How is Mrs. Segni?' in Italian?
- *14. How many words are in the Italian question of frame No. 13?
 - 15. Now listen to the equivalent of, 'How are you, Mrs. Segni?'

 () ()
- *16. How many words are in the Italian question of frame No. 15?
 - 17. In referring to a person being addressed directly, the 1a or the il that normally precedes a title is dropped. Compare the two lists of sentences that follow. In the 'A' group one is talking about someone, in the 'B' group one is referring to the person being addressed.

(Come sta la sig. a Segni?)X (Come sta, sig. a Segni?)X

(Come sta la sig. na Paglia?)X (Come sta, sig. na Paglia?)X

(Come sta il sig. Segni?)X (Come sta, sig. Segni?)X

(Sta bene il sig. Segni?)X (Sta bene, sig. Segni?)X

(Come sta la sig. a?)X (Come sta, sig. a?)X

	(Sta bene la sig. na?)X (Sta bene, sig. na?)X
	(Non sta bene il sig.?)X (Non sta bene, sig.?)X
	(Il sig. Segni sta bɛne?)X (Sig. Segni, sta bɛne?)X
18.	How do you say, 'How is the gentleman': in Italian?
19.	How do you say, 'How are you, sir?'
20.	In referring to a woman it is normal to omit the name, as for example in: Come sta, sig. ? However, a man's last name, if known, should be used unless one wishes to give the force of a very formal 'sir' or 'the gentleman,' as in frames No. 18 and No. 19.
21.	Listen carefully to the following. () () ()
22.	<pre>If someone's last name were 'Ahts,' which of the follow- ing((a) or (b))does this utterance sound like to you? Repeat it!</pre>
23.	Actually, either answer (a) or (b) in the preceding frame is correct since the utterance in question is a rapid pronunciation possible for both (a) and (b). Listen again and repeat. ()X ()X ()X
24.	The utterance you have been hearing contains the TONGUE-FLAP found in 'Betty' and 'Eddie.' ()X ()X ()X
25.	Now repeat the following. ()X ()X ()X
26.	You have now been given the Italian word for 'Thanks' or 'Thank you.' Repeat carefully, noticing that, like bene, this word, too, ends in /E/. ()X ()X ()X XVII-3

27. For the time being we will indicate this word as follows: (g----)X (g----)X

* * * * *

- 28. Now repeat the following.

 ()X ()X ()X
- 29. Now repeat, looking at the actual spelling and noticing that the /L/ is strongly pronounced. This is normal for a consonant immediately following the word e.

 (e Lei?)X (e Lei?)X (e Lei?)X
- JO. Translations for the preceding are:

 and you?!

 and how about you?!
- 31. It is interesting to note that the formal word for 'you,'
 LEI, unlike its English counterpart is normally (though
 not obligatorily) spelled with a capital L, whereas
 English always capitalizes the word 'I.'

* * * * *

- 32. You will now hear a short dialog. Repeat each line, imitating as closely as possible. You should review this frame many times until you feel at ease with each line. Notice particularly that the word g---- is said with a falling intonation!
 - A: Come sta?
 - B: Bene, g----, e Lei?
 - A: Non c'è male, g----.
- 33. Now you are to participate in the preceding conversation, playing the part of (B). Answer as in the dialog. A space is provided for your part. You are to participate three times.
- 34. Now you are to play the part of (A), adding to the rirst line, however, the title with or without the name of the person you are addressing, as indicated below. Try reading your part during the pauses provided on the tape.
 - (1) A: Come sta, sig.^a?
 - B: Bene, g----, e Lei?
 - A: Non c'è male, g----.

	(2) A: Come sta, sig. na? B: Bene, g, e Lei? A: Non c'è male, g (3) A: Come sta, sig. Segni? B: Bene, g, e Lei? A: Non c'è male, g
35•	Again proceed as in the previous frame, this time trying not to read your part, but rather be guided by the cues given below. (1) sig.a (2) sig. (3) sig. Segni
36.	Repeat the following, paying special attention to the
٠٠٠.	TONGUE-FLAP. ()X ()X ()X
37.	Now add /NO/. ()X ()X
* 38.	Which of the following ((a), (b) or (c)) does this utterance sound like to you? Repeat it! ()X ()X ()X (a) !oughta know! (b) !owed a !no!! (c) !Oda, no!
59.	Actually, any of the three answers in the preceding frame is possible since the utterance in question contains the TONGUE-FLAP. ()X ()X ()X
40.	Now try saying the same thing in two syllables, still making the TONGUE-FLAP. ()X ()X ()X
41.	Now, thinking of the sounds in the name 'Joe,' say the following word that rhymes with (). ()X ()X ()X
42.	Now put /BWON) in front of this word. ()X ()X ()X

43.		g that	is	excha	ange	d dui	ring the	uently h dayligh s a leav	t hours	(morn-
								literal		
	Good da	ay. 1	_				•		0 0 0 0 0 0 0 0 0 0	, paz • ,
	() x	() X	()x				

44. For the time being we will indicate this expression as follows:

(B. G.)X (B. G.)X (B. G.)X

(B. G.)X (B. G.)X (B. G.)X

45. Repeat the following, paying special attention to the TONGUE-FLAP.

()X ()X

*46. Which of the following ((a) or (b)) does this utterance sound like to you? Repeat it!

()X ()X ()X

(a) 'Ada'
(b) 'ate a....'

47. Actually, either of the answers in the preceding frame is correct. Repeat.

()X ()X ()X

48. Now put /S/ in front of this utterance, as follows. ()X ()X ()X

49. Now put /BWDNA/ in front of this word.

()X ()X ()X

50. You have now been given the counterpart of B. G. which is heard during the evening or late afternoon hours. Repeat.

()X ()X ()X

51. For the time being we will indicate this expression as follows:

(B. S.)X (B. S.)X (B. S.)X

52. You will now hear four short dialogs. Each line is followed by a pause. Repeat each line, imitating as closely as possible. Remember that the word g---- is to be pronounced with a falling intonation.

- a) Sig. Vegli: B. G., sig. a
 Sig. a Segni: B. G., sig. Vegli. Come sta?
 Sig. Vegli: Sto bene, g----, e Lei?
 Sig. Segni: Non c'è male, g---b) Sig. Segni: B. G., sig. na
- b) Sig. Segni: B. G., sig. "
 Sig. na Paglia: B. G., sig. Segni. Come sta?
 Sig. Segni: Bene, g----, & Lei?
 Sig. na Paglia: Benino, g----.
- c) Sig. Paglia: B. G., sig. E---.
 Sig. E---: B. G., sig. Paglia. Come sta?
 Sig. Paglia: Sto benino, g----, e Lei?
 Sig. E---: Così così, g----.
- d) Sig. a S---: B. S., sig. na
 Sig. na B---: B. S., sig. a Come sta?
 Sig. a S---: Non sto molto bene.
- 53. Now listen to the same dialogs said without pauses between the lines. Do not repeat.
- * 54. Now you will be asked eight questions on the dialogs. In the spaces below write out complete answers to each question according to the information contained in the dialogs. Make your answers longer than just one word and have each one begin with the title and name, where possible. After all the questions have been read, you will hear the answers that you should have written. Check yourself and have the Instructor check the spelling later.

1		 	
2			
3 .			
4.			
 5•			
6.			
7.			
0			

* * * * * * XVII-7 55. Repeat the following question-answer pairs in which both the question and the answer refer to a third person.

Notice that the verb form is the same in both the question and the answer.

```
(question)
(Sta bene?)X 'Is (s)he well?!
(Chiama?)X 'Is (s)he calling?!
(Sì, sta bene.)X
(Sôgna?)X 'Is (s)he dreaming?!
(Sì, sôgna.)X
(Non fa niente?)X 'Isn't (s)he doing (No, non fa anything?!
(È il sig. Segni?)X 'Is it Mr. Segni?!
(Sì, è il sig. Segni.)X
```

56. Now repeat the <u>same questions</u>, this time with the **verb** forms referring to the person being addressed. Repeat the answers here, noticing that the verb form in the answer ends in -o(for one-syllable words) and -o(otherwise). (question)

```
(Sta bene?)X 'Are you well?' (Sì, sto bene.)X
(Chiama?)X 'Are you calling?' (Sì, chiamo.)X
(Sôgna?)X 'Are you dreaming?' (Sì, sôgno.)X
(Non fa niente?)X 'Aren't you doing (No, non faccio anything?' niente.)X
(È il sig. Segni?)X 'Are you Mr. Segni?' (Sì, sôno il sig. Segni.)X
```

- 57. The last two verb forms ending in -o are called IRREGULAR because they do not follow any normal or REGULAR pattern.
- 58. Sometimes some expressions involve other peculiarities.

 Repeat the first question-answer pair referring to a third person and then the same question involving 'you.'

 (question) (answer)

Just learn them as they are given here, remembering that these expressions have a very limited use. The object of the liking here is always some one person or thing! Pronunciation note: the two-word phrases are to be pronunced as one word with the stress falling always on piace!

(Le piace?)X Does she like it him (Sì, le piace.)X her?

(Le piace?)X 'Do you like { it him (Sì, mi piace.)X her?

* 60. Observe the following model.

S: Sta bene? 'Are you well?'

R: Sì, sto bene. 'Yes, I am well.'

As in the model, reply in the affirmative to the questions you will now be asked about yourself. Your answers will be confirmed each time.

- * 61. Now reply in the negative to the following questions about yourself. Your answers will be confirmed each time.
- * 62. Now you will be asked some INFORMATION questions about yourself. Answer each time by using a verb form or verb phrase referring to yourself, together with the cues given below. Your answers will be confirmed each time.
 - 1. (Il sig. Segni)
 - 2. (bene)
 - 3. (nisnte)
 - 4. (Emilio)
 - 5. (l**'I**talia)
 - 6. (l'Italia)

* * * * *

TEST A (answers not recorded)

(similar to frame No. 54)

You will be asked ten questions on the dialogs of frame No. 52. In the spaces below write out complete answers to each question according to the information contained in the dialogs. Make your answers longer than just one word and have each one begin with the title and name, where possible.

1)	
4)	
5)	
6)	

TEST B (answers not recorded)

You will be asked ten questions about yourself. Answer each time by using a verb form or verb phrase referring to yourself, together with the cues given below.

1)	(bεne)
2)	(no)
	(no)
	(sì)
	(sì)
	(niente)
7)	(no)
	(Emilia)
	(sì)
	(ca)

TEST C (not recorded)

In the following blanks put in \underline{la} or \underline{il} where possible or required.

- 1) Come sta, ____ sig. Segni?
- 2) ____ sig. a Jones non sta molto bene.
- 3) Sôno sig. Brown.
- 4) Le piace ____ sig. na White?
- 5) ____ sig. Smith, che cosa fa Emilio?
- 6) 7) ____ sig. Paglia chiama ___ sig. *a Segni.
- 8) B. G. Come sta ____ sig. na?
- 9) Non c'è male, g----, ___ sig. Vegli.
- 10) Bane, g----, e sig. Vegli?

TEST D (answers not recorded)

You will hear ten short utterances. For each utterance check only one of the four letters -- a, b, c, d, according to which best approximates the thought behind the utterance. Do not expect literal translations!

1)	(a) (b) (c) (d)	Good afternoon. How are you? Thank you. Are you ill?	6)	(a) (b) (c) (d)	Does she like it? Do you like them?
2)	(a) (b) (c) (d)	Good morning. Hello! Buenos Aires. I'm well.	7)	(a) (b) (c) (d)	He's around. There he is! It is. It isn't.
3)	(a) (b) (c) (d)	Good evening. Good night. Good! Hi!	8)	(b) (c)	He's not there. He's never in. Not bad. He's not ill.
4)	(a) (b) (c) (d)	Good morning. Thank you. Good night. Good!	9)	(a) (b) (c) (d)	He's not there. He's never in. Not bad. He's not ill.
5)	(a) (b) (c) (d)	How about you? And then? Are you ill? Is it a lei?	10)	(a) (b) (c) (d)	I'm here. There I am! Here he is! There he is!

CLASSROOM ACTIVITY

- 1) Correct test answers.
- 2) Instructor asks random questions on the dialogs of frame No. 52. (See frame No. 54 and Test A questions.)
- 3) Instructor asks students the following questions about themselves.
 - a) B.G. Come sta?
 - b) È il sig. Segni? (or) È la sig. a Segni?
 - c) Sôgna?
 - d) C'é?
 - e) Le piace l'Italia?
 - f) Che cosa fa?
 - g) Chiama?
 - h) Non sta bene?
 - i) Non Le piace Bolôgna?*
 - j) Chiama il sig. Paglia? 'Are you calling Mr. Paglia?'

*When referring to the person addressed, the phrase <u>Le piace</u> often begins with a capital <u>L-.</u> When referring to a third person, it does not.

- Instructor asks students the following questions. Unless clarified otherwise, a question refers to the person being addressed. 'X' is either a third person in the class or someone referred to by a picture. If 'X' is a female, change il sig. accordingly.
 - a) B.G. Come sta?
 - b) E il sig. X?
 - c) Chi & (pointing to X)
 - d) Sôgna? (pointing to X)
 - e) Chiama? (pointing to X)
 - f) E lsi, chiama?
 - g) Che cosa fa?
 - h) E il sig. X?
 - i) C'è il sig. X?
 - j) Gli piace l'Italia? (or, if X is a female) Le piace l'Italia?
 - k) Come sta il sig.X?
 - 1) E Lei?
 - m) C'ε un cestino qui?
 - n) C'è un vaso qui, no?

XVII-14

- o) È qui il sig. X?
 p) Che cos'è questo? (pointing to one's nose)
- q) Non sta bene?

- r) Non Le piace l'Italia?
 s) È un naso questo? (pointing to a tooth)
 t) È un vaso questo? (pointing to one's nose)

UNIT XVIII

- *2. Translate the sentence. ()X
- * 3. Try to remember the spelling of the Italian sentence (). Write the Italian sentence on the following line.
 - 4. The sentence you should have written is: Che cos'è questo?

 Do not be alarmed if you misspelled any of the words. However, look at the correct spelling very carefully.
- * 5. Now how would you say in Italian, 'Who is calling here?'
 - 6. Repeat the Italian. ()X ()X
- * 7. Now try to write the Italian sentence on the following line, being careful of the spelling.
 - 8. The sentence you should have written is: Chi chiama qui?
 Again, do not be alarmed if you misspelled any word. However, look at the correct spelling very carefully.
 - 9. In the two Italian questions you have just heard there are six instances of a sound-type that was first introduced in Unit II, called the UNASPIRATED /K/. Repeat the sentences without putting any puff of air after this sound.

 (Che cos's questo?)X (Che cos's questo?)X (Chi chiama qui?)X
- 10. Now look carefully at the way the /K/ is represented in these two sentences. You should notice three different spellings for this sound-type. What are they?

	examp.	re.							•		•		
		٦ ـ						_			•		
	occur	s main	ıly i	n fo	reign	words	s lik	ce K	Çdak	and	Pakista	ın,	for
11.	The 1	etter	k is	not	norma	ally u	used	in	Itali	an	writing	and	

12. Before the following semivowel /W/, sound-type /K/ is normally represented by the letter \underline{q} . Repeat the following words, looking at the spelling.

(questo)X (questo)X (qui)X

13. Three exceptions to the preceding are:

cusco!cook!cusio!leather!scusla!school!

*14. Looking at the two model sentences of frame No. 9, tell before which letters the symbol ch occurs.

15. Repeat the following words while looking at the spelling.

(che)X (che)X (chi)X (chiama)X (chiama)X

16. In other cases sound-type /k/ is normally represented by the letter c, as in the following word.

(cosa)X (cosa)X

17. A general rule, then, for the spelling representations of the following sound-type /K/ in Italian would be:

1) use \underline{q} before the semivowel /W/;

2) use <u>ch</u> before the letter <u>e</u> or <u>i</u> (conventional Italian spelling);

3) Use c elsewhere.

*18. The following are words you have already had with soundtype /K/. Write the words in Italian repeating each one as you hear it and trying not to pronounce any strong puff of air.

> ()X ()X ()X ()X ()X ()X

> > XVIII-2

) X **)**X X(X(X(**)**X) X)X)X) X)X)X X X names: X)X) X **)**X X()X X(

19. Check yourself. You should have written the following:

chi, cane, come, chimono, consolato, chiama, cono, cosa,

così, chianti, conto, qui, fico, che, fuoco, bosco, questo,

cuoco, cuoio, scuola, Colomba, Bianca, Cleo, Luca, Quinto,

Cola, Nicola, Cloe, Pasquale

If you made any mistakes repeat the exercise

until you are able to spell each word correctly.

*20. Now write the following ten Italian words, repeating each one as you hear it and trying not to pronounce any strong puff of air.

```
captain!
)X
)X
         'kiosk, newsstand'
X(
         'kilogram'
)X
         cube!
         cover, lid (metal or stone)!
)X
)X
         daily newspaper!
         'field'
)X
         'nail'
X(
         'excuse me' (said to one person
)x
                         formally)
)X
         'I opened'
```

XVIII-3

21. Check yourself. You should have written the following: capitano, chiosco, chilo, cubo, chiusino, quotidiano, campo, chiodo, scusi, schiusi

If you made any mistakes repeat the exercise until you are able to spell each word correctly.

* * * * *

- *22. How do you say, 'It's a sweater' in Italian?
- 23. The initial sound-type in the Italian word for 'sweater' may be represented /G/.
- *24. This sound-type also begins the following three given names that you have already had. As you hear each one, say it and then write it in the space provided.

()x ()x ()x

- 25. You should have written: Gosto, Guendalina, Guido.
- *26. So far we have seen that the sound-type /G/ is represented in ordinary Italian spelling by what letter?
 - 27. However, like the sound-type discussed in the first twenty-one frames (/K/), whenever the following sound-type /G/ would occur before the letter e or the letter i, an h is found in the spelling.
 - 28. Repeat the following words while looking at their spelling:

 (ghetto)X (ghetto)X 'ghetto'
 (spaghetti)X (spaghetti)X 'spaghetti'
 (ghigno)X (ghigno)X 'grin'
 (ghiottone)X (ghiottone)X 'glutton'
 - 29. A general rule for the spelling representations of the following sound-type /G/ in Italian is:
 - 1) use gh before the letter e or i (conventional Italian spelling);
 - 2) use g elsewhere.

* 30.	Here	are th	ree ne	w Ital	ian words.	Repeat	each	one	as	you
	hear	it and	write	it in	the space	provided	d.			
		()X		'gas'					
		() X		1 OW 1 1					
		()x		'glove'					

- 31. Check yourself. You should have written the following: gas, gufo, guanto.
- * 32. Now write the following words in Italian, repeating each one as you hear it.

33. Check yourself. You should have written the following: golf, gas, ghetto, gufo, spaghetti, ghigno, guanto, ghiottone, Gosto, Guido, Guendalina.

If you made any mistakes repeat the exercise until you are able to spell each word correctly.

* * * * *

- 34. So far you have had three kinds of INFORMATION QUESTIONS in Italian:

 - 2) questions asking for identification of things

--- che cosa questions;

 35. A fourth kind of information question is the one asking for location. The location interrogative is dove in Italian. Repeat.

(dove)X (dove)X (dove)X

- *36. How do you say, 'Where?' in Italian?
 - 37. When it immediately precedes the verb form $\stackrel{.}{\underline{\epsilon}}$, the word dove loses its last vowel, and the combination is stressed on the ending and is written as follows:

 (dov'\varepsilon)X (dov'\varepsilon)X
- *38. Thus, how do you say, 'Where is Amanda?' in Italian?
- *39. How do you say, ! Where is Bologna?! in Italian?
- *40. How might you translate the following question into English?

 (Dov's un cono?)X (Dov's un cono?)X
- *41. How would you say, Where can one find a captain? in Italian?
 - 42. Notice that regardless of whether one is talking about a person (e.g. Amanda or un capitano), place (e.g. Bolôgna) or thing (e.g. un cono) and regardless of whether it is pre-identified (e.g. Amanda, Bolôgna) or not pre-identified (e.g. un cono, un capitano), the Italian question begins the same way. Repeat the following questions:

(Dov'è Amanda?)X (Dov'è Bolôgna?)X (Dov'è un cono?)X (Dov'è un capitano?)X

- 43. With pre-identified items such as those of the first two questions above one may answer by repeating the name followed by $\dot{\epsilon}$ + the location word or phrase, as follows:

 (Amanda $\dot{\epsilon}$ qui.)X *Amanda is (over) here.*

 (Bolôgna $\dot{\epsilon}$ qui.)X *Bologna is (over) here.*
- *44. Study the following model.

S: Dov's Amanda? Where is Amanda?!

R: Amanda è qui. | Amanda is (over) here.

or Amanda è lì. 'Amanda is (over) there.'

XVIII-6

You will now be asked questions beginning with Dov's. Answer as in the model by repeating the name. Use qui for any name shown here and li for names not shown.

(Colomba, Clso, Luca, Cola, Pasquale, Gosto, Guendalina, Guido, Quinto)

45. The name need not be repeated in the answer, however, and one may say simply,

(È qui.)X

!He is (over) here.!

- * 46. You will now be asked questions as in frame No. 44. Answer without the name, again using qui for the names shown in frame No. 44 and li for names not shown.

 - 48. This construction should not seem strange to you since it appeared before in frame No. 63 of Unit XIII and again in frames No. 47 and No. 48 of Unit XIV. You may want to pause briefly to review the models given in those frames.
- *49. Study the following model.

S: Dov's un cono? 'Where is a cone?'
R: C's un cono qui. 'There is a cone (over) here.'

C'è un cono li. 'There is a cone (over) there.'

You will now be asked questions beginning with Dov's. Answer as in the model by repeating the name. Use qui for any name shown here and li for names not shown. (cane, chimono, cono, chianti, fico, cubo, quotidiano, chiodo, golf, guanto)

50. With non-pre-identified items, if one does not repeat the name of the item, ce n's uno occurs instead of c's un (+ name).

You will now be asked questions as in frame No. 49.
Answer by using ce n'è uno qui 'there's one (over) here'
for the names shown in frame No. 49; use ce n'è uno lì
there's one (over) there' for names not shown.

* * * * *

52. Listen carefully to the way the following English word is pronounced.

(stutter) (stutter)

53. The pronunciation you just heard contains the TONGUE-FLAP introduced in Unit XV. If there were an English word spelled s-t-u-d-d-e-r it could be pronounced exactly the same as s-t-u-t-t-e-r, that is, with the same TONGUE-FLAP. Listen and repeat.

()x ()x ()x

54. Some speakers of English pronounce words ending in -er differently from what you have just heard. Listen and repeat, retaining the TONGUE-FLAP.

()X ()X

55. Now try shifting the stress to the last syllable. Repeat, retaining the TONGUE-FLAP.

()x ()x ()x

56. Now try to say this same utterance so fast that it becomes one syllable. Remember to keep the TONGUE-FLAP.

()X ()X

57. The syllable you have just learned is heard in the Italian phrases for 'on the left' and 'on the right.' For the time being we will abbreviate each phrase here as a s--- and a d--- respectively. Repeat.

(a s---)X (a s---)X (a s---)X (a d---)Y (a d---)X

* * * * *

*58. Using the following cues, ask a <u>Dov's</u> question about the people or things mentioned. Your question will be confirmed on the tape.

(1) Sonia

(2) a dog

(3) a f**i**g

8-IIIVX

- a consulate Egle (6) a glutton (7) a newsstand
- (8) Pasquale (9) Giunio
- (10) a sweater
- (11) Mr. Segni
- (12) a nail
- (13) a cone
- (14) Miss Paglia
- (15) Mrs. Vegli

Repeat this frame until you have mastered the drill!

Study the following model. *****59.

S: Dov's Luca? | Where is Luca?! | R: & a s---. | He is on the left.!

or

È a d----. 'He is on the right.'

Give the appropriate answer to the question you hear according to whether the person's name is to the left or the right of the dividing line below. Your answer will be confirmed each time.

~ ~ ~ ~ ~ ~ ~ ~ ~ ~ ~ ~ ~ ~ ~ ~ ~ ~ ~ ~							
Giovanni	Silvio	${\tt Mr.}$	Segni	Ugo	Beniamino	Miss	Paglia
Tina	Magda	Qui	nto	E lio	Aug ust a	${\tt Mrs.}$	Vegli
Lidia	Fede			Nina Antonio	Bianca		
ε_{va}	Lavinia			Antonio	Giulio		
				• .			•

Repeat this frame until you have mastered the drill!

***** 60. Study the following model.

Doy's un golf? Where is a sweater?

C'è un golf a s---. There is a sweater on the left. R:

C'è un golf a d---. 'There is a sweater on the right.' Give the appropriate answer to the question you hear according to whether the item's name is to the left or the right of the dividing line below. Your answer will be confirmed each time.

nail	fire	kimono	kiosk
cube	woods	sweater	metal lid
cone	captain	glove	ghetto
chianti	field	owl	daily newspaper

Repeat this frame until you have mastered the drill!

***** 61. Study the following model.

S:

Dov's un golf? | Where is a sweater?! Ce n's uno a s---. | There is one on the left.! R:

or

Ce n'à uno a d----. 'There is one on the right.' Answer the questions you hear by using the items mentioned in frame No. 60.

*****62. The following is a drill that uses sentences from frames No. 59 and No. 61. Reply accordingly. Your answer will be confirmed each time.

Giovanni Tina Lidia Eva	Silvio Magda Fede Lavinia	Mr. Qui	_	Ugo Elio Nina Antonio	Beniamino Augusta Bianca Giulio	Miss Mrs.	Paglia Vegli
nail cube cone chianti	fire woods captain field			kimono sweater glove owl	kiosk metal lid ghetto daily news		

Repeat this frame until you have mastered the drill!

*****63. Study the following model.

S: C'è Tina? Is Tina there?!

Sì, è lì a s---. 'Yes, she is there on the left.' R:

orSì, à lì a d---. 'Yes, she is there on the right.' or

'No, she isn't (around). No, non c'ε.

Using the items of frame No. 62, reply accordingly. Your answer will be confirmed each time.

*****64. Study the following model.

S: C'è un chiodo? Is there a nail around?!

Sì, ce n'è uno lì 'Yes, there is one there on the R: a s---. left.

or

Sì, ce n'è uno lì 'Yes, there is one there on the a d----. right. or

INO. I No.

Again using the items of frame No. 62, reply accordingly. Your answer will be confirmed each time.

- *****65. The following is a drill that uses sentences from frames No. 63 and No. 64. Reply accordingly, using the items of frame No. 62. Your answer will be confirmed each time. Repeat this frame until you have mastered the drill!
- *****66. Study the following model, imagining that you are looking at a picture of several people.

S: Chi c'è qui? 'Who is here?' R: C'è Amanda. 'There is Amanda.' S: Dov'è? Where is she?

'She is on the left.' R: È a s---.

or

È a d..... 'She is on the right.' Using the items of frame No. 62 plus the cues below, participate in the conversation illustrated in the model. A space is provided on the tape for each response, which will then be confirmed.

- (1) Silvio
- (2) Mr. Segni
- (3) Tina
- (4) Ugo
- (5) Mrs. Vegli
- (6) Antonio
- (7) Augusta
- (8) Beniamino
- (9) Bianca
- (10)Elio
- (11) Eva
- (12) Fede
- (13) Giovanni
- (14) Giulio
- (15) Lavinia
- (16) Lidia
- (17)Magda
- (18) Nina
- Miss Paglia (19)
- (20)Quinto
- *****67. Study the following model, again imagining that you are looking at a picture.

'What have we here?' S: Che cosa c'è qui? 'There's a nail.' C'È un chiodo. R: Dov'è? È a s----. Where is it? S:

'It's on the left.' R:

orÈ a d----. 'It's on the right.'

XVIII-11

Again using the items of frame No. 62, together with the cues below, participate in the conversation illustrated in the model. A space is provided on the tape for each response, which will then be confirmed.

- (1) sweater
- (2) woods
- (3) captain
- (4) chianti
- (5) cone
- (6) cube
- (7) daily newspaper
- (8) field
- (9) fire
- (10) ghetto
- (11) glove
- (12) kimono
- (13) kiosk
- (14) metal lid
- (15) nail
- (16) owl
- *68. The following is a drill that uses sentences from frames No. 66 and No. 67. Reply accordingly using the items of frame No. 62, together with the cues below. A space is provided on the tape for each response, which will then be confirmed.
 - (1) Antonio
 - (2) Beniamino
 - (3) nail
 - (4) daily newspaper
 - (5) Elio
 - (6) Fede
 - (7) Giovanni
 - (8) kimono
 - (9) Lavinia
 - (10) Magda
 - (11) Nina
 - (12) owl
 - (13) Miss Paglia
 - (14) Quinto
 - (15) Silvio
 - (16) Tina
 - (17) Ugo
 - (18) Mrs. Vegli
 - (19) woods
 - (20) metal lid

XVIII-12

- *69. Now still using sentences from frames No. 66 and No. 67, you are to initiate the conversation and ask either Chi c's qui? according to whether the cue below is the name of a person or a thing, respectively. When you are given the response, ask Dov's? A space is provided on the tape for your utterances, which will always be confirmed. The final response will be in accordance with the items in frame No. 62.
 - (1) Giovanni
 - (2) Lidia
 - (3) Tina -
 - (4) a fire
 - (5) a newsstand
 - (6) a daily newspaper
 - (7) a nail
 - (8) a field
 - (9) Eva
 - (10) an owl
 - (ll) a metal lid
 - (12) Ugo
 - (13) a ghet**t**o
 - (14) Fede
 - (15) a glove
 - (16) Elio
 - (17) Bianca
 - (18) a cone
 - (19) Nina
 - (20) Augusta
 - (21) Mr. Segni
 - (22) a cube
 - (23) Mrs. Vegli
 - (24) a kiosk
 - (25) Miss Paglia

TEST A (answers not recorded)

Write the words you hear as you think they are spelled in Italian. Each word contains either of the following sound-types----/K/ or /G/

1)	
3)	
4)	
5) .	
6)	
7)	
8)	
9)	
10)	
11)	
12)	
13)	
14)	
15)	
16)	
17)	
18)	
19)	
20)	
21)	
22)	
23) .	
24)	
25)	

Example:

TEST B (answers not recorded)

You will hear a statement that is partially garbled. For each statement write in the space provided a complete question that you might ask to find out about the unintelligible portion. Start each question with one of the following question words: Chi? - Che cosa? - Come? - Dove?

		S: R:	Tina è (garbled). Dov'è Tina?
1)_		 	·····
2)_			
4)_	·		
5) _		 	
8)_		 	
9)_			
11)_		 	
12)_			
15)			

TEST C (not recorded)

Translate the following thoughts into Italian as best you can by using only what has been presented so far.

- 1) What are you doing there on the right?
- 2) What is this here on the left?
- 3) What is there here on the left?
- 4) Bologna is situated here.
- 5) A rat is over here.
- 6) Is there one over there?
- 7) Isn't Mr. Jones in?
- 8) What do we have here?
- 9) He doesn't like it there on the right.
- 10) I don't feel well here.
- 11) I'm not doing anything over here.
- 12) Do you see a nail around there?
- 13) Excuse me, sir. Where can I find a newsstand?
- 14) Excuse me. Do you know where Mr. Vegli is?
- 15) You can see her there on the left.
- 16) Isn't she on the right?
- 17) Who is around here?
- 18) I don't know who she is. Do you?
- 19) Who is that? That!s Miss White.
- 20) No, that's not Miss White. There's Miss White!

CLASSROOM ACTIVITY

- 1) Correct test answers.
- 2) Practice reading the correctly-spelled words of Test A.
- 3) The Instructor gives garbled sentences of Test B selected at random and students ask the appropriate questions.
- 4) Review the THOUGHT TRANSLATION sentences of Test C selected at random.
- 5) Using visual aids for the items listed and for people's names, the Instructor asks such questions as:

(for things)	(for people)
Che cos'è questo?	Chi è?
Che cosa c'è qui?*	Chi c¹È qui?*
È un questo?	È ?
Non è un ?	Non è ?
È un , no?	È, no?
C'è un qui? *	C'E qui? *
Dov's un?	Dov 'ε?
	· · · · · · · · · · · · · · · · · · ·

*The word \underline{qui} may be replaced by \underline{li} , and either of these words may be replaced or followed by $\underline{as---}$, a d----.

anglicano bambino capitano cuoco ghiottone italiano pilota posta uomo animale cane elefante gufo lupo	bosco campo chiosco consolato ghetto ospedale ponte pôsto cece chianti fico olio pane uovo	bastone cemento cestino chilo chilo chilo chilo chilo chilo chilo chilo conio cognome cono conto cubo cubo cubo cubo cubo cubo cubo cub	gas ghigno giôgo mese monumento naso nome osso quotidiano sasso sofà vaso voto
topo	vino		

6) Using the same visual aids as in (5), students ask each other the above questions.

XVIII-17

UNIT XIX

- *1. How do you say, 'Is (s)he in' in Italian?
- *2. In answering the preceding question, how do you say, 'Yes, (s)he is' in Italian?
- *3. To what time do the two preceding Italian utterances seem to refer, to past time, present time or future time?
 - 4. Now listen carefully to the following.

 () () ()
 - 5. What you just heard may sound something like the English word 'Cheddar.' Listen again and repeat.

 ()X ()X ()X
 - 6. The utterance you have been hearing contains the TONGUE-FLAP found in 'Betty' and 'Eddie.'
 ()X ()X ()X
 - 7. Actually, this utterance is the counterpart of c'è that refers to past time.

 ()X ()X ()X
- *8. Therefore, if C'\(\hat{\xi}\)? is like the English 'Is (s)he in?' how might the question () be translated into English?
- *9. How do you say, 'Is Tina around?' in Italian?
- *10. Therefore, how do you say, 'Was Tina around?' in Italian?
- *11. In answering the preceding question, how do you say, 'No, she wasn't' in Italian?
- *12. Using the same (), how do you say, 'Who was there?' in Italian?
- *13. In answering the preceding question, how do you say, Luca was there! in Italian?
 - 14. In Unit 15 (specifically, in frames No. 23 through No. 36) the TONGUE-FLAP was discussed as a sound-type frequently heard in COLLOQUIAL American English.

- *15. As was seen in Unit 15, the TONGUE-FLAP in COLLOQUIAL American English occurs in many words spelled with what letters?
- 16. So far in these units, the spelling of Italian words containing the TONGUE-FLAP has been purposely avoided because the TONGUE-FLAP is never represented by the letter t or d in Italian.
- 17. Repeat the following words and phrases that you have had, all of which contain the TONGUE-FLAP.

(sig.)X
(sig.^a)X
(sig.^{na})X
(sig.^{na})X
(B. S.)X
(Bianca B---)X
(Elio E---)X
(Lavinia L---)X
(Nina N---)X
(Dina D---)X

- 18. Repeat again the past counterpart of $c^{\dagger}\dot{\epsilon}$.
- 19. Now say it again, this time looking at the spelling and paying attention to the TONGUE-FLAP.

 (c'sra)X (c'sra)X
- *20. In this utterance what letter do we see representing the TONGUE-FLAP in Italian?
- *21. Because the TONGUE-FLAP is always represented in Italian by the letter <u>r</u>, it should not be difficult for you to do the following exercise. Write the following Italian utterances in their non-abbreviated form in the spaces provided.

(sig.)X ______ (sig.^a)X _____

(sig. ^{na})X
(B. S.)X
(Bianca B)X
(ειίο ε)x
(Lavinia L)X
(Nina N)X
(Dina D)X
(Sonia S)X

22. In the preceding frame you should have written the following: signore, signora, signorina, buona sera, Bianca Beri, Elio Eri, Lavinia Lira, Nina Nera, Dina Dari, Sonia Seiri.

* * * * *

- 23. Now listen to the future counterpart of $c^{\dagger}\dot{\epsilon}$.
- *24. Does this contain the TONGUE-FLAP, too?

 ()X ()X ()X
 - 25. Look at its spelling and repeat.

 (ci sarà)X (ci sarà)X (ci sarà)X
- *26. If C'è? is like the English 'Is (s)he in?' and C'sra is like the English 'Was (s)he in?' how might the question Ci sarà be translated into English?
- *27. How do you say, 'Will Gina be around?' in Italian?
- *28. In answering the preceding question, how do you say, 'No, she won't be' in Italian?
- *29. Using the same ci sarà, how do you say, 'Who will be there?' in Italian?
- *30. In answering the preceding question, how do you say,
 *Nicola will be there! in Italian?

*31. Translate the following, writing in the spaces provided.

32. You should have written:

Ci sarà. C'è C'era.

* * * * *

- 33. Notice that these three utterances may refer to the person addressed ('you') or to a third person ('he' or 'she').
- *34. In Unit XVII you learned how to say, 'I am in' in Italian. What was it?
 - 35. In order to say, 'I was in' and 'I will be in,' change the -a of the ending on the appropriate word to -o and -o, respectively. Thus:

C'ero. 'I was in.'
Ci saro. 'I will be in.'

*36. When a word shows variations in form corresponding to a difference in the person being referred to, as in the two columns below, what is such a word called? (See Unit XVII)

1I1	'you, he, she'	
ci sarò ci sôno	ci sarà c'è	<pre>(for future time) (for present time)</pre>
c'ero	c¹era	(for past time)

37. The differences shown between the forms on the left and those on the right are differences in the PERSON being referred to. Therefore, VERBS in Italian are said to show PERSON variations.

38. The examples you have just seen illustrate that Italian VERBS show another kind of difference --- one that has to do with the time referred to. Therefore, VERBS in Italian are also said to show TENSE variations.

* * * * *

39. Here are three important time words, the words for 'yesterday,' 'today' and 'tomorrow.' Repeat.

*40. One of these three words contains the TONGUE-FLAP. Which is it?

(a)x (b)x (c)x

- *41. Write the Italian word for 'yesterday' in the space below.
 - 42. You should have written isri.
 - 43. Here are the three words for 'yesterday,' 'today' and 'tomorrow,' respectively.

 (isri)X (oggi)X (domani)X
- *44. In Unit XVII you learned the phrase for 'Good Evening.'
 It contains the TONGUE-FLAP, What was the phrase?
- *45. If the word <u>sera</u> is the word for 'evening,' translate isri sera into English.
- *46. Referring to the evening hours, how would you translate 'last night' into Italian?
- *47. And !tomorrow night!?
 - 48. For 'tonight' or 'this evening,' Italians usually say: (stasera)X (stasera)X (stasera)X

* * * * *

- 49. This is the word for 'morning.' Make sure you pronounce the second consonant (/T/) strongly.

 (mattina)X (mattina)X (mattina)X
- *50. How would you say, 'yesterday morning' in Italian?
- *51. What about, !tomorrow morning!?
 - 52. For this morning, Italians usually say: (stamattina)X (stamattina)X (stamattina)X

* * * * *

- 53. Here is the word for 'afternoon.' It contains the tongue-flap.

 (pomeriggio)X (pomeriggio)X (pomeriggio)X
- *54. How would you say, 'yesterday afternoon' in Italian?
- *55. What about, 'tomorrow afternoon'?

* * * * *

- 57. The following is an Italian word for 'now.' Notice how it sounds a little like the colloquial English 'oughta.' (ora)X (ora)X
- 58. The following is the phrase for 'two minutes ago.' Repeat. (due minuti fa)X (due minuti fa)X (due minuti fa)X

* * * * *

59. Here is a recapitulation of the time words and phrases introduced in this Unit so far.

```
(iɛri)X
                   (oggi)X
                                     (domani)X
(iɛri mattina)X
                   (stamattina)X
                                     (domani mattina)X
(isri
                                     (domani
                   (questo
                                        pomeriggio)X
  pomeriggio)X
                      pcmeriggio)X
(iɛri sera)X
                   (stasera)X
                                     (domani sera)X
                   (ora)X
                   (due minuti fa)X
```

* * * * *

XIX-6

60. Look at the following chart and repeat the names shown in each column. Notice that the first column names as well as the very last name all contain the tongue-flap. The pronunciation of the ending of the first three names might remind you of the colloquial English 'oughta.'

sometime	two minutes	now	sometime
yesterday	ago		tomorrow
(Cora)X	(Amanda)X	(Eva)X	(Augusta)X
(Dora)X	(Bianca)X	(Lea)X	(Colomba)X
(Nora)X	(Donata)X	(Pia)X	(Guendalina)X
	(Adolfo)X (Nicola)X (Silvio)X will be used for		
through No.	65 and No. 68	through No. 7	' 1.

*61. Observe the following model:

The only new word in this drill is <u>ma</u>, the word for 'but.' Answer as in (a) or (b) according to whether the person's name is in the 'yesterday' column or the 'two minutes ago' column. Your answer will be confirmed each time. Remember to pronounce the tongue-flap correctly! NOTE: the word <u>ma</u> is followed by a strongly-pronounced consonant!

. 62. Observe the following model:

Answer as in (a) or (b) according to whether the person's name is in the 'now' column or the 'tomorrow' column. Your answer will be confirmed each time. Remember to pronounce the tongue-flap correctly! Note: the words sara and sara are each followed by a strongly-pronounced consonant!

*63. Observe the following model:

Answer as in (a), (b), (c) or (d) according to whether the person's name is in the 'yesterday' column, the 'two minutes ago' column, the 'now' column or the 'tomorrow' column. Your answer will be confirmed each time. Remember to pronounce the tongue-flap correctly!

Repeat this frame as many times as are necessary to master the drill!

*64. Observe the following model:

As before, give the appropriate answer to the questions you hear. Your response will be confirmed each time. Remember to pronounce the tongue-flap correctly! Repeat this frame until you have mastered the drill!

* 65. Observe the following model:

a. {S: C'è Eva? Is Eva in?! R: Sì, c'è ora. Yes, she's in now.! (or)

Answer as in (a) or (b) according to whether the person's name is in the 'now' column or some other column. Your answer will be confirmed each time. Remember to pronounce the tongue-flap correctly!

- * 66. This drill uses the following time phrases:
 - (1) isri mattina (6) stasera
 - (2) isri pomeriggio (7) domani mattina
 - (3) isri sera (8) domani pomeriggio
 - (4) stamattina (9) domani sera
 - (5) questo pomeriggio

Model:

S: Isri mattina? 'Yesterday morning?'
R: No, isri 'No, yesterday afternoon.'
pomeriggio.

You will be asked a question as in the model. Reply by using the time phrase that refers to the next time period. If asked about the <u>last</u> time period (No. 9), reply with the <u>first</u> time period (No. 1). Your answer will be confirmed each time. Remember to pronounce the tongue-flap correctly!

*67. You will now hear a question containing a verb or a time word or phrase. Reply, referring to yourself, by using the appropriate one of the following:

C'ero. Ci sôno. Ci sarò.
Your response will be confirmed each time. Remember to pronounce the tongue-flap correctly!

Repeat this frame until you have mastered the drill!

*68. Study the following model:

a. { S: Dov'è Eva? | Where is Eva?! | She's here.! (or)

(or)
b. { S: Dov'è Cora?
R: Non so dov'è.

| Where is Cora?!
| I don't know where she is.!

XIX-9

The new phrase in this drill is <u>non so</u> 'I don't know.'
Using the chart of frame No. 60, answer as in (a) or (b) according to whether the person's name is in the 'now' column or another column. Your answer will be confirmed each time. Remember to pronounce the tongue-flap correctly! Note: the word <u>so</u> is followed by a strongly-pronounced consonant!

- *69. Study the following model:
 - a. { S: Isri dov'sra Cora? | Where was Cora yesterday?' | She was here. | She was here. | Cor)
 - b. {S: Isri dov'sra Eva? | Where was Eva yesterday?' | R: Non so dov'sra. | I don't know where she was.'

Again using the chart of frame No. 60, answer as in (a) or (b) according to whether the person's name is in the 'yesterday' column or not. Your answer will be confirmed each time. Remember to pronounce the tongue-flap correctly!

- *70. Study the following model:
 - S: Domani dove sarà 'Where will Augusta be tomorrow?'
 Augusta?
 R: Sarà qui. 'She will be here.'
 (or)
 - S: Domani dove sarà 'Where will Eva be tomorrow?'

 Eva?

 R: Non 30 dove sarà. 'I don't know where she will be.'

Again using the chart of frame No. 60, answer as in (a) or (b) according to whether the person's name is in the 'tomorrow' column or not. Your answer will be confirmed each time. Remember to pronounce the tongue-flap correctly!

*71. The following is a combination of the drills of frames No.68, No. 69 and No. 70. Reply accordingly. Your answer will be confirmed each time. Remember to pronounce the tongue-flap correctly!

TEST A (answers not recorded)

You will hear twenty familiar Italian items all of which should be pronounced with the TONGUE-FLAP. <u>Some</u> will be pronounced incorrectly with the consonant sound-type of the English word 'era.' Put a check in the appropriate column according to whether the item is pronounced with the TONGUE-FLAP or not.

	tongue-flap	otner	
1)			
2)			
3) _			
4)			
5)			
8)			
9)			
10)			
11)			
14)			
15)			
16)			
17)			
20)_			

TEST B (answers not recorded)

You will hear four short dialogs in Italian, each followed by five English statements about the dialogs. Put a check in the appropriate column according to whether each statement is <u>true</u> or <u>false</u>.

Dialog I			true	<u>false</u>		
s	tatement	3)				
s	tatement	4)	· · · · · · · · · · · · · · · · · · ·			
S	tatement	5)				
<u>Dialog II</u>						
S	tatement	1)				
s	tatement	2)	· · · · · · · · · · · · · · · · · · ·			
s	tatement	3)			·	
S	tatement	4)	*			
						
Dialog III						
s	tatement	1)				
s	tatement	2)				
s	tatement	3)				
s	tatement	4)				
Dialog IV						
s	tatement	1)		· · · · · · · · · · · · · · · · · · ·	·	·
s	tatement	2)				
ន	tatement	3)				
s	tatement	4)				
	tatement	5)	 			
		3	XIX-12			

TEST C (answers not recorded)

You will hear ten utterances. For each utterance check <u>only</u> <u>one</u> of the four letters -- a, b, c, d, according to which best approximates the thought behind the utterance. Do <u>not</u> expect literal translations!

- 1) (a) Vera isn't well.
 - (b) Vera isn't here.
 - (c) Vera wasn't here.
 - (d) Vera won!t be here.
- 2) (a) I'll be there tomorrow afternoon.
 - (b) He'll be there tomorrow afternoon.
 - (c) She'll be there this afternoon.
 - (d) You were there yesterday afternoon.
- 3) (a) There's a stone here on the left.
 - (b) There's a bone here on the left.
 - (c) A bone was here on the left.
 - (d) A stone was here on the right.
- 4) (a) No one is there.
 - (b) Nothing is there.
 - (c) There won't be anything there.
 - (d) Nothing will be possible.
- 5) (a) It was around, but not here.
 - (b) He was there but he isn't there now.
 - (c) I was there but I wasn't over here.
 - (d) She was in the area, over here.
- 6) (a) I don't know where I'll be tomorrow morning.
 - (b) I can't imagine where he'll be tomorrow morning.
 - (c) I don't have any idea where he'll be tomorrow night.
 - (d) I don't know where he is this morning.
- 7) (a) Elio and I were here yesterday.
 - (b) Last night Elio was around.
 - (c) Elio Eri wasn't here yesterday.
 - (d) Yesterday Elio Eri was present.

- 8) (a) They are having an Anglican come in tomorrow.
 - (b) He's becoming an Anglican tomorrow.
 - (c) The Anglican will be here in the morning.
 - (d) I'll be with an Anglican tomorrow.
- 9) (a) Eddie is with Mr. Jones.
 - (b) Eddie was with Mr. Jones.
 - (c) Where was Mr. Jones yesterday?
 - (d) Where were you yesterday, Mr. Jones?
- 10) (a) There's the lady, but she wasn't there two minutes ago.
 - (b) The gentleman is there now, but he wasn't two minutes ago.
 - (c) The man was there two minutes ago.
 - (d) She wasn't there two minutes ago, but she's there now.

TEST D (not recorded)

Translate the following thoughts into Italian as best you can by using only what has been presented so far.

- 1) Cora was here this morning, wasn't she?
- 2) Two minutes ago I saw a nail over here, but now it's gone.
- 3) Do you see Amanda anywhere around there at this time?
- 4) I won't be coming in tomorrow. I don't feel too well.
- 5) He has already left. Miss Vegli is in, though.
- 6) He's not doing anything right now. How about you?
- 7) Last night you would have found a glutton here.
- 8) Will he be around tonight?
- 9) I don't know where he has gone, but he'll be in this afternoon.
- 10) I don't have any idea where he will be tomorrow night.

 Do you?

CLASSROOM ACTIVITY

- 1) Correct test answers.
- 2) Instructor reads the Test A utterances while students write them. When students are sure of the correct spelling, they read them.
- 3) Review the THOUGHT TRANSLATION sentences of Test D selected at random.
- 4) Students translate orally as best they can (using only what has been presented so far) all the sentences included in Test C except:

No. 4a No. 4d No. 7a No. 8b No. 8c No. 8d No. 9a No. 9b

- 5) Instructor asks students the following questions. Unless clarified otherwise, a question refers to the person being addressed. 'X' is either a third person in the class or someone referred to by a picture. If 'X' is a female, change il sig. accordingly.
 - a) B. G. Come sta?
 - b) Come sta il sig.X?
 - c) Doviè il sig. X ora?
 - d) C'è il sig.X?
 - e) E isri?
 - f) E domani?
 - g) E Lei, ci sarà domani?
 - h) Dove sarà domani?
 - i) Chi c'è a d---?
 - j) È un chiodo questo?
 - k) C'è un chiodo qui?
 - 1) Ce n'è uno qui a s---?
 - m) Le piace il sig.X?
 - n) Le piace Bianca Beri?
 - o) Le piace l'Italia?

- p) Che cosiè questo? (pointing to a family name)
- q) E questo? (pointing to a given name)
- r) Chi &? (pointing to X)
- s) C'era due minuti fa? (pointing to X)
- t) E Lsi, c'sra?
- u) E oggi?
- v) E domani pomeriggio?
- w) Che cosa fa il sig. X? Sôgna?
- x) C'è un cestino a d---?
- y) Non ce n'è uno a s---?
- z) Non sta bene oggi?

UNIT XX

Here are several words and phrases you have already had. Repeat.

(c'è)X
(ce n'è uno)X
(c'era)X
(ci sarà)X
(piace)X
(cece)X
(cemento)X
(cestino)X
(Felice)X
(Cice)X
(Cecè)X

- 2. The preceding utterances have one sound-type in common. This sound-type will be represented here as /C/.
- 3. Notice that in the sample Italian utterances the sound-type /C/ is represented, as is normal in Italian, by the letter c.
- 4. This should not seem strange, since even in English the words 'cello' and 'cellist' which contain the same type of sound are spelled with a c.
- 5. Notice that in the Italian utterances of frame No. 1 the letter <u>c</u> always occurs before the letter <u>e</u> or <u>i</u> (conventional Italian spelling).
- 6. Thus, one should not confuse the conventional spelling representations for

7. But what is the situation before other vowel letters? We already saw in Unit XVIII that the letter <u>c</u> before other vowel letters represents sound-type /K/, as, for example, in the words:

(cane)X (cosa)X (conto)X (cubo)X

8. Because of this, something else is used in normal Italian spelling before letters other than e and i to represent our new sound-type /C/. This 'something else' is the symbol ci. Look at the following words and repeat them, remembering that the letter i represents no vowel sound here but is simply part of the symbol for /C/.

- 9. A general rule, then, for the spelling representations of sound-type /C/ in Italian is:
 - (1) use <u>c</u> before the letter <u>e</u> or <u>i</u> (conventional Italian spelling);
 - (2) use ci elsewhere.
- 10. Exceptions to the preceding rule do exist, but they are rare. In any case, within a word never pronounce a /Y/ or unstressed sound-type No. 3 (/I/) after sound-type /C/, regardless of the spelling. Here are several exceptions to the rule stated in frame No. 9. Repeat carefully!

(cislo)X /CÉLO/ 'sky'
(cisco)X /CÉKO/ 'blind man'
(deficiente)X /DEFICÉNTE/ 'deficient, deficient
one'
(società)X (SOCETÁ/ 'society'
(spscie)X /SPÉCE/ 'kind, sort'

11. Instead of sound-type /C/ between vowel sounds, some speakers, especially Tuscans, pronounce something slightly different. Listen carefully to the following words pronounced first as most Italians pronounce them and secondly as you might hear them from some Italians.

(piace) (piace)
(cece) (cece)
(Felice) (Felice)
(Cice) (Cice)

- 12. Remember that the first pronunciation is the one more commonly heard.
- *13. You will now hear several Italian given names. Repeat each one as you hear it. Some of the names contain one sound-type (that is, /K/) and others contain another sound-type (that is /C/). On the line following each 'X' write one of the following two symbols /K/ or /C/ according to which sound-type the name contains.

)x	((1)
)x	((2)
)x	((3)
)x	((4)
FEMININE)x	((5)
))x	((6)
)x	((7)
)x	((8)
)x	((9)
1)x	((10)
1)x	((11)
)x	((12)
1)x	((13)
)x	((14)
MASCULINE)x	((15)
>)x	((16)
)x	((17)
)x	((18)
)x	((19)
)x /	((20)

14. Check yourself. You should have written /K/ for Nos. 3, 7, 8, 10, 11, 15, 19; for all the rest you should have written /C/.

- *15. Now you will hear the names again. This time repeat each one as you hear it and write the name in the parentheses.
 - 16. Check yourself. You should have written:
 Cecilia, Celeste, Michela, Alice, Licia
 Berenice, Lodovica, Chiara, Bice, Micaela

Michele, Cino, Lucio, Ciro, Lodovico Cesco, Bonifacio, Luciano, Cherubino, Sancio.

If you made any mistakes repeat the exercise until you are able to spell each name correctly.

* * * * *

17. Repeat the following utterances. They should all be familiar to you.

(giôgo)X
(maggio)X
(giugno)X
(negligente)X
(B.G.)X
(Giovanni)X
(Giovanna)X
(Gino)X
(Gina)X
(Edvige)X
(Giulio)X
(Giulia)X

(Giunio)X

- 18. The preceding utterances have one sound-type in common. This sound-type is represented here as /G/.
- 19. Notice that in the sample Italian utterances this sound-type /G is represented, as is normal in Italian, sometimes by the letter g and sometimes by the symbol gi.
- *20. The general rule for the two spelling representations of sound-type /G/ in Italian parallels the rule given for the sound-type (/C/) referred to in frame No. 9. What would it be for /G/?

- 21. Exceptions to the preceding rule do exist but they are rare. In any case, within a word never pronounce a /Y/ or unstressed sound-type No. 3 (/I/) after sound-type /Ğ/, regardless of the spelling. Here is one exception to the rule stated in frame No. 20. Repeat carefully!

 (igisne)X /IGÉNE/ hygiene!
- *22. Here are two Italian given names. The first one is masculine and is also the word for 'hyacinth.' The second is feminine and is also the word for 'joy.' Write the two words in the spaces provided.

 ()X

23. You should have written: Giacinto and Gioia.

)X

24. Paralleling what we saw for /C/ in frame No. 11, instead of sound-type /G/ between vowel sounds, some speakers, especially Tuscans, pronounce something slightly different. Listen carefully to the following words pronounced first as most Italians pronounce them and secondly as you might hear them from some Italians.

- 25. Remember that the first pronunciation is the one more commonly heard.
- *26. You will now hear several Italian given names. Repeat each one as you hear it. Some of the names contain one sound-type (that is /G/) and others contain another sound-type (that is, /G/). On the line following each IXI write one of the following two symbols /G/ or /G/ according to which sound-type the name contains.

	()x	((1)
	()x	((2)
DEMINITALE	 ()x	((3)
FEMININE	()x	((4)
	()x	((5)
	 ()x	((6)

(7)	()x	
(8)	() X	FEMININE
(9)	()x(
(10)	()X	
(11)	()x	\
(12)	()x	
(13)	()x	1
(14)	()x	1
(15)	()x	MASCULINE
(16)	()x	(
(17)	()x	1
(18)	()x	
(19)	()x	1
(20)	()X	1

- 27. Check yourself. You should have written /G/ for Nos. 3, 4, 7, 9, 10, 11, 14, 17, 20; for all the rest you should have written /G/.
- *28. Now you will hear the names again. This time repeat each one as you hear it and write the name in the parentheses.
 - 29. Check yourself. You should have written:
 Gilda, Giselda, Ghita, Olga, Gigi
 Gegia, Gloria, Pelagia, Godiva, Galatea
 Gaetano, Biagio, Vigilio, Guglielmo, Lüigi
 Giuliano, Ughino, Giusto, Genesio, Guelfo

If you made any mistakes repeat the exercise until you are able to spell each name correctly.

* * * * *

30. The following chart shows some common Italian letter combinations that may be troublesome for speakers of English. Repeat the combinations shown on each row after the voice on the tape.

English word to remind you of the sound

sound- type	e	ε	i	a	0	o	<u>u</u>
/K/ chemistry	che	che	chi	ca	co	င၁	cu *
/G/ ghetto	ghe	ghe	ghi	ga	go	go	gu
/c/ <u>c</u> ello	ce (rarely, cie -			cia	cio	cio	ciu
/G/ <u>g</u> em	ge (rarely, gie - *But qu	ge gie) is th			gio ing fo		giu J

- 31. Repeat the familiar name that follows. Remember to pronounce the TONGUE-FLAP correctly.

 (Dina Dari)X (Dina Dari)X (Dina Dari)X
- 32. Now just pronounce the last part, as follows.

 ()X ()X
- 33. Now change the last vowel to /E/.

 ()X ()X ()X
- 34. Now change the <u>first</u> vowel to /E/.

 ()X ()X
- 35. Now change the first vowel to /I/.

 ()X ()X ()X
- 36. Now repeat the utterances of the last three frames. ()X ()X

- 37. Repeat them once more, this time looking at the spelling but remembering to pronounce the TONGUE-FLAP.

 (are)X (ere)X (ire)X
- 38. Now repeat the following word, which is the general word expressing the idea of 'listening.' It contains the TONGUE-FLAP.

 (ascoltare)X (ascoltare)X (ascoltare)X
- *39. How do you say, 'Do you like it?' in Italian?
- * 40. How might you express, 'Does it appeal to you?' in Italian?
- *41. How might you express, 'Do you find it to your liking?' in Italian?
- *42. How do you say, Do you like Italy? in Italian?
- *43. How would you translate, Le piace ascoltare? into English?
- * 44. Answer the preceding question in Italian with the equivalent of, I like to listen.
 - 45. 'I like to see' is expressed in Italian as follows:

 (Mi piace vedere.)X (Mi piace vedere.)X

 (Mi piace vedere.)X
 - 46. I like to understand is expressed in Italian as follows:

 (Mi piace capire.)X

 (Mi piace capire.)X
 - 47. Now repeat.

 (Mi piace ascoltare.)X (Mi piace vedere.)X

 (Mi piace capire.)X
- *48. How would you say, 'Do you like to see?' in Italian?
- *49. How would you say, 'Do you like to understand?' in Italian?
- *50. How would you say, 'Does he like to listen?' in Italian?

- *51. How would you say, 'No, but he likes to understand.' in Italian?
- You will notice that the word we have been using after Le piace, mi piace, gli piace, etc. expresses an idea that in English often comes out as 'to' or '....-ing,' for example, 'to listen' or 'listening,' 'to see' or 'seeing,' 'to understand' or 'understanding.'
- 53. Notice also that the word in Italian ends in -re or, more specifically, in -are, -ere, -ire.

 (ascoltare)X (vedere)X (capire)X
- 54. This word, traditionally called the INFINITIVE, is a verb form that occurs in many constructions in Italian.
- 55. Because Italian verbs show changes such as PERSON and TENSE variations, when speaking of the entire class of related verb forms it has been found convenient to use one verb form to refer to all. This form has traditionally been the INFINITIVE.
- 56. The INFINITIVE, therefore, is the dictionary form of a verb.
- 57. In these units whenever something like the INFINITIVE is used to refer to an entire family of related forms, it will be preceded by { . Thus, sognare (an infinitive) means just the one word sognare, but {sognare refers to the entire family of verb forms meaning 'dream,' such as and including sôgno and sôgna.
- 58. Here are infinitives for the verbs you have already had in previous units.

```
(chiamare)X
                (chiamare)X
                                 'call'
                                 do. make
(fare)X
                (fare)X
                (sognare)X
                                 'dream'
(sognare)X
                                 be! (referring to
(stare)X
                (stare)X
                              health in sentences like:
                              Come sta?, Sto bene.)
                                 'be' (not to be con-
(Essere)X
                (εssere)X
                              fused with stare)
                                 be liked!
                (piacere)X
(piacere)X
                                 !know!
(sapere)X
                (sapere)X
```

59. Sometimes a verb used to express a certain idea always occurs in conjunction with a particle. One such verb you have had is the one you used in utterances like:

C'è Tina, C'era, Ci sarà. The infinitive of this verb is:

(Esserci)X (Esserci)X be around, be in, be there, be here!

60. The following are some new infinitives that you should learn.

```
andare)X
                      (andare)X
                                          Igol
  cominciare)X
                      (cominciare)X
                                          begin, start
  dare)X
                       dare)X
                                          give
  domandare)X
                      (domandare)X
                                          ask, ask for
  (fumare)X
                      (fumare)X
                                          1smoke1
                      (imparare)X
                                          'learn'
  (imparare)X
                      (lavorare)X
                                         IworkI
  (lavorare)X
                                         leat!
  (mangiare)X
                      (mangiare)X
                                          study !
  (studiare)X
                      (studiare)X
                                         'explain'
  (spiegare)X
                      (spiegare)X
-ere
                      (avere)X
                                         !have!
  (avere)X
                      (bere)X
                                         'drink'
  (bere)X
-ire
  (dire)X
                      (dire)X
                                          'say, tell'
  (finire)X
                      (finire)X
                                         'finish, end'
  (sentire)X
                      (sentire)X
                                         'hear'
                                         1 come 1
  (venire)X
                      (venire)X
```

* * * * *

- *61. Now you will be asked the question: Le piace (+ infinitive)? Answer the question with: Sì, mi piace (+ infinitive), while looking at the following English translations as meaning cues. Your response will be confirmed each time.
 - (1) 'calling here'
 - (2) dreaming
 - (3) being well
 - (4) *not doing anything*
 - (5) being here!
 - (6) being liked!

- (7) knowing where he'll be!
- (8) 'listening'
- (9) 'seeing Cecilia'
- (10) 'understanding'
- *c2. You will now be asked the same questions as in frame No. 61. This time cover the English cues and test yourself on the meaning. As you give your response which will be confirmed, think of an English translation and then uncover the appropriate meaning cue. Repeat this frame until you are satisfied that you know the meaning of each utterance!
- *63. Again you will be asked the question: <u>Le piace</u> (+ infinitive)? This time answer the question in the negative with: No, non mi piace (+ infinitive), while looking at the following English translations as meaning cues. Your response will be confirmed each time.
 - (1) going there!
 - (2) starting here!
 - (3) 'not giving anything'
 - (4) 'not asking for anything'
 - (5) smoking!
 - (6) Inot learning anything!
 - (7) working
 - (8) 'eating poorly'
 - (9) 'studying'
 - (10) 'explaining'
- *64. You will now be asked the same questions as in frame No. 63. This time cover the English cues and test yourself on the meaning. As you give your response, which will be confirmed, think of an English translation and then uncover the appropriate meaning cue. Repeat this frame until you are satisfied that you know the meaning of each utterance!
- *65. Now you will be asked the question: Mi piace (+ infinitive)? 'Do I like....?' Answer the question with:

 Sì, Le piace (+ infinitive) 'Yes, you like....!

 while looking at the following English translations as meaning cues. Your response will be confirmed each time.
 - (1) 'not having anything'
 - (2) drinking!
 - (3) inot saying anything!

- (4) lending here!
- (5) 'not hearing anything!
- (6) coming here
- *66. You will now be asked the same questions as in frame No. 65. This time cover the English cues and test yourself on the meaning. As you give your response, which will be confirmed, think of an English translation and then uncover the appropriate meaning cue. Repeat this frame until you are satisfied that you know the meaning of each utterance!
- *67. Study the following model.

 S: È lì Cecilia? 'Is Cecilia (over) there?'

 (cue)....!working! 'Yes, she likes to work

 there.!

 R: Sì, le piace lavorare 'Yes, she likes to work

 lì.

 (or)

 No, non le piace 'No, she doesn't like to

 lavorare lì.

 work there.!

You will now be asked questions about different women, as in the model above. Reply as in the model, by using the cues below. Your response will be confirmed each time.

(1)	sì,		lavorare
, ,	ξÌ,		andare
	Sì,		Essere
	, cV		mangiare
	νο,		bere
· ·	sì,		studiare
, · <i>,</i>	sł,		drinking
1 1	, cV		working!
, - ,	, çV	• • • • •	going!
	Sì,	• • • •	'eating'
•	, cV	• • • •	being!
ו (כוֹ	Va.		Istudving

```
*68.
      Study the following model.
           S: Cino? (or)
                                   'Cino?' (or)
               Cino e Lucio?
                                   'Cino and Lucio?'
      (cue).... working!
                                          he
                                         ) they like(s) to work
           R:
               Si, gli piace
               lavorare li.
                  (or)
                                          he doesn't
               No, non gli piace
                                   No,
                                          they don't like to
               lavorare li.
                                                      work there.
      You will now be asked questions about a man or about
      two people as in the model above. Reply as in the
      model, by using the cues below. Your response will be
      confirmed each time.
      (1)
           Sì, ..... | working!
      (2)
           No, ..... 'going!
           Sì, ..... being!
      (3)
      (4)
           No, .... 'eating'
      (5)
           No, ..... drinking!
           No, .... !studying!
      (6)
      (7)
           Si, ..... drinking!
      (8)
           No, .... being!
      (9)
           Sì, .... 'eating'
           Si, ..... !studying!
     (10)
      11)
           Sį, ..... 'going'
     (12)
           Si, .... working!
*69.
      You have just learned from the previous drill that the
      likes to ..... and 'they like to ..... may be expressed
      in Italian by the same phrase. What is it?
*70.
      Study the following model.
           S: Vi piace lavorare?
                                     Do you like to work?
      (cue)....Si (or) No
               Sì, ci piace
                                     'Yes, we like to work.'
               lavorare.
                 (or)
               No, non ci
                                     'No, we don't like to work.'
               piace lavorare.
      You will now be asked the question: Vi piace (+ infini-
      tive)? used in addressing more than one person. Answer
      the question as in the model, by using the cues below.
      The English translations are provided simply to remind
```

XX-13

time.

you of the meaning. Your response will be confirmed each

(1)	sì,	'listening'
(2)	sì,	'seeing nothing'
(3)	sì,	'understanding'
(4)	No,	eating here!
(5)	No,	drinking here!
(6)	Sì,	doing nothing!
(7)	No,	'starting here'
(8)	No,	ending here
(9)	Sì,	calling!
(10)	No,	smoking here

- *71. If the \underline{vi} in the preceding drill is a plural counterpart of \underline{Le} , what is \underline{ci} the plural counterpart of?
- *72. You will now be asked the same questions as in frame No. 70. This time cover the English cues and test yourself on the meaning. As you give your response, which will be confirmed, think of an English translation and then uncover the appropriate meaning cue. Repeat this frame until you are satisfied that you know the meaning of each utterance!
- *73. Study the following model.
 - S: Che cusa (non) ci 'What do(n't) we like to do?'
 piace fare?
 - (cue)....!work!
 - R: (Non) vi piace 'You (don't) like to work.'
 lavorare.

Reply as in the model by using the cues below. Your response will be confirmed each time.

- (1) dream!
- (2) 'study'
- (3) 'explain'
- (4) go there!
- (5) 'ask'
- (6) Inot give anything!
- (7) learn
- (8) 'not say anything'
- (9) | work |
- (10) 'listen'

Repeat this frame until you are satisfied that you know the meaning of each utterance!

```
Study the following models.
        Mi piace Cecilia. I like Cecilia.
         (or) Cecilia mi
        Chi Le piace? 'Whom do you like?'
        Mi piace Cecilia. I like Cecilia.
             (or)
        Mi piace l'Italia. 'I like Italy.'
         (or) l'Italia mi
        piace.
         Che cosa Le piace? 'What do you like?'
        Mi piace l'Italia. 'I like Italy.'
            (or)
        Mi place lavorare. 'I like to work.'
         Che cosa Le piace 'What do you like to do?'
         fare?
        Mi piace lavorare. I like to work.
```

You will hear a statement about someone liking or not liking (a) a person, (b) a thing or a place, or (c) to do something. Ask the appropriate question as in the models. Your question will be confirmed each time, followed by the final response.

NOTE: If <u>le</u> is in the statement it is to be understood as referring to a third person, 'she'.

TEST A (answers not recorded)

You will hear words that have appeared in this unit. Write them on the appropriate line, being very careful of the spelling.

1)	· · . · . · · · · · · · · · · · · ·	 	 	
2)				
4)				
7)				
8)				
9)				
10)				
12)				
13)				
14)				
15)				
19)				
20)				

TEST B (answers not recorded)

You will hear ten questions in Italian. For each question pick the best response --- a, b, c or d.

- 1) (a) Sì, non mi piace.
 - (b) Sì, non Le piace.
 - (c) No, mi piace.
 - (d) No, non mi piace.
- 2) (a) Il sig. Brown non sta molto bene.
 - (b) Sto così così, g----.
 - (c) Il sig. Brown non mi piace.
 - (d) Sta male.
- 3) (a) Non so dov'sra.
 - (b) Era il sig. Segni.
 - (c) Due minuti fa c'sra il signore.
 - (d) Il signore ε qui a d----.
- 4) (a) Non mi piace l'Italia.
 - (b) Le piace Genssio.
 - (c) Ci piace Gualfo.
 - (d) Ci piace cominciare qui.
- 5) (a) Ci sarò ma non mi piace lavorare qui.
 - (b) Sì, c'è.
 - (c) No, non c'era.
 - (d) No, non c'è male.
- 6) (a) Sì, mi piace ma non fa niente.
 - (b) Sì, mi piace. Non faccio nisnte.
 - (c) No, mi piace e non c'è niente.
 - (d) No, non Le piace e non ci sarò domani.
- 7) (a) Sì, dov'è un cestino?
 - (b) Sì, c'era un cestino.
 - (c) Sì, ma non ci sarà domani.
 - (d) Sì, isri pomeriggio.
- 8) (a) Chiamo Vigilio.
 - (b) Sôgna.
 - (c) Chiama qui a d----.
 - (d) Gli piace chiamare.

- 9)
- (a) Sì, non sta bene ora.
 (b) No, non chiamo.
 (c) No, c'è un cemento qui.
 (d) Sì, ma non fa niente.
- (a) Sì, mi piace bere qui.(b) Non mi piace spiegare.(c) Non gli piace domandare.(d) Non Le piace fumare. 10)

TEST C (answers not recorded)

You will hear ten utterances. For each utterance check <u>only</u> <u>one</u> of the four letters --- a, b, c, d, according to which best approximates the thought behind the utterance. Do <u>not</u> expect literal translations!

- 1) (a) Is he there now?
 - (b) It is. Is it Cora?
 - (c) Is there a chick-pea now?
 - (d) Is Cece there now?
- 2) (a) Gioia doesn't like him.
 - (b) He doesn't like Gioia.
 - (c) She doesn't like Gioia.
 - (d) Gioia doesn't like them.
- 3) (a) She doesn't like anything.
 - (b) Do you like not knowing anything?
 - (c) Does she like not drinking anything?
 - (d) She doesn't like not knowing anything.
- 4) (a) What is it that you don't like to explain?
 - (b) Whom don't you like to listen to?
 - (c) What doesn't she want to say?
 - (d) Who doesn't like to explain it?
- 5) (a) I'm interested in working, but not there.
 - (b) I like to work, but I want to work there.
 - (c) I don't like to work here although I like working.
 - (d) I'd like to work, but never over there.
- 6) (a) I don't know if you like to study.
 - (b) Not so! Where do you like to study?
 - (c) I have no idea where you like to study.
 - (d) You don't know where I like to study.
- 7) (a) We enjoy being liked.
 - (b) He likes us.
 - (c) He is liked there.
 - (d) We are liked here.

- 8) (a) He'd like to be there in the afternoon.
 - (b) You'll see a chick-pea tomorrow afternoon.
 - (c) Tomorrow evening heill be there as he is now.
 - (d) Cice will be around tomorrow afternoon.
- 9) (a) He was there before, he is there now and he'll be there in the future.
 - (b) Cece will be there as he was before.
 - (c) Sarah was there with a chick-pea.
 - (d) It was, it is and it will always be.
- 10) (a) It's around on the left now.
 - (b) Cecilia is on the left now.
 - (c) On the left is a chick-pea.
 - (d) Now there is Cece on the left.

TEST D (not recorded)

Translated the following thoughts into Italian by using only what has been presented so far.

- 1) I like to dream.
- 2) I don't like being sick.
- 3) Do you like calling Olga? (singular)
- 4) Don't you like to listen? (singular)
- 5) You like doing nothing, don't you? (singular)
- 6) He likes being where he is now.
- 7) She likes being liked.
- 8) She doesn't like to see Cino.
- 9) He doesn't like not knowing anything.
- 10) She enjoys eating.
- 11) Does she like to drink?
- 12) We don't like not understanding anything.
- 13) We don't like to work.
- 14) We take pleasure out of coming here.
- 15) You mean you don't like to study? (plural)
- 16) What do you like to smoke? (plural)
- 17) What don't you like to explain? (plural)
- 18) Do you like to go there? (plural)
- 19) They don't like to start over there.
- 20) They like to ask.
- 21) Do they like not having anything?
- 22) Do they like not saying anything?
- 23) He likes not giving anything.
- 24) He doesn't like to give anything.
- 25) He doesn't like to give nothing.

TEST E (not recorded)

Translate the following thoughts into Italian by using only what has been presented so far.

- 1) A donkey is on the right. Do you like it? (addressing one person)
- 2) There's a blind man here on the left.
- 3) What aren't you interested in doing, miss?
- 4) Do you get any pleasure out of smoking? (addressing three people)
- 5) We like her, but she's never around.
- 6) Nothing suits them.
- 7) Last night they saw him in the area, but today he's missing.
- 8) There's one over there, but he doesn't care for it.
- 9) I like Gloria, but I don't know where she is right now.
- 10) They don't like to work, but they like the country.*

*as opposed to 'the city.'

CLASSROOM ACTIVITY

- 1) Correct test answers.
- 2) Practice reading the Test A items.
- 3) Students translate orally as best they can (using only what has been presented so far) all the sentences included in Test C except:

Nos. 2a, 2d, 4d, 5b, 5d, 6a, 7b, 7d, 8a, 8b, 8c, 9b, 9c, 9d

- 4) Review the THOUGHT TRANSLATION sentences selected at random from TEST C of Units 14, 15, 16, and 18, TEST D of Units 19 and 20, and TEST E of this Unit.
- 5) Review the drill of frame No. 74.
- 6) Question-answer session with <u>piacere</u>, indicating who and what is meant by gesture. and using the following items:

Nouns Infinitives and Infinitive Phrases andare li names of people names of cities cominciare qui l'Italia dare l'olio domandare la campagna fumare la Campania imparare lavorare mangiare studiare spiegare non avere niente bere non dire niente finire qui non sentire niente venire qui sognare stare bene non fare niente ascoltare

examples:

(a) Le piace andare lì (pointing to a place on the map)? (answer) - Sì, mi piace andare lì. (or)

piacere

non sapere niente

No, non mi piace andare lì.

NOTE: The instructor may ask students the questions or students may ask each other the questions.

RECAPITULATION (Units XVI - XX)

SOUND-TYPES			
Sound-types	written symbols	as in:	<u>Unit</u>
/ K/	<pre>q [before /W/] ch [before ɛ,e,i] c [elsewhere]</pre>	qui <u>che, chi</u> <u>cane, cosa, cubo</u>	XVIII
/G/	gh [before &,e,i] g [elsewhere]	ghetto, ghigno gas, golf, Guido	
/R/	r	c's <u>r</u> o, is <u>r</u> i	XIX.
/č/	c [before &,e,i] ci [elsewhere]	ciuco, cece, ciancia, ciocia, ciuco	XX
/Ğ/	g [before ε,e,i] gi [elsewhere]	Edvige, <u>G</u> ina <u>Giacinto</u> , <u>Gi</u> oia, <u>gi</u> ugno	ХХ

GREETINGS (Unit XVII)

Buon giorno -- used during the daylight hours (morning or afternoon) as a greeting or a leave-taking expression.

Buona sera -- used during the evening or late afternoon hours as a greeting or a leave-taking expression.

TITLES IN DIRECT ADDRESS OR NOT (Unit XVII)

direct address	<u>other</u>
signore 'sir'	il signore
signora 'madam'	<u>la signora</u>
signorina 'miss'	la signorina
signor Segni Mr. Segni	il signor Segni
signora Segni Mrs. Segni	la signora Segni
signorina Segni Miss Segni	<u>la signorina Segni</u>

RECAP. (XVI-XX) 1

PERSON DIFFERENCES (Unit XIX)

Differences between forms like sarà and sarà, ero and era.

TENSE DIFFERENCES (Unit XIX)

Differences between forms like saro and ero, è and era.

VERB (Units XVII and XIX)

A class of forms most of which show variation for PERSON and TENSE. For example: Essere, sôno, Ero, È, sarà.

FINITE VERB FORM (Unit XVII)

A verb form that shows limitations regarding the person being referred to. For example: sôno, ɛro, ɛ̂, sarà.

INFINITIVE (Unit XX)

The dictionary form of a verb, used as the name of an entire family of related verb forms. For example, the INFINITIVE form <u>essere</u>, when written <u>essere</u>, refers to the entire family of verb forms meaning to be, such as and including sôno, ero, è, and sarà.

'LIKING TO DO SOMETHING' (Unit XX)

Mi piace lavorare.	I like to work.
Le piace lavorare.	'You [sg.] like to work.' or 'She likes to work.'
Gli piace lavorare.	He likes to work. or They like to work.
Ci piace lavorare.	We like to work.
Vi piace lavorare.	You [pl.] like to work.
Non mi piace lavorare.	I don't like to work.
Non Le piace lavorare.	You [sg.] don't like to work.
Non le piace lavorare.	She doesn't like to work.
Non gli piace lavorare.	He doesn't like to work. or They don't like to work.
Non ci piace lavorare.	We don't like to work.
Non vi piace lavorare.	'You [pl.] don't like to work.

RECAP. (XVI-XX) 2

HEALTH SENTENCES (UNIT XVI)

AFFIRMATIVE STATEMENTS	VERIFICATION QUESTIONS	NEGATIVE STATEMENTS	YES-NO QUESTIONS	INFORMATION QUESTIONS
Amanda sta bene.	Amanda sta bene,	Amanda non sta (molto) bene.	(Non) sta b∈ne Amanda?	Come sta Amanda?
Amanda is well.	Amanda is well, isn't she?	'Amanda is not (very) well.	'Is(n't) Amanda well?'	How is Amanda?

LOCATION SENTENCES (UNIT XVIII)

AFFIRMATIVE STATEMENTS

C'è un cono qui.

There's a cone here.

Ce n'è uno qui.

There's one here.

Amanda È qui.

'Amanda is here.'

È qui.

'(S)he is here.

INFORMATION QUESTIONS

 ∞

RECAP.

Dov'è un cono?

Where is a cone?

Dov's Amanda?

Where is Amanda?

UNIT XXI

- *1. What did we call the consonant sound-type that occurs in the following?

 () ()
- *2. How is the tongue-flap represented in normal Italian spelling?
- *3. Is the following statement true or false?

 'In American English the letter <u>r</u> normally does not stand for a tongue-flap, but often, between vowels, the tongue-flap is heard in words spelled with <u>t</u> or d.'
- 4. The following English utterances may all be pronounced with a tongue-flap, and they usually are by many speakers of American English. Reading across each row, listen carefully to each item and imitate the pronunciation carefully, being sure to pronounce a tongue-flap in each one. The Italian sound-types indicated are only close approximations.
 - NOTES: (a) Underlined letters are not to represent any sound for purposes of this drill.
 - (b) 'N.E.' means that a New England type of pronunciation is called for.
 - (c) For the third column pronounce the items of the second column with , E/ in place of /I/.
 - (d) For the last column use final /U/ instead of the final vowel + /1/.

/E/ - /A/ (Etta)X	/E/ - /I/ (Betty)X	/ε/ - /Ε/	/E/ - /0/ (ghetto)X	/E/ - /U/ (sett <u>l</u> e)X
(Nedda)X	(Eddie)X			
/E/ - /A/ (Ada)X (waite <u>r</u>)X	/E/ - /I/ (eighty)X (Sadie)X	/E/ - /E/	/E/ - /O/ (Nato)X (<u>to</u> mato)X	/E/ - /U/ (lad <u>l</u> e)X
/I/ - /A/ (Lita)X (seate <u>r</u>)X	/I/ - /I/ (meaty)X (n ee dy)X	/I/ - /E/	/I/ - /0/ (Mito)X (Seato)X	/I/ - /U/ (need <u>l</u> e)X
/D/ - /A/ (oughta)X	/D/ - /I/ (naughty)X	/D/ - /E/	/D/ - /O/ (auto)X	/C/ - /U/ N.E. (mode <u>l</u>)X
/0/ - /A/ (quota)X	/0/ - /I/ (Jody)X	/O/ - /E/	/0/ - /0/ (moto)X	/0/ - /U/ (moda <u>l</u>)X
/U/ - /A/ (<u>barra</u> cuda)X (suito <u>r</u>)X	/U/ - /I/ (booty)X (duty)X	/U/ - /E/	/U/ - /O/ (Pluto)X	/U/ - /U/ (nood <u>l</u> e)X

5. The English utterances on the preceding page, when pronounced as they were with a tongue-flap, would probably be represented as follows by a native speaker of Italian. Reading across each row, look at the items and repeat after the voice on the tape, always bearing in mind that the letter <u>r</u> represents a tongue-flap.

XXI-2

/E/ - /A/	/E/ - /I/	/E/ - /O/	/E/ - /U/
(era)X (uera)X	(eri)X (seri)X	(nero)X (mero)X	(leru)X
/I/ - /A/ (lira)X (sira)X	/I/ - /I/ (miri)X (niri)X	/I/ - /0/ (miro)X (siro)X	/I/ - /U/ (niru)X
/D/ - /A/ (ora)X	/3/ - /I/ (nori)X	/D/ - /O/ (pro)X	/ɔ/ - /U/ (mɔru)X
/0/ - /A/ (quora)X	/0/ - /I/ (giori)X	/0/ - /0/ (moro)X	/0/ - /U/ (moru)X
/U/ - /A/ (ura)X (sura)X	/U/ - /I/ (buri)X (duri)X	/U/ - /O/ (pluro)X	/U/ - /U/ (nuru)X

- 6. The items of frame no. 5 were all pronounced with the stress on the first vowel. Repeat them, this time stressing the last vowel.
- 7. Once you can pronounce these items using a tongue-flap, you should not find it difficult to produce the tongue-flap in all of the following combinations. Reading across each row, look at the spelling and repeat carefully. The underlined yowel letter indicates the yowel that is to be stressed!

(<u>a</u> ra)X	(<u>a</u> ri)X	(<u>a</u> re)X	(<u>a</u> ro)X	(<u>a</u> ru)X
(ar <u>a</u>)X	(ar <u>i</u>)X	(ar <u>e</u>)X	(ar <u>o</u>)X	(ar <u>u</u>)X
		(ar <u>€</u>)X	(ar <u>o</u>)X	
(<u>ε</u> ra)Χ	(<u>€</u> ri)X	(<u>ε</u> re)X	(<u>ε</u> ro)X	(<u>∈</u> ru)X
(<u>e</u> ra)X	(<u>e</u> ri)X	(<u>e</u> re)X	(<u>e</u> ro)X	(<u>e</u> ru)X
(er <u>a</u>)X	(er <u>i</u>)X	(er <u>e</u>)X	(er <u>o</u>)X	(er <u>u</u>)X
		(er <u>€</u>)X	(er <u>ə</u>)X	

(<u>i</u> ra)X (ir <u>a</u>)X	(<u>i</u> ri)X (ir <u>i</u>)X	(<u>i</u> re)X (ir <u>e</u>)X (ir <u>ε</u>)X	(<u>i</u> ro)X (ir <u>o</u>)X (ir <u>o</u>)X	(<u>i</u> ru)X (ir <u>u</u>)X
(<u>o</u> ra)X	(<u>ə</u> ri)X	(<u>ɔ</u> re)X	(<u>ə</u> ro)X	(<u>ə</u> ru)X
(<u>o</u> ra)X (or <u>a</u>)X	(<u>o</u> ri)X (or <u>i</u>)X	(<u>o</u> re)X (or <u>e</u>)X (or <u>e</u>)X	(<u>o</u> ro)X (or <u>o</u>)X (or <u>o</u>)X	(<u>o</u> ru)X (or <u>u</u>)X
(<u>u</u> ra)X (ur <u>a</u>)X	(<u>u</u> ri)X (ur <u>i</u>)X	(<u>u</u> re)X (ur <u>e</u>)X (ur <u>ε</u>)X	(<u>u</u> ro)X (ur <u>o</u>)X (ur <u>o</u>)	(<u>u</u> ru)X (ur <u>u</u>)X

8.	Listen	to	the	following	Italian	word.
	()	()	

9. Notice how this word sounds a little like what a Southern American named Eddie Cano might say in introducing himself. Repeat.

()X ()X

Actually, what has just been presented is the Italian word used to refer to an American man or boy. Repeat once more.

()X ()X

11. Now repeat while looking at the actual spelling but remembering the pronunciation hint given in frame no. 9.

(americano)X (americano)X

* * * * *

12. Repeat the following utterances, stressing the last vowel each time.

(ara)X (ari)X (are)X (are)X (aro)X (aro)X (aru)X

Now try to pronounce these items while omitting the first syllable. You might try thinking of the initial /A/ but either not pronouncing it at all or pronouncing it so softly that only you can hear it.

14. What you have been trying to pronounce is the tongue-flap that begins a syllable. Actually, what to an Italian sounds like a syllable-initial tongue-flap can be heard in American English. The utterances you just repeated in frame no. 13 are approximately represented in column A as English phrases, and in column B they are represented as Italian syllables. Repeat them again!

A (English)	B (Italian)		
at 'Ah'	ra	() X
at 'Ee'	ri	() X
at 'A'	re	() X
at 'Eh'	rε	() X
at 10h1	ro	() X
at 'Aw'	rə	() X
at 1001	ru	() X

- 15. Although the pronunciation of this consonant in syllable-initial position may vary among Italians, what you have just heard appears to be most common, that is, a single tongue-flap. Repeat the following, noticing how what you hear might be approximately represented in American English as 'at Oma,' but that the Italian ear hears the Italian name of the capital of Italy, Roma.

 ()X ()X
- 16. Now repeat the following given names that begin with the tongue-flap.

(Renato)X (Rico)X (Rinaldo)X (Rodolfo)X (Rolando)X (Romso)X

- 17. Repeat the following utterance that contains two tongue-flaps.

 (arari)X (arari)X (arari)X
- 18. Now try omitting the middle vowel, reducing the utterance to two syllables.

 (ar-ri)X (ar-ri)X
- 19. If you find it hard to make two successive tongue-flaps, practice by saying the utterance of frame no. 17 rapidly several times. Repeat!

 (arri)X (arri)X (arri)X (arri)X (arri)X
- 20. When two or more tongue-flaps occur successively as in arri, the result is referred to as a 'trill.'
- *21. What do two or more successive tongue-flaps constitute?
- 22. The following is the word used to indicate that something or someone other than the speaker is arriving. Repeat.

 (arriva)X (arriva)X
- *23. Does this word contain a single tongue-flap or a trill?
- *24. How is the tongue-flap represented in Italian spelling?
- *25. How is the trill represented between vowels within a word?
- *26. Putting the name at the end of the question, as is normal in Italian questions, how would you ask, 'Is Rachele arriving?' in Italian?
- *27. How do you think you would say, 'I'm arriving now' in Italian?
- 28. Listen carefully to the following question-answer pair:

 Chi è? È Rosa.

 Who is { it?! | she?! !It!s Rosa.!

* * * * *

XXI-6

- *29. Does the previous response contain a flap or a trill?
 Listen again and repeat.
 (È Rosa.)X (È Rosa.)X
 - 30. The previous frame illustrates that words that normally begin with a tongue-flap (such as Rosa) are pronounced with an initial trill after certain words, many of which are one-syllable words (such as: ɛ, c'ɛ, chi, qui, lì, sì, no)
 - 31. You may remember that after such words a following consonant is normally strongly pronounced. See RECAP. (I-X) 2.
 - 32. Repeat the following.

FLAP	TRILL
(Rachɛle)X	(È Rachεle.) Χ
(Regina)X	(È Regina.)X
(Renata)X	(È Renata.)X
(Rina)X	(È Rina.)X
(Rita)X	(È Rita.) X
(Rosa)X	(È Rosa.)X
(Rosina)X	(È Rosina.)X
(Renato)X	(È Renato.)X
(Rico)X	(È Rico.)X
(Rinaldo)X	(È Rinaldo.)X
(Rodolfo)X	(È Rodolfo.)X
(Rolando)X	(È Rolando.)X
(Romeo)X	(È Rom≅၀.)X

- 33. Here is another one-syllable word after which a following consonant is normally strongly pronounced --- a. Hence, after a, words that usually begin with a tongue-flap are normally pronounced with a trill. The word a followed by the name of a city or town indicates 'movement to' or 'location in or at.'
 - (a)X (a)X (a)X
- Thus, the Italian equivalent of to Riva (a city in Northern Italy) sounds like <u>arriva</u>. Repeat.

 (a Riva)X (a Riva)X

- *35. How do you say 'in Rome' in Italian?
- * 36. How do you say, 'He's arriving in Rome' in Italian?
 - 37. The word <u>ad</u> is frequently found instead of <u>a</u> whenever the following word begins with the vowel /A/.
- * 38. Therefore, how would you say 'in Ancona' in Italian?

* * * * *

- 39. Not all one-syllable words are followed by a strongly pronounced consonant, however, and after the word di, for example, a tongue-flap (and not a trill) is normal. Repeat. (di Roma)X (di Roma)X
- 40. When followed by the name of a city, the word di indicates origin. Hence, di Roma means 'originating in Rome,' 'born in Rome.'
- * 41. How do you say, 'He's a native of Rome' in Italian?
- *42. What is the Italian equivalent of, 'I'm from Rio,' meaning,
 'I was born and raised in Rio!?

* * * * *

43. So far you have heard the following verb forms used in referring to present time. For this reason such verb forms may be called PRESENT TENSE examples. Repeat.

referring to the speaker	referring to a thing or a person other than the speaker
(chiamo)X	(chiama)X
(sôgno)X	(sôgna)X
(faccio)X	(fa)X
(sto)X	(sta)X
(sôno)X	(ε̂)x
(ci sôno)X	(c¹è)X
(arrivo)X	(arriva)X

44. The PRESENT TENSE has various meanings, the most important of which is 'something in progress or in existence at the time of utterance.'

- 45. This 'something' may be a single, durative event, as in:

 (Chiama ora.)X

 (Sôgna ora.)X

 (She is dreaming now.'

 (Non fa niente ora.)X

 (She is not doing anything now.'

 (Sta bene ora.)X

 (She is fine now.'

 (E qui ora.)X

 (She is here now.'

 (C'è ora.)X

 (She is faround now.'
- 46. The events mentioned in the preceding frame are 'durative' because the <u>beginning</u> and the <u>end</u> of each event are separated by a duration of time.
- 47. With certain other verbs, however, the <u>beginning</u> and the <u>end</u> of the event referred to are <u>not</u> separated, but simultaneous. Such verbs are said to refer to 'punctual' rather than 'durative' events.
- 48. Thus, an 'arrival' is punctual, whereas events like 'eating' and 'sleeping' are durative.
- 49. When we say, 'The train is arriving now,' the 'now' is not referring to an intermediate point between the beginning and the end of the arrival, since an arrival, by definition, is punctual and can have no intermediate point.
- 50. What we are referring to when we say, 'The train is arriving now,' however, is an intermediate point of the events leading to the actual arrival. Thus, the idea contained in the sentence is similar to the idea behind, 'The train is about to arrive.'
- 51. With such 'punctual' verbs the 'something' referred to in frame no. 44 is the events leading to the punctual act, as in:

 (Arriva ora.)X

 (S)he is arriving now.
- *52. Does the verb 'begin' express a durative or a punctual idea?
- *53. What about the verb 'work'?
- *54. And the verb 'write'?
- *55. And the verb 'leave'?
- *56. And the verb 'walk'?

The 'something' referred to in frame no. 44 may also be a 57. series consisting of the repetition of an event, as in: (Chiama ogni sera.)X '(S)he calls every evening. '(S)he dreams often. (Sôgna spesso.)X 'What (kind of work) does (Che cosa fa?)X (s)he do?! (Sta male ogni mattina.) X (S)he is sick every morning. (È qui ogni pomeriggio.)X '(S)he is here every afternoon. 1 (S)he is often around. (C'è spesso.)X (Arriva spesso con Rosa.)X'(S)he often arrives with Rosa. (Sôgna molto.)X '(S)he dreams a lot.' A fourth 'something' referred to in frame no. 44 is a plan 58. or schedule for something (most usually a punctual act) to happen in the future (especially in the immediate future). The emphasis is on the fact that it is planned or scheduled. For example: I am arriving tomorrow night. 'I arrive tomorrow night.' (Arrivo domani sera.)X

(Arrivo domani sera.)X

I am going to arrive tomorrow night.

I am planning on arriving
tomorrow night.

I am due to arrive tomorrow

- 'I am scheduled to arrive tomorrow night.

(Quando arriva Rico?)X When is Rico due to arrive?

You will now be given some English sentences. For each *****59. one put a check under the appropriate heading, according to the reference being made. Take a moment to study the four headings very carefully before beginning!

- 1) He's going tomorrow.
- 2) The play is starting.
- 3) He always gives money.
- 4) They are already asking him.
- 5) He's smoking in the next room.
- 6) He's smoking a lot these days.
- 7) He learns very fast.
- 8) He's working at this very moment.
- 9) He's working hard nowadays.
- 10) He's working tomorrow.
- 11) We eat soon.
- 12) They never study.
- 13) He's still explaining it.
- 14) We have it now.
- 15) He's been drinking wine for years.
- 16) I'll tell him next week.
- 17) The party is ending now.
- 18) The party is ending soon.
- 19) I don't hear you.
- 20) The bus is coming.

- *60. Study the following model. (a single, durative event in progress)
 - S: Che cosa fa Rachele? 'What is Rachele doing? Is Fuma? she smoking?'
 - R: Sì, fuma. Yes, she's smoking.

You will be asked some questions. Answer according to the model, while looking at the following English translations as meaning cues. Your response will be confirmed each time.

- (1) 'learning'
- (2) working
- (3) 'eating'
- (4) studying!
- (5) 'explaining'
- (6) dreaming!
- (7) calling!
- (8) 'asking'
- (9) smoking
- (10) 'listening'
- *61. Study the following model. (a single, durative event in progress)
 - S: Che cosa fa Rachele? | What is Rachele doing? | She smoking?!
 - R: No, non fuma. 'No, she's not smoking.'

Answer according to the model, while looking at the following English translations as meaning cues. Your response will be confirmed each time.

- (1) 'asking'
- (2) calling!
- (3) 'dreaming'
- (4) 'eating'
- (5) *explaining*
- (6) | learning |
- (7) 'smoking'
- (8) 'studying'
- (9) working!
- (10) 'listening'

- *62. Study the following model. (a series consisting of the repetition of an event)
 - S: Che cosa fa li Rachele? What does Rachele do there?!
 - R: Lavora 11.

Answer the questions, using the following English translations as meaning cues. Your response will be confirmed each time.

- (1) 'works'
- (2) leats!
- (3) 'studies'
- (4) does nothing!
- 63. Study the following model.

(a series)

S: Chiama spesso? Does (s)he call often?

R: Sì, chiama ogni mattina. 'Yes, (s)he calls every morning.'

Answer the questions according to the model, using the following English translations as meaning cues for the end of the sentence. Remember that two unstressed vowels coming together normally form one syllable. (See Unit 13, Frame 55). Your response will be confirmed each time.

- (1) 'every morning'
- (2) 'every afternoon'
- (3) 'every evening'
- (4) 'every afternoon'
- (5) 'every night'
- (6) |often|
- (7) 'frequently'
- (8) 'every morning'
- (9) on frequent occasions
- (10) 'every night'
- *64. Study the following model. (a series)
 - S: Chiama spesso qui? Does (s)he call here often?
 - R: No, non chiama mai qui. 'No, (s)he never calls here.'

Answer the questions according to the model, noticing that both spesso and mai immediately follow the verb. Your response will be confirmed each time.

- *****65. Study the following model. (something planned or scheduled to happen in the future)
 - arriving? S: Quando arriva Renato? When is Renato going to arrive? due to arrive?!
 - R: Arriva oggi. 'He's arriving today.'

Answer the questions according to the model, using the following English translations as meaning cues. Your response will be confirmed each time.

- 'today' (1)
- (2) 1 tomorrow 1
- (3) this morning!
- 'this afternoon' (4)
- (5)'tonight'
- (6) 'tomorrow morning'
- 1 tomorrow afternoon 1
- !tomorrow night!
- *****66. Study the following model.
 - Fuma Lei? 'Are you smoking?' (or) 'Do you smoke?' (or) 'Are you going to smoke?'
 - Sì, fumo. 'Yes, I.....' R: (or) No, non fumo. 'No, I.....'

Answer the questions by changing the verb as in the model. Use the following cues to reply affirmatively or negatively. Your response will be confirmed each time. Notice that when referring to the person addressed, it is natural to add Lei to clarify who is meant. In most questions Lei appears at the end of the sentence.

- SÌ (1)
- (2) c
- (3) Sì
- Sì (4)
- (5) GM
- (6) cN(7)cN
- (8) Sì
- (9) cN
- (10)Sì
- (11)cN
- SÌ (12)

- *67. Study the following model.
 - S: Dov's Rachele?

'Where is Rachele?'

R: Rachele è a Roma.

Rachele is in Rome.

Answer the questions as in the model by using the following names of Italian cities. Remember to pronounce the consonant following <u>a</u> very strongly! Your response will be confirmed each time.

- (1) Torino
- (2) Genova
- (3) Milano
- (4) Ųdine
- (5) Bolôgna
- (6) Ancona
- (7) Perugia
- (8) Roma
- (9) Napoli
- (10) Bari
- (11) Cagliari
- *68. Study the following model.
 - S: Dove va Rachale?

'Where is Rachele going?'

R: Rachele va a Roma.

'Rachele is going to Rome.'

Answer the questions as in the model by using the city names of frame no. 67 in the order given. Remember to pronounce the consonant following the word a very strongly! In addition, notice that va in the question is followed by a strongly - pronounced consonant. Your response will be confirmed each time.

- *69. Study the following model.
 - S: Dove va Lai?

'Where are you going?'

R: Vado a Roma.

"I'm going to Rome."

Answer the questions as in the model by using the city names of frame no. 67 in the order given. Remember to pronounce the consonant following a very strongly! Your response will be confirmed each time.

- *70. Study the following model.
 - S: Quando arriva a Roma? When does (s)he arrive in Rome?!
 - R: Arriva a Roma Domani. '(S)he arrives in Rome tomorrow.'

Answer the questions as in the model, using the following translations as meaning cues. Notice that the word a fuses with the last vowel of arriva but that the consonant following a is still pronounced very strongly! Your response will be confirmed each time.

- (1) !today!
- (2) this morning!
- (3) tomorrow morning!
- (4) this evening
- (5) !today!
- (6) this afternoon!
- (7) tomorrow evening!
- (8) tomorrow afternoon!
- (9) | tomorrow |
- (10) !tomorrow night!
- (11) tonight!
- *71. Study the following model.
 - S: Quando arriva Lei? When do you arrive?!

Answer the questions as in the model, using the translations of frame no. 70 as meaning cues. Your response will be confirmed each time.

- *72. Study the following model.
 - S: Di dov's Rosina? 'Where is Rosina from?'
 - R: Rosina è di Roma. Rosina is from Rome.

Answer the questions as in the model, using the following names of Italian cities. Your response will be confirmed each time.

- (1) Torino
- (2) Genova
- (3) Milano
- (4) Udine
- (5) Bolôgna

- (6) Ancona
- (7) Perugia
- (8) Roma
- (9) Napoli
- (10) Bari
- (11) Cagliari
- *73. Study the following model.
 - S: È di Roma Lei? | Are you from Rome?
 - R: No, non sôno di Roma. 'No, I'm not from Rome.'

Answer the questions as in the model! Your response will be confirmed each time.

TEST A (answers not recorded)

You will hear fifteen Italian words which should all be pronounced with an initial tongue-flap. Some will be pronounced incorrectly with the consonant sound-type of the English word 'ray.' Put a check in the appropriate column according to whether the word is pronounced with the tongue-flap or not.

		tongue-flap	other
1)	Roma		
2)	riso		
3)	rado		
4)	regno		
5)	rendo		
6)	rosa		
7)	ruba		
8)	riva		
9)	risata		
10)	romano		
11)	rudimento		
12)	radio		
L3)	regime		
L4)	rimasto		
L5)	risəlto		

TEST B (answers not recorded)

You will hear a short narrative and three short dialogs in Italian, each followed by five English statements about them. Put a check in the appropriate column according to whether each statement is true or false.

		true	<u>false</u>	
I	1)			
	3)			
II				
				·
	4)			······································
III				
	2)			
		 		
IV				
	2)			
	3)			
				
	5)			

TEST C (answers not recorded)

For each of the ten items below, pick a, b, c or d according to which one seems most appropriate for you to use following the utterance you will hear.

- 1) (a) È qui.
 - (b) C¹ε̂.
 - (c) È il sig. Riva.
 - (d) È domani.
- 2) (a) È un monumento.
 - (b) È Rosa.
 - (c) Arriva questo pomeriggio.
 - (d) C'è un cestino.
- 3) (a) È a Milano.
 - (b) È di Milano.
 - (c) C'è a d---.
 - (d) C'è spesso.
- 4) (a) Di Bolôgna.
 - (b) A Bolôgna.
 - (c) Con Bolôgna.
 - (d) Gli piace.
- 5) (a) Sto bεne, g---.
 - (b) È così così.
 - (c) Non sta molto bene.
 - (d) È benino.
- 6) (a) Domani mattina.
 - (b) IEri.
 - (c) Due minuti fa.
 - (d) Stasera c'è.
- 7) (a) Sì, Riva fuma molto.
 - (b) No, sta male stamattina.
 - (c) Sì, ci sarà.
 - (d) Sì, ma non gli piace studiare.
- 8) (a) Non so doviè.
 - (b) Sì, e impara molto.
 - (c) Sôgno.
 - (d) Non sta molto bene.

XXI-20

TEST C (Continued)

- (a) Sì, arrivo.
 (b) Sì, è a Torino.
 (c) Sì, domani sera sarà lì.
 (d) Sì, arriva.
- 10)
- (a) Sôno di Napoli.
 (b) Non sôno di Cagliari.
 (c) Di dov'è?
 (d) È di Cagliari, no?

TEST D (answers not recorded)

For each Italian utterance you hear, pick (a) or (b) according to which one best approximates the thought behind the Italian utterance. Do not look for literal translations!

- 1) (a) He doesn't learn, despite the fact that he studies a a lot and is a good listener.
 - (b) Even though he studies a great deal, he doesn't learn because he doesn't listen.
- 2) (a) He isn't feeling very well now, but he does enjoy eating and he's a great eater.
 - (b) He is sick now because he ate too much. He loves to eat.
- 3) (a) The lady is around, but she never explains anything.
 - (b) It's the lady, but she's not going to explain anything.
- 4) (a) She's in Udine, but she often goes to Rome, where she's from.
 - (b) He was born in Udine, but he travels to Rome often. He's there now.
- 5) (a) He's in Ancona, on his way to Bologna. Tomorrow he's going to Genoa.
 - (b) She's in Bologna now, having come from Ancona. Tomorrow she'll be going to Genoa.
- 6) (a) The Campania region is very nice and we like Naples a lot.
 - (b) We like the country a lot as well as Naples.
- 7) (a) You're right about its being an animal, but not an elephant.
 - (b) It's an animal all right, but it's as big as an elephant.

- 8) (a) Where is the pilot who was here yesterday morning?
 - (b) There is a pilot who has been here since yesterday morning.
- 9) (a) Does she like kimonos?
 - (b) Do you like the kimono?
- 10) (a) After Lavinia leaves at night, she never does anything.
 - (b) Lavinia goes there every night but never does anything there.

TEST E (not recorded)

Translate the following thoughts into Italian by using only what has been presented so far.

- 1) Where was he born and raised?
- 2) Is it true that he is now studying in Turin?
- 3) I don't know where he is now, but I know that he works there nights.
- 4) Don't you ever smoke? Don't you like to smoke?
- 5) The (unmarried) lady is a Roman, isn't she?
- 6) In what place is it scheduled to arrive tomorrow?
- 7) When does it start, this afternoon?
- 8) A lot of times you can find him studying there. He likes it.
- 9) Am I supposed to work tomorrow?
- 10) It is on the way at this very moment.

CLASSROOM ACTIVITY

- 1) Correct test answers.
- 2) Students read the utterances of frame no. 5 with the instructor referring them to the corresponding English words of frame no. 4 whenever a pronunciation problem arises.
- 3) Instructor reads the Test A utterances while students write them. NOTE: Students should not worry about what the utterances mean.
- 4) Review the THOUGHT TRANSLATION sentences of Test E selected at random.
- 5) Instructor reads the narrative of Part I, Test B, and then asks the following questions.
 - a) Di dov'È Rodolfo Bondi?
 - b) È di Torino?
 - c) Che cosa fa a Torino?
 - d) Dove va spesso?
 - e) Chi c'è a Perugia?
 - f) Gli piace Mara?
 - g) Con chi è Rodolfo quando va a Perugia?
 - h) Non va mai a Perugia?
 - i) Non fa niente a Torino?
 - j) De Angelis ε un cognome, no?
 - k) Che cos'è 'Mara'?
 - 1) Rodolfo è con Mara ogni mattina a Perugia?
 - m) Rodolfo ε con Mara ogni sera a Torino?
- 6) Now students imagine that they are Rodolfo Bondi. The instructor asks them individually the following questions which they must answer according to the information contained in the narrative.
 - a) È americano Lei?
 - b) Di doviè Lei?
 - c) È di Torino Lsi?
 - d) Che cosa fa a Torino Lei?
 - e) Dov'è spesso Lei?
 - f) Con chi ε quando ε a Perugia Lεi?
 - g) È con Mara ogni sera a Torino Lei?

XXI-25

- 7) Answer the following questions as if they were all referring to Mara, a third person.
 - a) B. G. Come sta Mara?
 - b) È a Napoli?
 - c) Di dov'ε?
 - d) Dov'è ora?
 - e) Dove va, a Roma?
 - f) Studia?
 - g) Lavora molto?
 - h) Impara?
 - i) Fuma?
 - j) Mangia con Rodolfo?
 - k) Quando studia?
 - 1) Sôgna spesso?
 - m) Sta male oggi?
 - n) Che cosa fa stasera?
 - o) È qui ogni pomeriggio?
 - p) Ci sarà domani?
 - q) Non va a Genova?
 - r) Chi ε?
 - s) C'era ieri?
 - t) Le piace Washington?
- 8) Assuming the role of Mara, students are asked the preceding questions by the instructor. The answers should agree with the information contained in the narrative. NOTE: B.G. Come sta Mara? now becomes B.G. Come sta?
- 9) Study the following model.
 - S: Non sto bene.
 - R: Non sta bene?

The instructor makes a statement and the student is to ask the instructor a 'yes-no' question as if surprised, according to the model.

- a) Non sto bene.
- b) Sôno a Roma.
- c) Sôno di Cagliari.
- d) Sôno qui a d---.
- e) Vado a Bari.
- f) Studio.
- g) Lavoro molto.

- h) Imparo.
- i) Non fumo.
- j) Mangio con Mara.
- k) Studio ogni pomeriggio.
- 1) Sôgno spesso.
- m) Sto così così oggi.
- n) Stasera studio.
- o) Sôno qui ogni pomeriggio.
- p) Ci sarò domani.
- q) Non vado a G∈nova.
- r) Sôno [supply a name].
- s) C'ero ieri.
- t) Mi piace Washington.
- 10) Study the following model.
 - S: Non sto bene.
 - R: Come sta?

The instructor makes a statement. The student is to ask the instructor an 'information' question (i.e. one using chi, che cosa, come, dove, quando, di dove or con chi) as if the complete statement had not been too clear. The statements are those of activity no. 9.

- 11) If the class consists of more than one student, the statements of activity no. 9 may be used in three-way drill as in model (a) or (b).
 - (a) (b)
 (Instructor) Non sto bene. (Instructor) Non sto bene.
 (Student a) Non sta bene? (Student a) Come sta?
 (Student b) No, non sta bene. (Student b) Non sta bene.

UNIT XXII

- 1. Repeat the following greeting.
 (B. G.)X (B. G.)X (B. G.)X
- *2. Does this greeting contain the tongue-flap?
 - 3. Look at how this greeting is spelled and pronounce it correctly with a tongue-flap.

 (Buon giorno.)X (Buon giorno.)X
 - 4. If you find it difficult to pronounce a tongue-flap in this utterance, you may want to review frames no. 36 through no. 44 of Unit XVII.
 - 5. Many speakers of English have trouble pronouncing a tongue-flap before a consonant. If you are one of these, try pronouncing a barely audible vowel <u>after</u> the tongue-flap so that the word giorno sounds like what might be written in English as:

(Joda, no!)X (Joda, no!)X

6. If you remember, then, to pronounce a soft, quick vowel after a tongue-flap that precedes a consonant in Italian, you should be able to pronounce the following given names correctly:

(masculine)

```
(Armando)X
               (think of:
                           Ar(a)-man-do)
                                               (Armando)X
(Arturo)X
               (think of:
                           Ar(a)-turo)
                                               (Arturo)X
                                              (Carlo)X
(Carlo)X
               (think of:
                           Car(a)-lo)
                                              (Alberto)X
               (think of:
                           Al-b\varepsilon r(a)-to)
(Alberto)X
              (think of:
                           (a)Ro-b∈r(a)-to)
                                              (Roberto)X
(Roberto)X
                           Ber(a)-nar(a)-do) (Bernardo)X
(Bernardo)X
               (think of:
```

(femine)

```
(Carla)X
              (think of:
                          Car(a)-la
                                             (Carla)X
              (think of:
                          Car(a)-me-la)
                                             (Carmɛla)X
(Carmɛla)X
(Marta)X
              (think of:
                          Mar(a)-ta
                                             (Marta)X
                                             (Berta)X
(Berta)X
              (think of:
                          Ber(a)-ta)
              (think of:
                          Vir(a)-gi-nia)
                                             (Virginia)X
(Virginia)X
```

7.	flap that immediately precedes a consonant. Otherwise, you might have trouble distinguishing between the equivalents of 'Mr. So-and-so' and 'Mrs. So-and-so,' as in: (sig. Vegli)X or (signor Vegli)X and
	(sig.a Vegli)X or (signora Vegli)X
8.	The letter combination -rs- as in corso course should not present any problem. However, a regional pronunciation (primarily Central and Southern Italian) has what sounds like /RTS/ (for example, /KÓRTSO/). Students are advised to use only /RS/ in such cases. Compare Unit XII, frame no. 29. Repeat. (corso)X (corso)X
	* * * *
9.	The following is a useful phrase for 'please.' In order to pronounce it correctly with the proper tongue-flap in it you should be able to hear and reproduce something at the beginning that sounds like the English word 'paid' and something at the end: that sounds like the English 'vote A.' Listen. () () ()
10.	Now look at the spelling and repeat carefully. (per favore)X (per favore)X (per favore)X
11.	Another phrase for 'please' that is interchangeable with the preceding one is the following. It starts out the same way but the ending has something that sounds like the English '8-A.' Listen.

12. Look at the spelling and repeat carefully.

(per piacere)X (per piacere)X (per piacere)X

) ()

13. Repeat the following cognate of the English word 'person.' (persona)X (persona)X (persona)X

14.	A usef	ul phr	ase for	good.	-bye¹ is	the	follow	ing. It	has
	a tril	l in t	he firs	t part	of the	word	and it:	s ending	5
	sounds	somet	hing li	ke the	English	dat	e a Che	ee.' Li	sten.
	()	()	()			

- 15. If you are afraid to pronounce the beginning of this word, review frames no. 17 through no. 27 of Unit XXI.

 Then look at the following spelling and repeat carefully.

 (arrivederci)X (arrivederci)X (arrivederci)X
- Although the word <u>arrivederci</u> may be used in a wide variety of situations as a leave-taking, there is another word that is preferred in <u>formal</u> situations when addressing <u>one</u> individual. This word starts the same way but ends in something that sounds like the English 'date a Lah.'
 Listen.

() () ()

17. Look at the spelling and repeat carefully, noticing that the word is preferably (though not always) spelled with a capital <u>L</u> within the word.

(arrivederLa)X (arrivederLa)X (arrivederLa)X

* * * * *

- 18. Here is a useful verb. It contains two tongue-flaps, one before a consonant and the other between vowels. Pronounce it carefully.

 ()X ()X
- 19. Now look at the spelling and repeat.

 (portare)X (portare)X (portare)X
- 20. The beginning part of this verb is related to the 'port' of many English words, such as 'transport,' 'export' and import.' The verb is used in many cases in which English uses 'bring,' take (somewhere),' 'carry,' 'wear.'
- *21. If portare is the Infinitive, how would you translate, I bring!? HINT: the stem has /D/.
- *22. And, 'he brings'?

*23. Translate the following thoughts into Italian. You will hear the Italian version after a pause following the English sentence.

'What is he carrying?' 'He's taking a child there. 'He's going to bring a cook tomorrow.' 'What is she wearing?' 'I don't know what she's wearing.' 'He's bringing an egg.' "I'm going to take the oil there this afternoon." "I often take a dog along." 'He's carrying a basket.' Who is wearing a glove? "I'm going to bring Amanda." 'Is he bringing a vase?' 'He's going to bring a blind man.' "He's not bringing a donkey." 'Are you wearing a glove?' Are you taking a captain there? "I'm not planning on bringing Mr. Vegli here."

- 24. Here is a special form of the verb formal situation to request that someone bring something. (porti)X (porti)X (porti)X
- 25. Bring me! said to one person in a somewhat formal situation is expressed as:

 (mi porti)X (mi porti)X (mi porti)X
- 26. Here are some phrases using <u>mi porti</u> that you might use in talking to a waiter in a restaurant situation. Listen and repeat each one.

(Mi porti un arrosto.)XX

(Mi porti un gelato.)XX

(Mi porti un caffè.)XX

(Mi porti un uovo sodo.)XX

(Mi porti un uovo sodo.)XX

(Mi porti un tovagliolo.)XX

'Bring me a roast.'

'Bring me a coffee.'

'Bring me a hard-boiled egg.'

(Mi porti un tovagliolo.)XX

'Bring me a napkin.'

*27. Now you will be asked the question Che desidera? What do you wish? Answer each time by using the following sentences in the order given. Your response will be confirmed each time.

- (1) Mi porti un arrosto.
- (2) gelato.
- (3) caffè.
- (4) uovo sodo.
- (5) tovagliolo.
- *28. You will now be asked the same question. Answer as in frame no. 27. Do so, however, by translating the following sentences. Your response will be confirmed each time.
 - (1) Bring me a roast.
 - (2) Bring me an ice cream.
 - (3) Bring me a coffee.
 - (4) Bring me a hard-boiled egg.
 - (5) Bring me a napkin.

* * * * *

If you did not feel comfortable with this last frame, repeat frames no. 27 and no. 28 until you know the five utterances well. When you feel you have mastered them, continue with frame no. 29.

* * * * *

- 29. The five new words we have been using are words that can refer to countable items, that is, we can talk about one roast, two roasts, etc. or one ice cream, two ice creams, etc. Therefore, arrosto, gelato, caffe, uovo sodo and tovagliolo as used in frames no. 27 and no. 28 are COUNT WORDS.
- 30. Sometimes, however, some words are commonly used to refer not to countable items, but to a quantity or a mass of something. Such words may be called MASS WORDS.
- 31. Acqua, the word for 'water' is a MASS WORD.
- 32. Some words may be used as either COUNT or MASS WORDS. For instance, caffe may be used as a COUNT WORD to referether to a cup of coffee or to a kind of coffee, but it may also be used as a MASS WORD to refer to a quantity of coffee.
- 33. When an Italian word is preceded by <u>un</u>, it is being used as a COUNT WORD.

XXII-5

- 34. When an Italian word is preceded by un po' di a little amount of, it is being used as a MASS WORD.
- 35. Repeat the phrase un po! di, remembering that the letter n stands for /M/. (See Unit XIV, frames nos. 36-43.)
- 36. Here are some phrases using MASS WORDS. Listen and repeat, noticing that, as is commonly done, d'occurs before a vowel.

 (Mi porti un po' d'aceto.)XX 'Bring me a little vinegar.'

 (Mi porti un po' d'acqua.)XX 'Bring me a little water.'

 (Mi porti un po' di antipasto.)XX 'Bring me a few hors d'oeuvres.'

 (Mi porti un po' di burro.)XX 'Bring me a little butter.'

 (Mi porti un po' di formaggio.)XX 'Bring me a little cheese.'

 (Mi porti un po' d'olio.)XX 'Bring me a little oil.'

(Mi porti un po' d'olio.)XX

(Mi porti un po' di pane.)XX

(Mi porti un po' di pepe.)XX

(Mi porti un po' di sale.)XX

(Mi porti un po' di sale.)XX

(Mi porti un po' di tè.)XX

(Mi porti un po' di vino.)XX

(Bring me a little oil.'

'Bring me a little bread.'

'Bring me a little salt.'

'Bring me a little salt.'

'Bring me a little vine.'

- *37. Now you will be asked the question Che desidera? Answer each time by using the sentences of frame no. 36 in the order given. Your response will be confirmed each time.
- *38. Now you will be asked the same question. Answer as in frame no. 37. Do so, however, by translating the following sentences. Your response will be confirmed each time.
 - (1) Bring me a little vinegar.
 - (2) Bring me a little water.
 - (3) Bring me a few hors d'oeuvres.
 - (4) Bring me a little butter.
 - (5) Bring me a little cheese.
 - (6) Bring me a little oil.
 - (7) Bring me a little bread.
 - (8) Bring me a little pepper.
 - (9) Bring me a little salt.
 - (10) Bring me a little tea.
 - (11) Bring me a little wine.

* * * * *

If you did not feel comfortable with this last frame, repeat frames no. 37 and no. 38 until you know the utterances well. When you feel you have mastered them, continue with frame no. 39.

- 39. So far we have learned many words used after un, as in: un animale, un tovagliolo. Some other Italian words, however, instead of occurring after un occur after una.
- 40. Here are some such words used after mi porti. Notice that una, not un, is used. Listen and repeat.

(Mi porti una bistecca.)XX 'Bring me a steak.'
(Mi porti una birra.)XX 'Bring me a beer.'
(Mi porti una mela.)XX 'Bring me an apple.'
(Mi porti una pera.)XX 'Bring me a pear.'

41. <u>Una</u> normally changes to <u>un</u> before a vowel sound-type. Repeat the following.

(Mi porti un'aranciata.)XX Bring me an orangeade. (Mi porti un'insalata.)XX Bring me a salad.

- *42. Instead of <u>Che desidera?</u> a waiter sometimes says <u>Desidera?</u>, meaning the same thing. You will now be asked <u>Desidera?</u>
 Answer each time by using the following sentences in the order given. Your response will be confirmed each time.
 - (1) Mi porti una bistecca.
 - (2) birra.
 - (3) mela.
 - (4) pera.
 - (5) un'aranciata.
 - (6) un'insalata.
- *43. You will now be asked the same question. This time, instead of mi porti, say vorrei 'I'd like.' Remember that if you have trouble pronouncing the trill in vorrei, think of pronouncing a quick, short vowel between two tongue-flaps. (See Unit XXI, frames nos. 17-27.)

 Answer by translating the following sentences. Your response will be confirmed each time.
 - (1) 'I'd like a steak.'
 - (2) 'I'd like a beer.'
 - (3) 'I'd like an apple.'
 - (4) 'I'd like a pear.'
 - (5) 'I'd like an orangeade.'
 - (6) 'I'd like a salad.'

* * * * *

XXII-7

If you did not feel comfortable with this last frame, repeat frames no. 42 and no. 43 until you know the utterances well. When you feel you have mastered them, continue with frame no. 44.

* * * * *

- 44. So far you have learned a number of words occurring after un and others that occur after una (or un!). Such words name things like: arrosto, capitano, insalata. Such words are called NOUNS.
- *45. What do we call words that name things and which occur after un or una (or un!)?
 - 46. Because many nouns are used after un or una (or un!) it is convenient to call un, una and un! NOUN MARKERS.
- *47. What may things that mark nouns be called?
 - 48. Un, una and un are not the only NOUN MARKERS. They are special kinds of NOUN MARKERS. A noun marked by any one of them is a COUNT WORD thought of as a singular unit. In fact, therefore, in addition to being NOUN MARKERS, un, una and un may also be called UNIT MARKERS.
- *49. What may NOUN MARKERS that mark units be called?
- *50. We have already learned an Italian phrase used to mark MASS WORDS. What was it?
- *51. Is un po! di a NOUN MARKER?
- *52. Is un poi di a UNIT MARKER?

* * * * *

- 53. We have already seen that some words occur after un whereas others occur after una (or un!). This distinction is important, for un cannot be used in place of una and una cannot be used in place of un.
- 54. We could talk, therefore, of two classes of words --- those used after un and those used after una (or un!).

- 55. These two classes might even be labeled respectively, 'un words' and 'una words.'
- 56. Let us take a few moments to study the class of 'un words' and how it differs from the class of 'una words.'
- 57. The following are 'un words' you should already be familiar with:

aceto	chioso	gas	osso
americano	chiosco	gelato	ospedale
anglicano	cieco	ghetto	pane
animale	cialo	ghigno	poεta
arrosto	ciuco	ghiottone	pomeriggio
bambino	cognome	giacinto	ponte
bastone	colombo	giôgo	pôsto
bébé	cono	globo	quotidiano
osecd	consolato	golf	sasso
caffè	conto	guanto	signore
campo	cubo	gufo	sofà
cane	cuoco	italiano	těmpio
capitano	cupio	jo-jo	topo
cece	dsnte	lombo	tovagliolo
cemento	düɛllo	lupo	omcu
cestino	elefante	mese	uovo
chianti	elemento	monumento	vaso
chilo	fico	naso	velo
chimono	film	nome	vino
chiodo	fuoco	olio	voto

- 58. Here is another 'un word,' the word for 'boss.' Repeat. (capo)X
- 59. You have had more 'un words' than 'una words' so far. The following should be familiar to you. They are 'una words.'

aranciata haïtiana birra igiene bistecca insalata campagna mattina casa mela cassa pera ciancia persona ciocia pesca cosa pesca colomba scuola gioia sera

signora spscie signorina vigna società vôga

60. If we carefully examine the two groups of words, we notice the following:

Of the 'un words,'

- a) most (though not all) end in -o
- b) most (though not all*) of those that refer to people or other animate beings refer to males only.

Of the 'una words,'

- a) most (though not all) end in -a
- b) most (though not all**)of those that refer to people or other animate beings refer to females only.
 - *Capo refers to a boss, whether male or female.
 - **Persona refers to a person, whether male or female.
- 61. The observations just made are very useful and it is because of the (b) observations that the two word-classes have traditionally been called MASCULINE and FEMININE respectively.
- 62. The term GENDER is used to refer to this MASCULINE-FEMININE distinction.
- 63. Thus, the word <u>chianti</u> is said to belong to the MASCULINE GENDER simply because it belongs to the <u>un</u> class and not because there is anything masculine about it.
- 64. Remember that despite the usefulness of these observations, it is neither the ending of a word nor the meaning of a word that makes it MASCULINE or FEMININE.
- *65. If a word ends in -a does that make it FEMININE?
- *66. If a word refers to a male being does that make it MASCULINE?

XXII-10

- *67. If a word is used after <u>un</u> but not after <u>una</u>, of what gender is the word?
- *68. If a word is used after <u>una</u> but not after <u>un</u>, of what gender is the word?
- *69. Therefore, would you say that the following statement is true?

The gender of many words may be definitely determined by their UNIT MARKER.

- 70. Other kinds of MARKERS or other gender-determining clues will be studied in later units. By the way, of all the new Italian words in frame no. 36 only acqua is FEMININE.
- 71. In Italian it is important to know whether a word is classifiable as MASCULINE or FEMININE.
- *72. Therefore, is the concept of GENDER important in Italian?
- 73. Nouns in Italian are just one category of words that have something to do with gender. Other gender-related categories will be learned soon enough.
- 74. Because Italian has many words that have something to do with gender it is useful to refer to such words by one term. The term we have invented for this use in this course is the term GENDERABLE (literally, given to gender!).
- *75. What do we call words that have something to do with gender in Italian?
- *76. Are nouns GENDERABLES?
- *77. Are nouns the only GENDERABLES in Italian?
 - 78. In Italian many GENDERABLES are classifiable as exclusively MASCULINE or exclusively FEMININE. For example, arrosto is MASCULINE but bistecca is FEMININE; capo is MASCULINE but persona is FEMININE.

- 79. However, most GENDERABLES that may be used to refer to animate beings have both MASCULINE and FEMININE forms. When referring directly to an animate being, the MASCULINE form is used to refer to the male being and the FEMININE form is used to refer to the female being.
- 80. One such GENDERABLE you have had consists of the MASCULINE colombo 'male pigeon or dove' and the FEMININE colomba 'female pigeon or dove.'
- 81. Because these two forms are related, the GENDERABLE in this case is said to be made up of more than one form.
- 82. In such cases to refer to the family of related forms, the MASCULINE SINGULAR form is normally used. Thus, colombo refers not to just the single form colombo but to the family of GENDERABLE forms meaning pigeon or dove, singular and plural.
- 83. The dictionary form of a GENDERABLE is its SINGULAR form (if it has one) and then its MASCULINE form (if it has one).
- *84. What is the dictionary form of the Italian word for pigeon or dove!?
- 85. Most GENDERABLES with both MASCULINE and FEMININE forms end in -o for the MASCULINE and -a for the FEMININE.

* 86.	Thus,	change	the	following	MASCULINE	it e ms	to	the
	FEMIN]	INE.						

un	americano	-	
un	anglicano	-	
un	bambino	-	
un	cisco	_	
un	colombo	-	
un	cusco	-	
un	haĭtiano	-	
un	italiano	-	
un	lupo	_	

87.	For some,	however,	you must	change t	the	MASCULINE	vowel-
	ending to	-essa to	derive t	he FEMINI	NE	form.	

*86. The following are three such MASCULINE items. Change them to the FEMININE.

```
un capitano -
un elefante -
un posta -
```

89. Sometimes the FEMININE counterpart of a MASCULINE form is somewhat different. Repeat the following:

```
MASCULINE FEMININE
(cane)X (cagna)X
(gnomo)X (gnomide)X
(signore)X (signorina)X
```

90. Sometimes the FEMININE counterpart is entirely different. Repeat the following:

```
(un uomo)X 'a man' (una donna)X 'a woman'
```

91. In some cases the same form is used for both the MASCULINE and the FEMININE. Repeat the following, but notice the different UNIT MARKER used to mark gender.

```
MASCULINE FEMININE
(un insegnante)X 'a teacher' (un'insegnante)X
(un pilota)X 'a pilot' (una pilota)X
```

92. Many GENDERABLES that have the same form for both the MASCULINE and the FEMININE end in -e, like insegnante. Many others end in -ista and are cognates of English words in !-ist.! Repeat the following, always paying attention to the UNIT MARKER.

```
MASCULINE FEMININE
(un artista)X (un'artista)X
(un capitalista)X (una capitalista)X
(un comunista)X (una comunista)X
(un dentista)X (una dentista)X
(un linguista)X (una linguista)X
(un turista)X (una turista)X
```

*93. What are the English cognates of the preceding six words?

94. In any case, whether a GENDERABLE that may be used to refer to animate beings is only MASCULINE, only FEMININE, or both MASCULINE and FEMININE can only be learned through observation. There is no way to predict this.

* * * * *

- 95. You have already learned that before FEMININE words beginning with a vowel sound the UNIT MARKER is un. .
- *96. Does the MASCULINE form of the UNIT MARKER show any distinction between words beginning with a vowel sound and other words?
- 97. However, the MASCULINE form of the UNIT MARKER does have a variant, namely <u>uno</u>. This variant is used (among other places) before words beginning with <u>gn- or s + consonant letter</u>. Repeat the following:

98. The FEMININE counterpart of studente is studentessa. Repeat. (studentessa)X

* * * * *

In the following drills answer according to the models while looking at the English translations given as meaning cues. Your response will be confirmed each time.

*99. (things)
S: Che cos'è questo? 'What's this?'

un
R: È uno
una
un'

- (1) thing!
- (2) basket
- (3) box1
- (4) cane
- (5) |fire|
- (6) 'mistake'
- (7) 'napkin' (8) 'sandal'
- (9) sofa!
- (10) | sweater |
- (11) 'course' XXII-14

*100.	(places or buildings) S: Che cos lè questo?	'What's this?'
	R: È uno una una un	'It's a
	<pre>(1) 'place' (2) 'consulate' (3) 'field' (4) 'ghetto' (5) 'hospital' (6) 'house' (7) 'school' (8) 'temple' (9) 'vineyard'</pre>	
*101.	(things to eat or drink) S: Che desidera?	'What would you like?'
	R: Mi porti	Bring me
	(4) 'a coffee' ((5) 'an egg' ((6) 'a fig' ((8) 'an orangeade' (9) 'a peach' 10) 'a pear' 11) 'a roast' 12) 'a salad' 13) 'a steak' 14) 'a (glass of) tea'
*102.	(COUNT versus MASS WORDS) S: Che desidera?	'What would you like?'
	R: Vorrei	'I'd like
	WORDS, although they may be cemento), especially when of the kind intended. Although in any of the responses requoccur in non-classroom situation.	used as COUNT WORDS (e.g. un ne goes on to describe or qualify no such qualification appears aired here, one would normally ations. Such words are included to review more fully the dis-MASS WORDS. (6) 'a little butter' (7) 'a (kind of) cement' (8) 'a little cement' (9) 'a (kind of) cheese' (10) 'some cheese'

```
(11)
              'a (kind of) Chianti'
                                       (21)
                                              'a little leather'
              'a little Chianti'
       (12)
                                       (22)
                                              'an oil'
       (13)
              'a coffee!
                                        (23)
                                              'a little oil!
       (14)
              'some coffee'
                                       (24)
                                              'a kind of pepper'
              la gas!
       (15)
                                        (25)
                                              some pepper
       (16)
                                        (26)
             'a little gas'
                                              'a kind of salt'
                                       (27)
       (17)
              'a few hors d'oeuvres'
                                              'a little salt'
       (18)
              'an ice cream'
                                        (28)
                                              la teal
       (19)
              'some ice cream'
                                        (29)
                                              'some tea!
       (20)
             'a kind of leather'
                                       (30)
                                              'a little wine'
       (animate beings)
*103.
       S: Che cosa c'è lì?
                                       'What is over there?'
                un
               uno
           Clè
       R:
                                       'There's a .....
                una
                un !
                                       (26)
                                              unmarried woman!
       (1)
            'male American'
                                       (27)
                                              !male gnome!
       (2)
            'female American'
                                       (28)
       (3)
            'animal'
                                              'female gnome'
                                       (29)
                                              male Haitian
       (4)
            'male artist'
                                       (30)
                                              'female Haitian'
       (5)
            'female artist'
                                       (31)
                                              'male Italian'
       (6)
            blind male!
                                       (32)
                                              'female Italian'
       (7)
            blind female
                                       (33)
                                              'male linguist'
       (8)
            !male Capitalist!
                                       (34)
                                              'female linguist'
       (9)
            'female Capitalist'
                                       (35)
                                              'man'
      (10)
            'male captain'
                                       (36)
                                              'woman'
      (11)
            'female captain'
                                       (37)
                                              person!
      (12)
            male child
                                       (38)
                                              'male pigeon'
      (13)
            female child
                                       (39)
                                              'female pigeon'
      (14)
            'male Communist'
                                       (40)
                                              'male pilot'
      (15)
            'female Communist'
                                       (41)
                                              'male poet'
      (16)
            'male cook'
                                       (42)
                                              'female poet'
      (17)
            female cook!
                                       (43)
                                              'male student'
      (18)
            'male dentist'
                                       (44)
                                              'female student'
      (19)
            'female dentist'
                                        (45)
                                              'male teacher!
      (20)
            'male dog'
                                        (46)
                                              'female teacher'
      (21)
            female dog!
                                       (47)
                                              !male tourist!
      (22)
            !male elephant!
                                        48)
                                              'female tourist'
      (23)
            'female elephant'
                                       (49)
                                              'male wolf'
      (24)
            'gentleman'
                                       (50)
                                             'female wolf'
            married woman
      (25)
```

*****104. Study the following model:

S: Dov'è una birra?

Where is a beer?

R: Ce n'è una li a s---.

There's one there on the left.

(or) Ce n'è una li a d---.

'There's one there on the right.

Give the appropriate answer to the question you hear according to whether the item's name is to the left or the right of the dividing line below. Your answer will be confirmed each time.

roast	apple	coffee	pear
mistake	glove	tea	sweater
napkin	(female) dentist	hard-boiled egg	(male) dentist
orangeade	(male) cook	beer	(female) cook
sandal	(female) student	nail	(male) student

*****105. Study the following model.

S: Dov'è una birra?

Where is a beer?

lì due minuti fa.

R: Non so, ma ce n'sra una 'I don't know, but there was one there two minutes ago. 1

Answer the questions you hear in accordance with the model. You will need to use uno or una. Your answer will be confirmed each time.

*****106. Study the following model.

S: Dov's un po' di birra?

'Where is a little beer?'

Ce n'è un po' { li. | There is a little { over there. | here. |

Using the cues given, reply as in the model. The question may be asked in the PRESENT TENSE or the PAST TENSE. Your response will be confirmed each time.

- (1) lì.
- (2) qui
- **(**3) qui
- (4) lì
- **(**5) qui
- (6) lì
- (7)qui
- qui
- lì (9)
- (10)qui

Study the following model. *107.

C's un animale lì?

'Is there an animal there?'

Sì, ce n'è uno lì. (or)

yes, there's one there.

No, non c'ε un animale 1ì.

'No, there is 'nt an animal there. 1

Using the cues given, reply as in the model. Notice that in the negative you are to repeat the name mentioned in the question. Your response will be confirmed each time.

- sì (1)
- (2) sì
- (3) cN
- (4) cN
- Sì
- (5) (6) No
- cN
- (8)Sì
- (9) Sì (10)Nэ
- (11)sì
- (12) sì
- (13)cN

TEST A (answers not recorded)

In this unit you were introduced to some new utterances containing the tongue-flap before a consonant. You will now hear these utterances sometimes pronounced accurately with a tongue-flap and other times pronounced with an American accent and no tongue-flap. Put a check in column A if the item is pronounced correctly; put a check in column B if it is pronounced incorrectly.

В

1)	artista
2)	Virginia
3)	per favore
4)	artista
5)	mi porti
6)	per piacere
7)	arrivederci
8)	mi porti
9)	persona
LO)	formaggio
11)	persona
12)	per favore
13)	per piacere
4)	arrivederLa
.5)	formaggio
.6)	arrivederLa
17)	Virginia
.8)	arrivederci

Α

TEST B (answers not recorded)

You will hear a number of utterances as in frame no. 7. Put a check under A for the equivalent of 'Mr. So-and-So' and under B for the equivalent of 'Mrs. So-and-So.'

	A	В	
1)			
2)	· · · · · · · · · · · · · · · · · · ·		
		<u> </u>	
			_
8)			

TEST C (answers not recorded)

Put a check in the appropriate column according to whether the GENDERABLE you hear would be marked by un, uno, una or un.

	<u>un</u>	uno	un	<u>a</u>	un t
1)	1				
1) 2) 3) 4) 5) 7) 8)					
3)			 		
4)					
6)					
7)					
8)					
9)					
10) 11)					
12)	·				
13)					
14)					
15) 16)					
					
17) 18)					
19)					
19) 20)					
21) 22)					
22 J	·				
23) 24)					
25)					
25) 26) 27) 28) 29)					
27)					
20) 20)					
30)	***************************************				
30) 31)					
3 2)					
33) 3μ)	· 				
3 2) 33) 34) 35) 36) 37)					
36)					
37)					
	00044				

continued on next page

XXII-21

TEST C (continued)

	un	uno	una	un !
38)_				
39) _				
40)_				
41)_ 42)_				
43)				
44)				
45)				
46) <u> </u>				
48)				
49)_				
50) _				

TEST D (answers not recorded)

You will hear eight short dialogs or narratives in Italian, each followed by four English statements about them. Put a check in the appropriate column according to whether each statement is true or false.

		true	false			true	false
I	1)			V	1)		
II							
	3)						
	4)						
III	1)			VII			
	2)						
IV	1)			VIII			**************************************
	2)				2)		
	3)				3)_		
	4)						

TEST E (not recorded)

Translate the following thoughts into Italian by using only what has been presented so far.

- 1) Could I have a napkin, please?
- 2) Thank you; goodbye, sir.
- 3) What will you have? A little wine, a beer?
- 4) What do you have? --- (answer) There's some bread, some butter and an egg.
- 5) I'm thinking of eating there tomorrow night.
- 6) Where is the coffee that was here two minutes ago?
- 7) Carlo is going to start tomorrow afternoon.
- 8) When you want a cup of coffee, where do you go?
- 9) Would you like to have a few hors doeuvres?
- 10) He's never found eating here. He dislikes it.
- 11) You can never find any water here.
- 12) No, it's not a dentist. It's Rodolfo Binaldi, a teacher from Turin.
- 13) Is he bringing a linguist?
- 14) There's a student over there. He's from Naples.
- 15) Are you taking a dog to Genoa?

CLASSROOM ACTIVITY

- 1) Correct test answers.
- 2) Practice reading the utterances of Test A, paying special attention to the tongue-flap.
- 3) On the blackboard, instructor lists the names used in Test B. Next to the list a man and a woman are depicted. Instructor points to a name and either the man or the woman, and asks:

 Chi è? Students answer accordingly, using: È il signor...

 or È la signora......... Special attention is to be paid to the tongue-flap.
- Pointing to a visual aid of the items listed below, instructor asks the question: Che desidera? Students answer accordingly as in a restaurant situation by using: Mi porti

 Special attention is to be paid to tongue-flaps and to the appropriateness of using a given word after un po! di or un, una, etc. Notice, for example, that in a restaurant situation it is more appropriate to use aceto as a MASS WORD, bistecca as a COUNT WORD, and caffè as either a MASS or a COUNT WORD.

MASS aceto antipasto burro formaggio olio pane pepe sale vino	COUNT tovagliplo upvo sodo	MASS or COUNT arrosto caffè gelato tè
acqua	aranciata bistecca mela pera pesca	birra insalata

5) Same as activity no. 4, but with students answering with: Vorrei

- 6) Review the THOUGHT TRANSLATION sentences of Test E selected at random.
- 7) Using each of the words in frames no. 57, 58 and 59 in order, students ask each other whether there is any such item there or in any other place they may wish to mention (e.g. a casa, a d---, a Roma). Some questions will use un po! di and others the UNIT MARKER. Answers should be realistic and complete, repeating the name of the item mentioned in the question!
- 8) Same as Activity no. 7, but this time <u>affirmative</u> answers should use <u>ce n'è uno....</u>, <u>ce n'è una....</u> or <u>ce n'è un pol.</u> wherever possible.
- 9) Study the following model.
 S: C'è un'americano lì?
 - R: No, ma c'è un'americana lì.

The instructor asks a question as in the model, using a MASCULINE or a FEMININE item from frame no. 102. Students reply as in the model, using the counterpart of the opposite gender.

- 10) Below are three sets (A,B,C) of questions. Instructor asks each student the questions belonging to set A. Afterwards, students ask the same questions of the instructor or other students. In answering, students should try to limit themselves to using only what they are sure they can say correctly. If an answer absolutely requires something new, the instructor may supply it and it should be learned on the spot. The object is to build up fluency by responding rapidly and without hesitation to a series of questions. The same activity is repeated with sets B and C.
 - A. È di Napoli Lei?
 Dove lavora?

 Le piace lavorare { lì qui?
 Che cosa fa qui?
 Che cosa studia?

B. Buon giorno, come sta?

Scusi, dov's a signora

la signorina?

Ci sarà domani?

Chi ci sarà domani pomeriggio?

- C. Lei mangia spesso qui? Non Le piace mangiare a casa? Che cosa mangia stasera? Va a casa ora? Con chi va a casa? Con Roberto?
- 11) Students use the following situations as conversation stimuli, using anything that they are sure they can say correctly in Italian.
 - A. (in a restaurant)

The waiter greets someone and finds out if he is ready to order. The customer is undecided and asks for suggestions from the waiter. The waiter makes several suggestions regarding food and drink. The customer orders and then finds that he needs a napkin. He tells the waiter.

B. (at a cafe)

Two people have just been introduced to each other. Each finds out where the other is from, what he is doing now, if he is planning to go anywhere soon, etc.

UNIT XXIII

- 1. STRESS was discussed in Preliminary Unit D with regard to both English and Italian.
- 2. There we saw how the wrong STRESS on an individual Italian word might change the meaning of that word. The Italian example given was () the word for 'salts' and () the word for 'he went up.'
- 3. STRESS primarily means relative loudness, and in the preceding example the stress on the Italian word for 'salts' is said to fall on the first syllable () whereas the stress on the word for 'he went up' is said to fall on the last syllable ().
- *4. Of all the Italian words you have learned so far, would you say that:
 - (a) most have their stress on the last vowel sound,
 - (b) most have their stress on the next-to-the-last vowel sound, or
 - (c) most have their stress someplace else?
- 5. Most Italian words end in a vowel and for most Italian words stress does fall on the sound represented by the next-to-the-last vowel letter. Here are some examples with the stressed vowel represented by the underlined letter.

```
(Amanda)X
(haītiana)X
(negligente)X
(Sara)X
(Beniamino)X
(persona)X
(tovagliolo)X
(capitalista)X
```

6. In those words that end in a stressed vowel, the stress is shown on the written word by an accent mark, usually written as in the following words:

```
Cecè
         (or)
                 Cecs!
                                 )X
Noè
         (or)
                  Noe !
                                 ) X
         (or)
                                 )X
saro
                 saro!
         (or)
                                 )X
sara
                 saral
sofà
         (or)
                  sofa
                                 )X
così cosi`
              (or)
                      cosi! cosi!
                                           ) X
              (or)
società
                      societa!
                                           )X
caffè
              (or)
                      caffe!
```

XXIII-1

- *7. Therefore, are the following two words the same?
 (a)X (b)X
 - 8. No mark is normally written to indicate stress in other cases, even when a word ends in a stressed vowel followed by a consonant, as in the following four names of foreign cities. The stressed vowel is here indicated by the underlined letter.

- 9. Even with shortened forms of longer words, whenever the shortened form ends in a stressed vowel followed by a consonant no special mark is normally written. Thus, the form signor appears without any special mark for its stress that falls on /0/ as in the longer form signore.
- 10. Because of what has been stated in frames no. 5 through 9 there is no way for you to predict where the stress falls on (a) any word that ends in a consonant and (b) any word that ends in an unaccented vowel letter and that has more than two vowel letters in it. For example, notice where the stress falls in the following cases in which it is represented by the underlined letter.
 - (a) (Porto Said)X 'Port Said' (but) (Bagdad)X
 - (b) (Italia) \overline{X} (but) (Natalia)X [femine given name]
- 11. In these units you are helped in the normally unpredictable cases if you learn the following:

General Rule

When <u>no</u> accent mark appears on the end of a written word, the stressed vowel is represented by:

(a) the <u>last vowel letter</u> in all words ending in a consonant.

examples: (signor)X (Bagdad)X (Beirut)X (Cabul)X (Saigon)X

- (b) the third (when there is one) vowel letter from the end in words ending in -ia, -ie, -ii, -io, -ua, -ue, -ui, -uo.
 examples: (Italia)X (Licia)X (Perugia)X (spscie)X (slio)X (Lucio)X (pomeriggio)X (acqua)X

Exceptions

Exceptions to the above are marked in these units by either:

a dot beneath the vowel letter representing a (a) stressed vowel.

> (glutine)X (Agata)X (glandola)X examples: (Ųdine)X (Napoli)X (Cagliari)X (desidera)X (Porto Said)X (Natalia)X (costui)X 'that man' (Cesare)X 'Caesar' (giovane)X 'young'

- or (b) the special type ε and \mathfrak{d} . (εssere)X (εsserci)X examples: (America)X America! (Genova)X (ordine)X 'order' masculine
- *12. Applying everything that has been said about stress in these eleven frames, in the pauses provided on tape read the following names of cities with the appropriate stress. Your response will be confirmed after each pause.
 - Addis Abeba 'Addis Ababa' (18) Cagliari (It.) (1)
 - (19)Catania (It.) (2) Alcalà
 - Città del Guatemala (20)**(**3) Algeri 'Algiers' Guatemala City
 - (4) Amman
 - (21)'Cologne' Colonia (5)Ankara

(22)

- Copenaghen Copenhagen (23)
- (6) Bagdad Cordova
- (24)'Damascus' (7) Baltimora Damasco 'Baltimore'
- (8) Bangkok
 - (25)Filadɛlfia 'Philadelphia'
- (9) Beirut
- (10)'Berlin' Berlino
- (11)Bogotà
- (12)Boston
- (13) Bucarest 'Bucharest'
- (14) Budapest
- (15)Buenos Aires
- (16)Cabul 'Kabul'
- (17)Caracas

- (26) Helsinki
- (27)'Khartoum' Kartum
- (28) Lagos
- (29)Las Vegas
- (30)'Havana' L'Avana
- (31)'Lisbon' Lisbona
- (32)Los Angeles
- (33) Managua
- (34) Miami

	(35)	Monaco di Baviera	(43)	Santiago
		Munich	(44)	Siviglia 'Seville'
	(36)	Moscow!	(45)	Sofia
	(37)	Nuova Delhi New Delhi	(46)	Tangeri Tangiers
	(38)	<u>Padova</u> 'Padua' (It.)	(117)	Molrico (Molrico)
	(39)	Palermo (It.)	(47)	Tokio 'Tokyo'
	(40)	Pechino Peking	(48)	Tunisi 'Tunis'
	(41)	Rabat	(49) (50)	•
	(42)	Saigon	(50)	<u>Varsavia</u> Warsaw
*13.	Most repre Read	e are many place names that are stressed like <u>Italia</u> , esented by the third vowel the following in the pause onse will be confirmed each	that : lette: es pro	is, on the vowel r from the end. vided on tape. Your
	(1)	Abissinia (country)	(19)	<u>Liguria</u> (It. region)
	(2)	Aquitania (region)	(20)	Macedonia (region)
	(3)	Arabia Saudita (country)	(21)	Malesia (country)
	(4)	Asia (continent)	(22)	Manciuria (territory)
	(5)	California (country)	(23)	Mauritania (country)
	(6)	Cambogia (country)	(24)	Moravia (region)
	(7)	Castiglia (region)	(25)	Nigeria (country)
	(8)	Colombia (country)	(26)	Norvegia (country)
	(9)	Estonia (republic)	(27)	Patagonia (region)
	(10)	Etiopia (country)	(28)	Persia (country)
	(11)	Finlandia (country)	(29)	Polonia (country)
	(12)	Germania (country)	(30)	Russia (country)
	(13)	Giordania (country)	(31)	Siberia (region)
	(14)	<u>India</u> (country)	(32)	Sicilia (It. island)
	(15)	<u>Ischia</u> (It. island)	(33)	<u>Siria</u> (country)
	(16)	<u>Iugoslavia</u> (country)	(34)	Tasmania (island)
	(17)	Liberia (country)	(35)	Thailandia (country)
	(18)	<u>Libia</u> (country)		
		li		

- *14. Relatively few place names end in -ia in Italian. The following are twelve that you should learn. Read them in the pauses provided on tape. Your response will be confirmed each time.
 - (1) Albania
 - (2) Algeria
 - (3) Andalusia
 - (4) Barberia
 - (5) Bulgaria
 - (6) Lombardia (It. region)
 - (7) Nicosia
 - (8) Normandia
 - (9) Pavia (It. city)
 - (10) Tunisia
 - (11) Turchia
 - (12) <u>Ungheria</u>
- *15. What do you think the preceding twelve place names are in English?
- 16. Here are two other place names in -<u>ia</u>. Notice how they contrast with place names in -<u>ia</u>. Repeat.

(Bahia)X 'Baia' [in Brazil] - (Baia)X [city near Naples]
(Romania)X 'Romania' - (Romania)X [the neo-Latin world]

.

17. Some words written with only two vowel letters deserve special comment. We have already seen that whenever the two vowel letters represent two vowel sound-types the absence or presence of the accent mark tells us where the stress falls. Thus:

(Sara)X but (sarà)X (Lia)X but (Noè)X

18. On the other hand, two vowel letters next to each other may represent a semivowel followed by a vowel sound-type. In such cases the absence or the presence of the accent mark tells us whether two vowel sound-types are involved or whether a semivowel plus vowel sound-type is involved. Thus:

(Pia)X but (più)X 'more'

19. Notice that the following words need no accent mark, since the combination <u>qu</u> normally represents /KW/. A translation of either one is here.

(qui)X (qua)X

20. If you check back to Unit IX, frame no. 49, you will be reminded that the letter i in word-final position after a vowel letter may normally stand for either /Y/ or /I/, indifferently. Thus:

mai may be either (/MAY/)X or (/MAI/)X

21. Furthermore, two vowel letters next to each other may represent only one vowel sound-type. Such cases involve ci- or gi-. The absence or presence of the accent mark tells us whether two vowel sound-types are involved or whether only one is involved. Thus:

(Cia)X [feminine given name] but (cia)X this thing; that thing!

(Gia)X [feminine given name] but (già)X 'already'

- *22. Read the following Italian words in the spaces provided on tape. Your response will be confirmed each time. NOTE: For those followed by the number (2) give two pronunciations, first as a one-syllable word and then as a two-syllable word.
 - (1) <u>bue</u> (7) <u>già</u> (13) <u>mia</u> (19) <u>qua</u>
 - (2) <u>ciò</u> (8) <u>giù</u> (14) <u>noi</u> (2)(20) <u>qui</u>
 - (3) <u>cui</u> (2)(9) <u>io</u> (15) <u>piè</u> (21) <u>sei</u> (2)
 - (4) dio (10) <u>lsi</u> (2)(16) pio (22) <u>sii</u> (2)
 - (5) <u>due</u> (11) <u>lui</u> (2)(17) <u>poi</u> (2)(23) <u>stai</u> (2)
 - (6) fui(2)(12) mai (2)(18) può (24) voi (2)

* * * * *

- 23. In addition to what has been said so far, the accent mark in Italian has another function, that is, to show a difference between certain words written with only one vowel letter and other words spelled the same but having different meanings.
- 24. One such pair of contrasting words is the following, which you have already had.

($\grave{\epsilon}$)X as in: $\grave{\underline{\epsilon}}$ qui. (e)X as in: E L ϵ i?

25. The following words (which you have already had) are written with an accent mark to differentiate them from other words (which you have not yet had) spelled the same but having different meanings. Remember these words!

(dà)X as in: glielo dà. (lì)X [the opposite of qui] (sì)X [the opposite of nol (tè)X 'tea'

* * * * *

- 26. In frame no. 3 you were told that the term STRESS primarily means relative loudness. However, you may have noticed another feature that is often involved in stress in Italian.
- 27. Listen to the following contrastive pair very carefully.

(Sara) - (sarà) (Sara) - (sarà)

- *28. Is the stressed vowel of <u>Sara</u> the same length as the last vowel? Listen.

 (Sara)
- *29. Is the stressed vowel of <u>Sara</u> longer or shorter than the last vowel? Listen again.

 (Sara)
- *30. Is the stressed vowel of <u>Sara</u> longer or shorter than the stressed vowel of <u>sara</u>? <u>Listen carefully</u>.

(Sara) - (sarà) (Sara) - (sarà)

31. What we have been trying to illustrate in these last five frames is the following principle:

Generally speaking, stressed vowels in Italian tend to be <u>longer</u> than unstressed vowels. This is especially true of stressed vowels within a word, as in <u>Sara</u>.

Further will be said about this principle in a later unit.

*32.	Is it a fair statement to say that stress in Italian implies greater <u>loudness</u> and usually (though not necessarily) greater <u>length</u> ?
33.	Repeat the following words while keeping the stress principle in mind. (signore)X (italiano)X (Italia)X (Roma)X (bambina)X (tovagliolo)X
	* * * *
34.	The following are the Italian names of the days of the week, beginning with the equivalent of 'Monday.' This sequence is the normal one Italians use in naming the days of the week, the first day being the equivalent of 'Monday.' Pay close attention to stress and notice that the Italian names of the days of the week are not normally capitalized. (lunedi)X (lunedi)X (martedi)X (martedi)X (mercoledi)X (mercoledi)X (giovedi)X (giovedi)X (vernerdi)X (vernerdi)X (sabato)X (sabato)X (domenica)X (domenica)X
35.	Learn the following: (dopodomani)X
* 36.	Imagine that today is Wednesday. Answer the following questions. Your responses will be confirmed on the tape. Che giorno è oggi? - Oggi
	Che giorno sra isri? -
	Che giorno sarà domani? -
	Che giorno era avantieri?-
	Che giorno sarà dopodomani? -

- *37. Imagine that today is Sunday. Answer the questions you will hear. Your response will be confirmed each time. Repeat this drill until you have mastered it!
- *38. Continue as in the two preceding frames, this time imagining that today is Friday.
- 39. The verb <u>fpensare</u> 'to think' used before <u>di</u> + INFINITIVE has the force of 'planning to do something,' 'planning on doing something,' thinking of doing something,' etc.
- *40. Study the following model and in accordance with it answer the questions you will hear. The place expressions together with the appropriate day of the week to be used are translated for you. Your response will be confirmed each time.
 - S: Quando pensa di andare a New York Lei?
 When do you plan to go to New York?
 - R: Vado a New York luned.

 'I'm going to New York (on) Monday.'
 - (1) to school (on) Monday
 - (2) home (on) Tuesday
 - (3) dine out (on) Wednesday
 - (4) to the city (on) Thursday
 - (5) to the country (on) Friday
 - (6) to the mountains (on) Saturday
 - (7) to church (on) Sunday
 - (8) to class (on) Monday
 - (9) to the office (on) Tuesday
 - (10) to the hospital (on) Wednesday
 - (11) to the bank (on) Thursday
 - (12) to Boston (on) Friday

Repeat this drill until you have mastered it!

41. In Unit XXI you learned that 'movement to' or 'location in or at' was normally expressed by <u>a</u> or <u>ad</u> before names of cities or towns. In the preceding 'movement to' drill you had place expressions sometimes preceded by <u>a</u> and sometimes preceded by in. Thus:

```
(a casa)X
(a cena fuori)X
but:

(in città)X
(in campagna)X
(in montagna)X
(in chissa)X
(in classe)X
(in ufficio)X
(in ospedale)X
```

(in banca)X

(a scupla)X

- 42. Whether referring to 'movement to' or 'location in or at' these above-mentioned places, the expressions given are the normal ones used. Thus, for example, a scuola may be translated as 'to school,' 'in school' or 'at school.'
- 43. When, as in drill no. 40, one is referring to such places not so much as buildings or specific locales, but rather with emphasis on the activities normally associated with these places, there is no way to predict whether Italians use a or in. Each place expression must be learned through observation.
- *44. Study the following model and in accordance with it answer the questions you will hear. Use as response cues the phrases given in frame no. 40. Your response will be confirmed each time.
 - S: Dove sarà lunedì Lei? 'Where will you be (on) Monday?'
 - R: Sarò a New York lunedì. 'I'll be in New York (on) Monday.'

* * * * *

45. In drill no. 40 the place expression of the question was repeated in the response. Although this is proper, Italians frequently avoid repeating the place expression. When this happens, however, a PLACE REPLACER must appear next to the verb.

- 46. The normal unemphatic PLACE REPLACER in Italian is <u>ci</u>. It appears immediately before FINITE VERB forms. (See Unit XVII, frame no. 9.)
- #47. In accordance with the following model, answer the questions you will hear by using the cues given. Your response will be confirmed each time.
 - S: Quando pensa di andare a New York Lei?
 'When do you plan to go to New York?'
 - R: Ci vado lunedì. 'I'm going (there) (on) Monday.'
 - (1) Wednesday Monday (2) Saturday (8) Wednesday (9) Tuesday (3) Monday (4) (10) Friday Friday (5) (11)Tuesday Sunday Thursday Thursday (12)
- 48. When a verb appears in an infinitive construction, it is common to find <u>ci</u> attached to the infinitive minus its final -e. Thus: Penso di andarci.
- *49. In accordance with the following model, answer the questions you will hear by using the cues given. Your response will be confirmed each time.
 - S: Quando pensa di andare a New York Lei?
 - R: Penso di andarci lunedì. 'I plan to go (there) (on) Monday.'
 - Sunday (7)Wednesday (1)(2) (8) Tuesday Monday (3) (9) Tuesday Friday (4) Monday (10)Thursday (11)Wednesday (5) Thursday (12)Friday Saturday
- 50. The PLACE REPLACER ci seems to be freely used with movement verbs like fandare, farrivare, fportare, bring, carry.
- 51. This <u>ci</u> is also used with other kinds of verbs; however, sometimes special meanings are involved which may not be readily clear to beginning students. Because of this, use this PLACE REPLACER only with <u>movement</u> <u>verbs</u> until you are sure of its other uses.

* * * * *

XXIII-11

- In order to express the idea of 'on Sundays,' 'on Mondays,' 52. etc., Italian uses la before domenica and il before the other names of the days of the week.
- *****53• Study the following model and in accordance with it answer the questions you will hear by using the cues given. Your response will be confirmed each time.
 - Che cosa fa la domenica Lei? 'What do you do on Sundays?'
 - Vado in chiesa la domenica. "I go to church on Sundays."
 - (1) I work on Mondays.
 - (2) I study on Tuesdays.
 - (3) I don't do anything on Wednesdays.
 - (4) I do my shopping (faccio le spese) on Thursdays.
 - (5) I do my grocery shopping (faccio la spesa) on Fridays.
 - (6) I stay (sto) home on Saturdays.
 (7) I sleep (dormo) on Sundays.

 - (8) I play tennis (gioco a tennis) on Mondays.
 - (9) I go shopping on Tuesdays.
 - (10) I go grocery shopping on Wednesdays. Repeat this drill until you have mastered it!
- ***** 54. Now study the following. You will be asked questions as in Model (a) or model (b). Reply accordingly. Your response will be confirmed each time.
 - Va a New York lunedi? 'Are you going to New York (on) Monday? (a) R: Sì, penso di andarci lunedì. Yes, I plan to go
 - (there)(on) Monday. 1
 - Va a New York il lunedì? Do you go to New York (on) Mondays?!
 - Sì, ci vado ogni lunedì. 'Yes, I go (there) every Monday. 1

*****55• Complete the following statement:

> 'In order to express 'movement to' or 'location in or at! before names of cities or towns, Italian normally uses or

56.	The above holds true for many islands, too, especially the smaller ones. Thus:
	(a Corfù)X (ad Êlba)X
	(ad Ischia)X
	(a Cuba)X (a Malta)X
	(a Taiti)X (ad Haiti)X
57.	Before <u>Corsica</u> , <u>Sardegna</u> , <u>Sicilia</u> and most other geographical place names these same concepts are normally expressed by <u>in</u> .
* 58.	Thus, translate the following into Italian. (a) 'I'm going to Italy.' -
	(a) 'I'm going to Italy.' - (b) 'Are you going to Sicily?' - (c) 'It's in Virginia.' -
59•	With place names that are grammatically masculine, it is, as a rule, preferable to use \underline{nel} (before a consonant) or \underline{nell} (elsewhere) instead of \underline{in} .
* 60.	Thus, translate the following into Italian. The place
	names in these sentences are all masculine. (a) '(S)he's going to Chile.' (use: Cile) -
	(b) 'I'm going to Mississippi.'
	(c) Are you going to the Veneto region?! (use: Veneto) -
	(d) 'It's in the Middle East.' (use: Medio Oriente)
61.	However, even with masculine names the use of in is
	becoming more and more frequent and acceptable, especially

- becoming more and more frequent and acceptable, especially with masculine names of countries and masculine names of states in the U.S.A.
- 62. Thus, you may hear either (in Vietnam)X or (nel Vietnam)X (in Maryland)X or (nel Maryland)X
- *63. Are the place names <u>Vietnam</u> and <u>Maryland</u> masculine or feminine?

_	
64.	The gender of geographical place names may sometimes present a problem to you. However, the following are, as a rule, feminine: a) names of cities and towns b) names of islands c) the following eight states in the U.S.A (Alasca)X (Ariżona)X (California)X (Florida)X (Georgia)X (Lüisiana)X (Pensilvania)X (Virginia)X
* 05•	What is the gender of the following names of islands? (Corsica)X (Cuba)X (Sardegna)X (Sicilia)X
66,	The following are, as a rule, masculine: a) names of oceans, seas, rivers and lakes b) names of most states in the U.S.A.
* 67 .	What is the gender of the following: large bodies of water (Atlantico)X (Pacifico)X (Mediterraneo)X
	Italian rivers (Arno)X (Oglio)X (Piave)X (Po)X (Tevere)X 'Tiber'
	Italian lake (Garda)X
68.	Most other geographical place names are feminine if they end in -a and masculine if they end in something else. The following are five masculine exceptions to this rule: (Canadà)X (Ghana)X (Guatemala)X (Nicaragua)X (Venezusla)X
* 69 .	What would you say is the gender of the following names of continents? Put 'm' for masculine and 'f' for feminine after each name below. (1) America

XXIII-14

(2) ____ Asia ____ (3) ___ Europa ____

70.	Do the sar	me for the following names of countries:
	(1)	_ Afganistan
	(2)	Argentina
	(3)	Canadà
	(4)	Cile
	(5)	Cina
	(6)	Danimarca
	(7)	Germania
	(8)	Giappone
	(9)	_ Guatemala
	(10)	_ Iraq
	(11)	_ Italia
	(12)	_ Libano
	(13)	_ Marocco
	(14)	Portogallo
	(15)	Spagna
	(16)	_ Sudan
	(17)	
*71.	Do the san	me for the following names of islands.
	(1)	Corsica
	(2)	Cuba
	(3)	Sardegna
	(4)	Sicilia
	(5)	Haiti
* 72.	Do the san	ne for the following names of states in the U.S.A.
	(1)	Alabama
	(2)	Alasca
	(3)	California
	(4)	Colorado
	(5)	Florida

	(6)	Kansas
	(7)	Kentucky
	(8)	Lüisiana
	(9)	Maryland
	(10)	Massachusetts
	(11)	Mississippi
	(12)	Nevada
	(13)	Nord Dakota
	(14)	Oh10
	(15)	Pensilvania
	(16)	Virginia
73.	Do the same	e for the following names of Italian regions.
	(1)	Liguria
	(2)	Lombardia
	(3)	Piemonte
	(4)	Toscana
	(5)	Veneto
' 74.	Do the same	e for the following place names.
,	(1)	Nord North
	(2)	Sud South!
	(3)	Est 'East'
	(4)	Ovest 'West'
	(5)	Medio Oriente

*75. Return to the place names of frames no. 67 through no. 74 and express 'movement to' or 'location in or at' by putting a, in, nel or nell' before each one in accordance with the rules stated in frames no. 55, no. 57 and no. 59.

- 76. In response to the preceding frame you should have put: for frame no. 69: for frame no. 70: in for all the feminine ones; nell for no. 1 and no. 10; nel for all the others a for no. 2 and no. 5; in for the for frame no. 71: others in for all the feminine ones; nell for frame no. 72: for no. 1 and no. 14; nel for all the others in for no. 1, 2, 4; nel for no. 3 for frame no. 73: and no. 5 nell for no. 3 and no. 4; nel for frame no. 74: for the others
- *77. What do you think the English equivalents of the place names listed in frames no. 69 through no. 72 are?

TEST A (answers not recorded)

Listed below are some of the place names used in this unit. Each will be pronounced either with its correct STRESS or with an incorrect STRESS. Put a check in column A if the word is pronounced correctly with its proper STRESS. Otherwise, put a check in column B.

		A (correct)	B (incorrect)
1)	Italia	•	(111001100)
2)	Perugia_		
3)	Vdine		· · · · · · · · · · · · · · · · · · ·
4)			
5)			
6)	Porto Sại	.d	
7)		· · · · · · · · · · · · · · · · · · ·	
8)			
9)	Genova _		
10)			
11)			
12)		en	
13)	Bagdad		
14)			
15)			
16)	Etiopia _		
17)	Cabul		
18)			
19)	Normandia		
20)	Baia		
21)	Bogotà _	· · · · · · · · · · · · · · · · · · ·	
22)	Florida _		
23)			
25)	Algeria_		

TEST B (answers not recorded)

You will now hear some Italian words that are written with two vowel letters. Some require a written accent mark on them; others do not. Write the words correctly below as you hear them, including any accent marks that are required.

1)	
2)	****
3)	
4)	••••
5)	***************************************
6)	47-11
7)	
8)	
9)	
10)	
11)	
12)	
13)	
14)	
15)	
16)	
17)	
18)	
19)	
20)	

TEST C (answers not recorded)

You will hear some statements. Check whether they would be true or false if today were Monday.

	true	false
1)	***************************************	
2)		· · · · · · · · · · · · · · · · · · ·
3)		
4)	• • • • • • • • • • • • • • • • • • • 	······································
5)		
6)		
7)		
8)		
9)		
10)		

TEST D (answers not recorded)

	following is a drill designed to test your control of a,
	nel and nell' before geographical place names. You will asked a question about the location of a particular city.
	city names used will be those listed in frame no. 12 of
this	s unit. Incomplete answers to the questions are listed
	ow with a blank for you to fill in the appropriate item
(<u>a</u> , fran	<u>in</u> , <u>nel</u> or <u>nell!</u>) in accordance with the rules stated in nes nos. 55 , 57 and 59 .
1)	Addis Abeba e Etiopia.
2)	Alcalà è Spagna.
3)	Algeri èAlgeria.
4)	Amman è Giordania.
5)	Ankara è Turchia.
6)	Bagdad & Iraq.
7)	Baltimora è Maryland.
8)	Bangkok & Thailandia.
9)	Beirut è Libano.
10)	Berlino è Germania.
11)	Bogotà è Colombia.
12)	Boston è Massachusetts.
13)	Bucarest è Romania.
14)	Budapest & Ungheria.
15)	Buenos Aires è Argentina.
16)	Cabul È Afganistan.
17)	Caracas è Venezuɛla.
	Cagliari È Sardegna.
	Catania è Sicilia.
	Città del Guatemala è Guatemala.
	Colonia è Germania.
	Copenaghen è Danimarca.
	Cordova è Spagna.
24)	Damasco è Siria.

XXIII-21

25)	Filadɛlfia è Pensilvania.		
26)	Hɛlsinki è Finlandia.		
27)	Kartum è Sudan.		
28)	Lagos è Nigeria.		
29)	Las Vegas è Nevada.		
30)	L'Avana è Cuba.		
31)	Lisbona è Portogallo.		
32)	Los Angeles è California.		
33)	Managua ε Nicaragua.		
34)	Miami è Florida.		
35)	Monaco di Baviera è Germania.		
36)	Mosca è Russia.		
37)	Nuova Delhi è India.		
38)	Padova è Veneto.		
	Palermo è Sicilia.		
40)	Pechino È Cina.		
41)	Rabat è Marocco.		
42)	Saigon È Vietnam.		
43)	Santiago èCile.		
44)	Siviglia è Spagna.		
45)	Sofia è Bulgaria.		
46)	Tangeri è Marocco.		
47)	Tokio è Giappone.		
48)	Toronto è Canadà.		
49)	Tunisi è Tunisia.		
50)	Varsavia ὲ Polonia.		

TEST E (not recorded)

Translate the following thoughts into Italian by using only what has been presented so far.

- 1) When do you think you'll be going to New York?
- 2) Do you go to church on Sundays?
- 3) When do you do your grocery shopping, on Saturdays?
- 4) I'm thinking of going shopping in Washington tomorrow.
- 5) Don't you ever stay home?
- 6) I'm playing tennis the day after tomorrow.
- 7) What day will you be arriving in Malta?
- 8) Mr. Jones is scheduled to go to the hospital on Wednesday.
- 9) Wasn't there some salt there the day before yesterday?
- 10) Will you be in the office tomorrow afternoon?
- 11) I go to school every day but I don't like it.
- 12) Are you dining out with Virginia tonight?
- 13) When are you going to go to the bank?
- 14) In the mountains I sleep a lot.
- 15) I don't work in Virginia and I don't work in Maryland. I work in Washington.
- 16) Are you dreaming of Naples? Do you like the Campania region?
- 17) Milan is in the Lombardy region, isn't it?
- 18) I thought it was in the Piedmont region. (HINT: Put this idea into Italian in the form of a question.)
- 19) I'm scheduled to go to Guatemala, but not to Guatemala City.
- 20) I'm going to Genoa on Thursday but I don't go every Thursday.

CLASSROOM ACTIVITY

- 1) Correct test answers.
- 2) Practice reading the place names used in Test A, paying special attention to stress.
- 3) Practice reading the words used in Test B.
- 4) Instructor asks questions selected at random from Test D. Students may also be called upon individually to ask other students the same questions.
- 5) Review the THOUGHT TRANSLATION sentences of Test E selected at random.
- 6) Instructor reads a short paragraph (found in the Instructor's Manual) to the class at normal reading speed. If the class appears not to have understood, one or more readings at normal speed may be given. Then the instructor asks the following questions based on the story. Finally, students should be able to retell the story from memory (in their own words, if possible).

Dove va spesso la signora Riva?
Ci va lunedì?
Chi c'è a Monaco?
Che cosa fa il signor Riva a Monaco?
Dov'è Monaco, nel Portogallo?
Lavora la signora Riva?
Non fa niente?
Di dov'è?
Le piace andare in Germania?

Ci va ogni giorno? Chi chiama ogni sera la signora Riva?

- 7) Similar to activity no. 6, but using another story (also found in the Instructor's Manual) and a series of questions found in the Instructor's Manual.
- 8) *Creative Community Activity* Students participate in the writing of a paragraph or two (similar to those of activities No. 6 and no. 7) about someone going somewhere to do something.

Procedure: Instructor goes to the blackboard. One student provides the opening word, phrase or sentence, which the instructor writes on the board. Students provide other contributions which the instructor also writes on the board, adding to the first part. Students are to use only what they are fairly sure of, and with the instructor's help, a little story is finally created.

XXIII-24

Once the story is finished, students ask one another questions based on it, and as a final step each student should be ready to retell the story.

9) Instructor asks students questions similar to those of activities no. 6 and no. 7, but referring personally to the students.

For example:

- (a) (1) Dove va spesso Lei?
 - (2) Ci va lunedl?
 - (3) Chi c'è a?, etc.
- 10) Each student says in Italian what he or she does on the different days of the week.

UNIT XXIV

- *1. In Unit XVII you learned the word for 'Thanks!' or 'Thank you!' What was it?
- 2. In Unit XVIII you learned the phrases for 'on the left' and 'on the right.' What were they?
- 3. Those utterances each contained a consonant followed by a tongue-flap. Listen again and repeat.
 (g----)X (a s----)X (a d-----)X
- *4. You have already learned that the tongue-flap in Italian is represented by what letter?
- *5. How, then, would you spell the phrases for 'on the left' and 'on the right' in Italian?
 - 6. Because, as we saw it Unit XV, the tongue-flap is heard between vowels in many words in 'colloquial' American English, it is sometimes helpful in pronouncing it after a consonant in Italian to think of a soft, quick vowel right before it. Thus, for a sinistra you might want to think of (a si-ni-st(a)ra), and for a destra you might want to think of (a de-st(a)ra).

pronto)X ready; hello [said on (pronto)X the phone]

(prego)X [used in many cases to (prego)X express such varied ideas as:

giving one permission to go ahead

or
the answer to g---'Thank you!]'

(sempre)X 'always' (sempre)X (tre)X (tre)X 'three' (segretario)X '(male) secretary (segretario)X (segretaria)X '(female secretary' (segretaria)X (Centralino)X 'telephone exchange' (Centralino)X [normally used in calling the telephone

XXIV-1

operator]

(aprile)X	'April'	(aprile)X
(novembre)X	November	(novembre)X
(dicembre)X	December	(dicembre)X
(Africa)X	'Africa'	(Africa)X
(Australia)X	'Australia'	(Australia)X
•		
(Brasile)X	'Brazil'	(Brasile)X
(Francia)X	'France'	(Francia)X
(Grecia)X	'Greece'	(Grecia)X
(Brasilia)X	'Brasilia'	(Brasilia)X
(Francoforte)X	'Frankfurt'	(Francoforte)X
(Londra)X	'London'	(Londra)X
(Alfredo)X	[masculine given name]	(Alfredo)X
(Andrea)X	[masculine given name,	(Andrea)X
•	cognate of Andrew]	
(Cristina)X	[feminine given name]	(Cristina)X
(Griselda)X	[feminine given name]	(Grisɛlda)X
	* * * * *	

8. The infinitive was introduced in Unit XX. So far we have used it as a secondary verb form following a finite verb (defined in Unit XVII). For example:

Mi piace studiare. (infinitive)

'I like to study.'

Penso di <u>andare</u> a New York domani. (infinitive)

'I'm planning on going to New York tomorrow.'

- *9. Notice that in the second example above, a word is used as a connector between the finite verb and the infinitive. What is the word?
- 10. A connector like <u>di</u> occurring in such constructions usually depends on the preceding verb. Thus, <u>fpensare</u> requires <u>di</u> before a following infinitive in order to express the idea of 'planning to do something.'
- 11. In most cases, however, no connector is needed between a finite verb and an infinitive.
- 12. Four verbs that commonly occur in such constructions without any connector are: {desiderare, {volere, {potere} and {dovere}. Except for {desiderare} these are irregular verbs with forms that connot be predicted.

- 13. Study and learn the following: (Desidera)X + INFINITIVE? - (Sì, desidero)X + Do you wish to? INFINITIVE. 'Yes, I wish to' - (Sì, voglio)X + INFINITIVE. (Vuole)X + INFINITIVE? 'Yes, I want to Do you want to? would you like to? (Può)X + INFINITIVE? - (Sì, posso)X + INFINITIVE. Can you? Yes, I can Are you able to? 'Yes, I am able to (Děve)X + INFINITIVE? -(Sì, děvo)X + INFINITIVE Must you? (Sì, děbbo)X + INFINITIVE Do you have to? Yes, I must 'Yes, I have to'
- 14. Of the different forms given in the preceding frame, vuole is often shortened to vuol before an infinitive, and a consonant following puo is usually strongly pronounced.
- *15. How would you say, 'Do you wish to call now?' in Italian?
- *16. How would you say, 'Does he want to listen?' in Italian?
- *17. How about. 'I want to understand'?
- *18. And, 'She can't understand'?
- *19. Translate, 'I'm not able to drink wine.'
- *20. Translate, 'Do I have to go now?'
- *21. Translate, 'Would you like to know where he is?'
- *22. Translate, 'You have to work, don't you?'
- *23. Translate, | don't wish to eat now.
- 24. The verb forms given in frame no. 13 are all PRESENT TENSE verb forms of high frequency. Make sure you learn them.

25. In order to refer to present time ideas such as those referred to by the verb forms of frame no. 13, but with the idea of reserve or deference, Italian uses another tense. Study and learn the following:

```
(Desidererebbe)X + INFINITIVE? - (Sì, desiderersi)X +
 Would you wish to ....?!
                                INFINITIVE.
 Would you want to ....?!
                                Yes, I'd like to....
 Would you like to ....?!
                               (Sì, vorrei )X + INFINI-
(Vorrěbbe)X + INFINITIVE?
 Would you like to ...?
                               TIVE.
                                'Yes, I'd like to.....
                               Vorrei is heard more
                               often than desiderersi.
                                (Si, potrsi)x + INFINI-
(Potrěbbe)X + INFINITIVE?
 'Could you ....?'
                               TIVE.
                                 Yes, I could ....
(Dovrěbbe)X + INFINITIVE?
                                (Si, dovrsi)X +
 'Should you ....?'
                               INFINITIVE.
                                 Yes, I should .....
```

- 26. Because the eight verb forms given in the preceding frame all share the same time reference and differ only in the person referred to they may be considered as belonging to one TENSE.
- 27. Because /RE/or /RE/ is the characteristic sound combination found in all the verb forms of this tense, we shall refer to this tense as the 'RE' TENSE.
- 28. The name 'RE' TENSE may also be helpful in reminding us that one of the uses of this tense, at least, is to express a present idea with REserve or deference.
- *29. Translate, 'Do you wish to begin now?'
- *30. Translate, 'would you wish to begin now?'
- *31. Translate, 'I want to come.'
- *32. Translate, 'I'd like to come.'
- *33. Translate, 'Can he work tomorrow?'
- *34. Translate. 'Could he work tomorrow?'
- *35. Translate, 'She has to ask.'

- *36. Translate, 'She should ask.'
- *37. Translate, 'I shouldn't do anything now.'
- *38. Translate, 'wouldn't you like to learn?'
- *39. Translate, 'Could I smoke here?'

- 40. A verb form that can be considered as belonging to another tense is one used to <u>request</u> that someone do something.
- 41. You have already had some examples of REQUEST FORMS. For example:

scusi 'excuse (me)' from the verb fscusare
porti 'bring' from the verb fportare

- 42. These two forms are used in <u>formal</u> situations when addressing one person.
- 43. A special plural form used in highly formal situations when one wishes to be very polite, simply adds -no. Thus: (Scusino)X

 (portino)X
- 44. REQUEST FORMS may indicate requests with implications ranging from a mild suggestion, invitation or wish to a direct command. The tone of voice used often indicates which meaning is implied.
- 45. Formal REQUEST FORMS of regular -are verbs always end in -i (for the singular) and -ino (for the highly formal plural). Thus:

(arrivi)X (arrivino)X (ascolti)X (ascoltino)X (chiami)X (chiamino)X (cominci)X (comincino)X (domandi)X (domandino)X (fumi)X (fumino)X (giochi)X (giochino)X (impari)X (imparino)X (lavori)X (lavorino)X (mangino)X (mangi)X

XXIV-5

*46. Here are two more.

```
(aspetti)X (aspettino)X 'wait, wait for'
(insegni)X (insegnino)X 'teach'
(parli)X (parlino)X 'speak, talk'
```

*47. What are the infinitives of the three preceding verbs?

48. Observe the following:

```
(Imparo l'italiano.)X 'I'm learning Italian.'

(Ascolto l'italiano.)X 'I'm listening to Italian.'

(Sôgno l'italiano.)X 'I'm dreaming about Italian.'

(Spisgo l'italiano.)X 'I'm explaining Italian.'

(Mi piace l'italiano.)X 'I like Italian.'
```

- 49. In most cases the Italian language is referred to as 1 italiano.
- 50. Normally, however, no <u>l'</u> is present after <u>in</u> and <u>d'</u> (standing for <u>di</u>). Repeat:

- 51. In some cases <u>l</u>' is often omitted after a few verbs like <u>tparlare</u> and <u>tstudiare</u>, especially when <u>italiano</u> immediately follows these verbs. However, students are never wrong if they use <u>l</u>' even in such cases.
- 52. What has just been explained for <u>italiano</u> also applies to inglese 'English.'

* 53•	Translate the following, applying the principles just							
	_	plained. Write out your translation next to the						
	rug.	lish sentences.						
		(1) He speaks English. (2) He's speaking in English.	glish.					
		(3) He never speaks Ital	lian.					
		(4) He has to speak Ita						
		•	mediately after the second					
		(5) I'm studying Italia	n.					
		(6) Do you teach English						
		(7) It's an Italian tead	cher, not an Italian student.					
	The	tape will give you the co	orrect translations.					
		* * * *						
<u>Dril</u>	ls -	Your a	in accordance with each model. answer will be confirmed each Repeat these drills until ave mastered them.					
* 54 •	s:	Desidero studiare.	I wish to study.					
	R:	Che cosa desidera fare?	What do you wish to do?!					
* 55•	s:	Desiderersi studiare.	"I'd like to study."					
	R:	Che cosa desidererebbe fare?	What would you like to do?					
* 56.	s:	Desidera studiare?	Do you wish to study?					
	R:	Sì, desidero studiare.	Yes, I wish to study.					
* 57•	\$:	Desidererebbe studiare?	Would you like to study?					
	R:	No, non desiderersi stud	iare. No, I wouldn't like to study.					
* 58.	s :	Desidera studiare?	Do you wish to study?					
	R:	Sì, desidero studiare ma non desiderererei studiare qui.	Yes, I wish to study but I wouldn't want to study here.					
♦ 59•	8:	Desidero studiare.	I wish to study.					
	R:	Studi	Study					

60. Here are some genderables that can be useful in answering the phone. Memorize them.

MASCULINE

FEMININE

```
'American Embassy' (fA. A.)X (fA. A.)X (guard' (fguardia)X (fguardia)X
```

61. Here are some verbs and verb phrases that can be useful in answering the phone. Memorize them.

```
'to make a mistake'
                         (<del>[sbagliare)X</del>
                                          (<del>[sbagliare</del>)X
You must have dialed
                         (Avrà sbagliato (Avrà sbagliato
the wrong number. 1
                         numero.)X
                                          numero.)X
Who shall I say
                         (Chi la
                                          (Chi la
                         desidera?)X
is calling (her)?
                                          desidera?)X
Who shall I say
                         (Chi lo
                                          (Chi lo
is calling (him)?
                         desidera?)X
                                          desidera?)X
'I'm sorry.'
                         (Mi dispiace.)X (Mi dispiace.)X
This is the office..!
                         (Qui è
                                          (Qui É
                         l'ufficio...)X
                                          l'ufficio...)X
'to stay, remain'
                         (frestare)X
                                          (<del>frestare</del>)X
stay on the line!
                         (Resti in
                                          (Resti in
                         linea.)X
                                          linea.)X
Speaking [= I am
                         (Sôno io.)X
                                          (Sôno io.)X
the one ]
'I'll see if
                         (Vedo se c'è.)X (Vedo se c'è.)X
(s)he is in.
```

62. Here are some other utterances that can be useful in answering the phone. Memorize them.

```
'slowly'
                                    (adagio)X
                   (adagio)X
on the phone!
                                    (al telsfono)X
                   (al telsfono)X
Mr. White's!
                  (del signor
                                    (del signor
                  White)X
                                    White)X
'Mrs. Smith's'
                  (della signora
                                    (della signora
                  Smith)X
                                    Smith)X
Dr. Russo
                  (il dottor
                                    (il dottor
                  Russo)X
                                    Russo)X
the guard at the (la guardia
                                    (la guardia
American Embassy all A.A.)X
                                    all A.A.)X
```

Repeat this frame and the two previous ones several times until you feel you have mastered both the pronunciation and the meaning of the utterances given.

63. You will now hear a series of six short dialogs useful as opening telephone conversations. Repeat each line, imitating as closely as possible. You should review this section several times until you feel you have memorized each dialog. NOTE: 'A' stands for 'American' and 'I' stands for 'Italian.'

I

- A: Pronto?
- I: Desidero parlare con il signor White, per piacere.
- A: Sôno io.

II

- A: Pronto?
- I: Chi parla?
- A: L'ufficio della signora Smith.
- I: C'ὲ la signora, per favore?

III

- A: Pronto...
- I: Parlo con la signorina Jones?
- A: No, sôno la segretaria. Vuol parlare con la signorina?
- I: Sì, per favore.

IV

- A: Pronto. Qui è l'ufficio del signor White.
- I: Con chi parlo?
- A: Con la segretaria del signor White.
- I: Potrei parlare con il signor White, per favore?

V

- A: Pronto. A.A.
- I: Chi è al telsfono?
- A: Parla la guardia all'A.A. Con chi desidera parlare?
- I: Vorrei parlare con il signor White, per favore.
- A: Resti in linea, per favore.

VI

- A: Pronto?
- I: Parla la signora Marchegiano?
- A: Scusi, non parlo molto bene l'italiano. Parli adagio, per favore.
- I: Potrsi parlare con la signora Marchegiano, per favore?
- A: Mi dispiace. Avrà sbagliato numero.
- 64. Here are two short exchanges that might be used to continue some of the previous conversations. Again, repeat each line, imitating very closely. Review this frame several times until you have memorized the two exchanges.

I

- A: Chi lo desidera?
- I: Il dottor Russo.
- A: Aspetti un momento, per favore.

II

- A: Chi la desidera?
- I: Il dottor Russo.
- A: Aspetti un momento, per favore. Vedo se c ::

TEST A (answers not recorded)

You will hear several Italian utterances which should all be pronounced with consonant + tongue-flap. This consonant combination will sometimes be pronounced incorrectly. Put a check in the appropriate column according to whether you hear a correct pronunciation or not.

	I	(correct)	(incorrect)
1)	a destra		
2)	Africa		
3)	Alfredo	~	
4)	Andrea		
5)	aprile		
6)	a sinistra	······································	
7)	Australia		
8)	Brasile		
9)	Brasilia		
10)	Centralino	i	
11)	Cristina		
12)	dicembre		
13)	Francia		
14)	Francoforte		
15)	g Thank yo	ou !	
16)	Grecia		
17)	Griselda_		
18)	Londra		
19)	novembre		
20)	prego		
21)	pronto		
22)	segretaria		
23)	segretario		
24)	sempre		
25)	tre		

(answers not recorded) TEST B

You will hear ten utterances. For each utterance check only one of the four letters ... a, b, c, d, according to which best approximates the thought behind the utterance. Do not expect literal translations!

- 1) (a) Hello? Who is it?
 - (b) Who shall I say is calling?(c) Ready? Who is leaving?

 - (d) Hello? How are you?
- (a) I'll be arriving in Australia tomorrow. 2)
 - (b) I have to go to Australia in two days.
 - (c) He has to leave for Australia day after tomorrow.
 - (d) She must go to Australia tomorrow.
- 3) (a) I'm sorry. I leave for France today.
 - (b) Excuse me, but I'm going to Frankfurt today.
 - (c) Pardon me, but I have to go to Frankfurt today.
 - (d) I know. I want to go to France.
- 4) (a) Yes, I'm scheduled to go to Italy and I should learn Italian well.
 - (b) Yes, I'm going to Italy and I'm learning Italian well.
 - Yes, I'll be going to Italy and I have to learn Italian. (c)
 - (d) Yes, by learning Italian I can go to Italy.
- I want to eat chick-peas. 5) (a)
 - I'd like to eat. What would you like? (b)
 - I feel like eating. What have you got? (c)
 - (d) I wish to eat. Who else?
- 6) (a) Would you speak slowly, please? I want to understand.
 - (b) Could you speak slowly, please? I have to understand.
 - Speak slowly, please. I can't understand. (c)
 - Speak faster, please, so that he won't understand. (d)
- 7) (a) Tomorrow I want you to call Dr. Russo.
 - (b) Call Dr. Russo this morning.
 - (c) Can you call Dr. Russo now?
 - (d) Tomorrow morning call Dr. Russo.
- 8) (a) Can I talk to Mr. White?
 - Can I talk to Mr. White's secretary. (b)
 - Who is talking with Miss White's secretary? (c)
 - Who would like to talk to Mr. White's secretary? (d)

- 9) (a) I could work tomorrow afternoon but I can't come in the next day.
 - (b) I could work tomorrow morning but I can't work in the afternoon.
 - (c) I should work tomorrow but in the afternoon I can't come in.
 - (d) I'd like to work tomorrow afternoon but not the day after tomorrow.
- 10) (a) Hello? Is this Mr. Jones's office?
 - (b) Hello? Do I have Miss Jones's office?
 - (c) Hello? Is Miss Jones in the office?
 - (d) Hello? Is this the office of Mrs. Jones?

TEST C (answers not recorded)

You will hear twenty-four Engl	
	n sentence you hear, write in the
or flovere that best conveys t	fdesiderare, fvolere, fpotere,
English.	one unought expressed in one
1)	
2)	
3)	
4)	
5)	
6)	
7)	
8)	
9)	
10)	
11)	
12)	
13)	
14)	(use: <u>fvolere</u>)
15)	
16)	(use: <u>fvolere</u>)
17)(two	
18)	ways)
19)	
20)	
21)	
22)(two	ways)
23)	
24)	

TEST D (answers not recorded)

You will hear two dialogs and one narrative in Italian, each followed by ten English statements about them. Put a check in the appropriate column according to whether each statement is definitely true or false.

aei	true true	false		true	false
I	1)		III 1)		
	2)	·	2)		
	3)		3)		
	4)		4)		
	5)		5)_ _		
	6)		6)		
	7)		7)		
	8)		8)		
	9)		9)_ _		
	10)		10)		
ΙΙ	1)				
~ _	2)				
	3)				
	4)				
	5)				
	6)	 			
	7)				
	8)				
	9)	· <u></u>			
	10)				

TEST E (not recorded)

Translate the following thoughts into Italian by using only what has been presented so far.

- 1) I'd like to go out to eat tonight but I have no idea of of where I could get some good food.
- 2) Excuse me. Ask over there on the right, please. (said in a highly formal situation addressing more than one person)
- 3) Andrew would like to go to Brazil but he doesn't like Brasilia. He wants to go to Rio.
- 4) When will you be arriving in Greece, Saturday morning?
- 5) You can speak English when you are in London and in Australia, but in Italy you should speak Italian.
- 6) (addressing one person) Study a lot at home. In class you have to listen, understand, and do a lot of talking.
- 7) (addressing one person) I don't want to explain anything in English. Listen carefully. You can understand.
- 8) (addressing one person) Excuse me. I have to wait here. Is it all right if I smoke?
- 9) I should be in tomorrow. Could you call tomorrow morning?
- 11) (addressing two people) Wait here, please. I'll see if he's in.
- 12) (on the phone) Is it possible for you to come over now?

 There's an Italian teacher here and she speaks English very well.
- 13) (on the phone) Hello. Who's this, please?
- 14) (on the phone) Dr. Russo? May I ask who's calling, please?
- 15) (on the phone) I'm sorry. You must have the wrong number.
- 16) (on the phone) Is this Mrs. Marchegiano? Is Cristina in?
- 17) (on the phone) This is the American Embassy guard speaking.
 May I help you?
- 18) (on the phone) I wish to speak with the guard, please.

 Isn't he { around? there?

- 19) (on the phone) Is my presence required this afternoon?

 Do you want me to come in this afternoon?

 I'd like to stay home. I'm not feeling very well.
- 20) (on the phone) Am I supposed to come in this afternoon? Won't Marta be in?

CLASSROOM ACTIVITY

- 1) Correct test answers.
- 2) Practice reading the utterances of Test A, paying special attention to the consonant + tongue-flap combination.
- 3) Review the THOUGHT TRANSLATION sentences of Test E selected at random.
- 4) Instructor reads the first dialog of Test D at normal speed and then asks questions (found in the Instructor's Manual) based on it. The second dialog of Test D is worked on in the same manner.
- 5) With the help of the instructor, students act out the two dialogs of Test D from memory, improvising when they don't remember the exact words.
- 6) With the help of the instructor, students narrate from memory the facts revealed in each of the two dialogs of Test D. Examples of such narrations are found in the Instructor's Manual.
- 7) Instructor reads the narrative of Test D at normal speed and then asks questions (found in the Instructor's Manual) based on it.
- 8) With the help of the instructor, students retell the abovementioned narrative from memory (in their own words, if possible).
- 9) Same as activity no. 8, but this time students imagine that they are Virginia Brosio.
- 10) Guessing Game! Chi &?: Someone gives several clues in Italian about a person known to the other class members. The class tries to guess who the person is. The following are some of the kinds of clues that could lead to one!s identification.
 - (1) È di Milano.
 - (2) Lavora a Palermo.
 - (3) È un uomo.
 - (4) Gli piace mangiare.
 - (5) Non ε giovane.
 - (6) Va a Milano mercoledi.
 - (7) Dovrěbbe ritornare a Palermo sabato.
 - (8) Parla bene l'inglese.
 - (9) Fuma molto.
 - (10) Mangia spesso con il dottor Tambroni.

- (11) Beve vino, non vuole mai birra.
- (12) Va sempre in chiesa la domenica.
- (13) Non fa mai niente a casa.
- (14) Gioca a tennis ogni giorno.
- (15) Potrěbbe lavorare nel Nord, ma non vuole.
- (16) Pensa di andare nel Venezuela in aprile.

VXX TINU

- 1. Here is the word for 'pope.' Listen carefully. (papa) (papa)
- *2. Does the stress on this word fall on the first /PA/ or the second /PA/ of the word? Listen again.
 - 3. So far you have heard the word pronounced with both vowels having the same (or almost the same) length. Listen again and repeat.

(papa)X (papa)X

4. However, you learned in Unit XXIII that Italian stressed vowels (especially within a word) tend to be <u>longer</u> than unstressed vowels. Thus, a more common pronunciation you may hear will have the first /A/ longer than the second. Listen and repeat.

(papa)X (papa)X

5. Notice that as we go from the <u>first vowel</u> to the <u>following</u> <u>consonant</u> there is no break or pause. We may even say that there is SMOOTH TRANSITION as we go from the vowel to the consonant.

(papa)X (papa)X

- 6. In Italian SMOOTH TRANSITION between a vowel and a following consonant is an important feature to remember because
 without it one can change the sound of what the Italian
 listener hears and even change the meaning of what he hears.
- 7. The opposite of SMOOTH TRANSITION involves a slight break or pause before the consonant. In this case the consonant is pronounced somewhat more strongly than it otherwise would. Listen to the following and repeat. You will hear four utterances of a word that has nothing to do with 'pope'. Notice that the first two times the word is pronounced with a short stressed vowel and the last two times with a long stressed vowel.
 - ()X short stressed vowel
 -)X short stressed vowel
 - ()X long stressed vowel
 - ()X long stressed vowel
- 8. What you have just been pronouncing is the word for 'pap,' a special kind of baby food.
- *9. In frame no. 7 was the length of the stressed vowel an important feature of this word?

XXV-1

- *10. In frame no. 7 was the absence of SMOOTH TRANSITION an important feature of this word?
 - 11. For the sake of convenience we will call a consonant that follows a vowel in SMOOTH TRANSITION a SLACK consonant; a strongly pronounced consonant following a slight break or pause we will call a TENSE consonant.
- *12. Is the second /P/ in the Italian word for 'pope' SLACK or TENSE?
- *13. Is the second /P/ in the Italian word for 'pap' SLACK or TENSE?

- *14. Although we have learned that length of a stressed vowel preceding a consonant is <u>not</u> the distinguishing feature of a word (see frames no. 3 and no. 7), we did learn something about the stressed vowel of the Italian word for 'pope' in frame no. 4. Was it that the stressed vowel is usually longer or shorter than the unstressed yowel?
- 15. The same is <u>not</u> true in the Italian word for 'pap', that is, the stressed vowel is not usually pronounced longer than the unstressed vowel. Listen carefully and repeat.

 ()X ()X
- 16. These comments about the length of stressed vowels in Italian lead us to the following generalization:

 In Italian, stressed vowels preceding SLACK consonants are usually longer than stressed vowels preceding TENSE consonants.
- 17. Now listen and repeat the Italian words for 'pope' and 'pap', keeping in mind the principle of vowel length.

 ()X ()X
 'pope' 'pap'

* * * * *

- *18. Write the Italian word for 'pope.'
- 19. So far we have not told you how the Italian word for 'pap' is spelled. Here it is.
 pappa
- 20. Italian writing usually represents a TENSE consonant following a vowel within a word by two like consonant letters.

21. One important exception to this rule is the combination /KW/ which, if TENSE within a word is represented as -qqu-only in the word soqquadro confusion, disorder and related words. Otherwise, it is represented as -cqu-as in acqua.

* * * * *

- 22. So far you have learned that a strongly pronounced consonant following a slight break or pause is called a TENSE consonant. However, this is not the only kind of consonant that an Italian recognizes as being TENSE.
- 23. If instead of the break or pause coming <u>before</u> the consonant, it comes <u>during the production</u> of the consonant, an Italian hears no difference in meaning and again recognizes a TENSE consonant.
- 24. In the case of pappa, then, this quick break or pause may come after the two lips have come together for the TENSE /P/. Listen to the two pronunciations of pappa both with a TENSE /P/. In the first case the break or pause comes before the /P/ and in the second case it comes during the production of the /P/.

 (pappa) (pappa)
- 25. Perhaps the second kind of TENSE consonant is more common than the first. In any case, regardless of which of these ways you choose to pronounce a TENSE consonant, you will never change the meaning of the word. On the other hand, the difference between TENSE and SLACK consonants should always be kept clearly in mind.

* * * * *

26. Here are some words illustrating the contrast between SLACK consonants and TENSE consonants. This list reviews all of the important Italian consonants that present this kind of distinction.

```
SLACK
                             TENSE
              1copy 1
                             (coppia)X couple!
/P/
     (copia)X
                             (libbra)X 'pound'
/B/
     (libra)X 'Libra'
                             (fatto)X 'fact'
/T/
     (fato)X | fate!
                                       (s)he fell
     (cade)X '(s)he falls'
                             (cadde)X
/D/
    (baco)X worm
                                       'Bacchus'
                             (Bacco)X
/K/
                             (fugga)X 'flee!'
     (fuga)X
            flight
/G/
     [ = escape] !
    (bufalo)X buffalo!
                             (Buffalo)X 'Buffalo' [city]
/F/
```

*****27.

28.

*****29.

30.

***** 31.

/V/ (piove)X 'it rains' /S/ (casa)X 'house' /Č/ (Lucio)X 'Lucius' /G/ (agio)X 'ease' /M/ (camino)X 'chimney' /N/ (pena)X 'penalty' /L/ (pala)X 'shovel' /R/ (caro)X 'dear, expensive'	<pre>(piovve)X 'it rained' (cassa)X 'case, box' (luccio)X 'pike' (aggio)X 'premium' (cammino)X 'way' (penna)X 'pen' (palla)X 'ball' (carro)X 'wagon, cart'</pre>
Now let's try a test. You wi	11 hear five of the Italian
words of frame no. 26. Write	
whether you hear a SLACK or a	
(1)	
(2)	
(3)	
(4)	
(5)	
In the preceding frame you sho	uld have written
If you missed any of the five,	return to frame no. 27
and listen again. Here are fi	ve more. Continue as in
(1)	frame no. 27.
(2)	
(3)	
(4)	
(5)	
In the preceding frame you sho	ould have written
If you missed any of these fiv	ve, return to frame no. 29
and listen again. Here are fi	ve more. Continue as before
(1)	
(2)	

32. In the preceding frame you should have written If you missed any of the five, return to frame no. 31 and listen again.

33. In Italian the SLACK-TENSE distinction is important only immediately after a vowel and especially next to a stressed syllable.

- 34. In general, this distinction is important only between vowels.
- 35. In other positions within a word most consonants occur only SLACK. However, in the case of the first seven consonants listed in frame no. 26 the SLACK-TENSE distinction is also important before /L/ or /R/.
- 36. Here are some examples of these seven consonants both SLACK and TENSE before /L/ or /R/.
 - /P/ (replica)X 'reply; (applica)X '(s)he applies replica! [something] (libro)X 1 book 1 (febbraio)X 'February' /B/ **/**T/ (atrīo)X 'entrance (quattro)X | four! hall! /D/ (quadro)X 'painting' (raddrizza)X '(s)he straightens' (acredine)X bitter- (accredita)X (s)he (ac)credits! /K/ ness! /G/ (agrario)X 'agrarian' (aggravio)X 'load, burden' /F/ (africano)X 'Africano' (affresco)X 'fresco'

- 37. So far we have been examining the SLACK-TENSE contrast within isolated words. However, it is important to know that this contrast may also exist within breath groups as one goes from one word to the next.
- 38. We have already been trying to prepare you for this by telling you that after certain words a following consonant was to be pronounced very strongly. (See RECAPITULATION of Units I-X, page 2)
- 39. Although it would be impractical here to try to teach all those words after which a following consonant is to be strongly pronounced, we can give a few guidelines that may be of help.
- 40. Remember, however, that these are simply guidelines to follow and that not <u>all</u> Italians conform to these guidelines 100 percent.

41. Rule no. 1: Of all the consonants listed in frame no. 26 all may occur TENSE in word-initial position except /S/ followed by a consonant!

Thus: (a Sara) pronounced as if written: (assara)

Thus: (a Sara) pronounced as if written: (assara)X but (a Stella)X

- 42. Rule no. 2: Except for /S/ followed by a consonant, a word-initial consonant is TENSE after a stressed vowel.

 Thus: (Sarà lì.) pronounced as if written: (Sarallì.)X

 (Ci sarò domani.) pronounced as if written:

 (Cisaroddomani.)X
- 43. Rule no. 3: Except for /S/ followed by a consonant, a word-initial consonant is TENSE after most one-vowel words that end in a vowel.

```
Thus:
                                  pronounced as if written
      (È Luca.)
                                   (Elluca.)X
      (C'è Bianca)
                                   (Cabbianca.)X
       (Chi c'è?)
                                   (Chiccè?)X
       (È qui Pia?)
                                   (Ecquippia?)X
       (È lì̀ Tina?)
                                   (Ellittina?)X
       (Sì, c'è.)
                                   (Siccè.)X
      (No, non c'à.)
                                   (Nonnoncè.)X
      (Che cos'ε̂?)
                                   (Checcosè?)X
      (Non fa nisnte.)
                                   (Nonfanniente.)X
      (Sta bane.)
                                   (Stabbene.)X
      (Sto male.)
                                   (Stommale.)X
      (E lei?)
                                   (Ellei?)X
      (Ma sì.)
                                   (Massì.)X
      (Non so dov'è.)
                                   (Nonsoddovė.)X
      (Vado a Roma.)
                                   (Vadoarroma.)X
                                   (Valli.)X
      (Va li.)
      (Che può fare?)
                                  (Cheppuoffare?)X
```

- 44. One-vowel words that constitute exceptions to rule no. 3 are:
 - a) the word di

Thus: (di Roma)X - SLACK /R/

b) noun markers

Thus: (la vigna)X - SLACK /V/

- c) pre-verbal object replacers such as <u>ci</u>, <u>mi</u>, etc.
 Thus: (ci vado)X SLACK /V/
 (mi piace)X SLACK /P/
- 45. Rule no. 4: Except for /S/ followed by a consonant, a word-initial consonant is TENSE after qualche and a few other words of more than one vowel.

Thus: (qualche giorno) 'a few days [= one or more days]' pronounced as if written: (qualcheggiorno)X

46. Rule no. 5: The word for 'god,' {dio usually begins with a TENSE consonant after any vowel.

Thus: (Ama Dio.) '(S)he loves God.'

pronounced as if written: (Amaddio.)X

47. Listen carefully and repeat the following contrasts.

with SLACK /K/ with TENSE /K/ (la casa)X (a casa)X the house! 'at home' with SLACK /P/ with TENSE /P/ (mi piace)X (ma piace)X I like it! 'but it is liked' with SLACK /V/ with TENSE /V/ (ci va)X (c'ε Vanda)X '(s)he goes there' 'Vanda is in'

- 48. Remember that the guidelines given here refer to TENSE consonants in breath groups (see Unit IV). Consequently, after any significant pause, word-initial TENSE consonants do not normally occur.
- 49. Neither do they occur after any prolonged vowel or sharp pitch change.
- 50. When you are in doubt regarding word-initial TENSE consonants it is recommended you use SLACK consonants rather than TENSE consonants!
- ♣51. To summarize, would you say that the following statement is accurate?

*Except for the genderable <code>{dio}</code> which usually begins with a TENSE consonant after any vowel, and except for the SLACK /S/ followed by a consonant, all the consonants listed in frame no. 26 normally occur TENSE in word-initial position immediately after:

- (a) a stressed vowel,
- (b) most one-vowel words that end in a vowel,
- (c) qualche and a few other words of more than one vowel.

* * * * *

- 52. Most Italian genderables show differences in form according to whether a SINGULAR idea or a PLURAL idea is meant.
- 53. A difference in form between SINGULAR and PLURAL is referred to as a difference in NUMBER.

XXV-7

Most Italian genderables end in unstressed -o, unstressed -a or unstressed -e in the SINGULAR.

Thus: (italiano)X (scapolo)X bachelor, unmarried (male)!

(posta)X (turista)X (studente)X (insegnante)X

55. In order to form the PLURAL of one of these forms apply the following general rule:

A FEMININE SINGULAR form ending in unstressed -a changes to unstressed -e in the PLURAL; all others change to unstressed -i in the PLURAL.

- *56. Thus, next to the singular items listed below write the plural form after the word due 'two.'
 - (1) un italiano due
 - (2) un'italiana due
 - (3) un posta due
 - (4) una poetessa due
 - (5) uno studente due
 - (6) una studentessa due
 - (7) uno scapolo due
 - (8) <u>un turista</u> <u>due</u>
 - (9) una turista due
 - (10) un insegnante due
 - (11) un'insegnante due
 - (12) una dea la goddessi due
 - 57. You should have written words ending in -e for no.

 For all of the others you should have written words ending in -i.
 - 58. Looking now at the words of frame no. 56, repeat them after the voice on the tape.

- *59. Don't let the following words fool you. Apply the same rule as before and write the plural form after the word due.
 - (1) una mano la handi due
 - (2) un programma la program! due
 - (3) <u>una guardia</u> <u>due</u>
 - (4) <u>una persona</u> <u>due</u>
 - (5) un francese la Frenchman! due
 - (6) una francese la Frenchwoman! due
 - (7) <u>un inglese</u> 'an Englishman' <u>due</u>
 - (8) un'inglese 'an Englishwoman' due
- 60. You should have written words ending in -e for no. For the others you should have written words ending in -i.
- 61. Looking now at the words of frame no. 59, repeat them after the voice on the tape.
- 62. Genderables with singular endings other than unstressed -o, -a, or -e normally show no change in the plural.
- 63. Thus, repeat the following: (due sofà)X (un sofà)X (due caffὲ)Χ (un caffè)X una città)X (due città)X (una virtù)X la virtuel (due virtù)X (due bar)X (un bar)X 'a bar' (un film)X (due film)X (uno sport)X 'a sport' (due sport)X (due crisi)X (una crisi)X 'a crisis' (una gru)X 'a crane' (due gru)X
- 64. Frames no. 55 and no. 62 give you the general plural formation of Italian genderables. Any genderable whose plural is not in accordance with these rules is exceptional and must be learned as an exception.
- 65. Here are a few such exceptions you should learn.

 (un cinema)X 'a movie-theater' (due cinema)X

 (un portacenere)X 'an ashtray' (due portacenere)X

 (un vaglia)X 'a money order' (due vaglia)X

 (una radio)X 'a radio' (due radio)X

(un'ala)X	'a wing'	(due ali)X
(un'arma)X	'a weapon'	(due armi)X
(un bue)X	'an ox'	(due buɔi)X
(un dio)X	_	(due dɛi)X
(un uomo)X		(due uomini)X
(un uəvo)X	'an egg'	(due uova)X

66. When genderables that have both a 'masculine plural' and a 'feminine plural' form are used to refer to people or animals, the 'feminine plural' form is only used to refer to two or more females.

Thus: americane 'Americans' (all female)

67. On the other hand, the so-called 'masculine plural' form referring to people or animals refers either to two or more males or to two or more people or animals at least one of which is male.

Thus: americani 'Americans' (not all female)

- 68. In this connection, <u>i signori White</u> is the normal way of referring to ¹Mr. and Mrs. White · ¹
- 69. Notice from the preceding example that last names do not change for the plural in Italian.

* * * * *

70. Here are some words and phrases that could be useful in receiving messages on the phone. Memorize them.

Genderable (Masculine/Feminine)

busy (foccupato)X (foccupato)X

Verbs

to call back,
to call again! (frichiamare)X (frichiamare)X

to call you again! (frichiamarLa)X (frichiamarLa)X

to return [= to go (fritornare)X (fritornare)X

back, to come back]! (ftornare)X (ftornare)X

'to telephone' (ftelefonare)X (ftelefonare)X

'to call back,
to call again' (fritelefonare)X (fritelefonare)X

'to call you back,

```
Here are some verb forms and verb phrases that could be
71.
     useful in receiving messages on the phone. Memorize them.
     tell him that...! (gli dica che...)X (gli dica che...)X
     *tell her that...
                          (le dica che...)X
                                              (le dica che...)X
                                              (gli dica di
     •tell him to
                          (gli dica di
                          telefonarmi)X
                                               telefonarmi)X
     phone me!
     tell her to
                          (le dica di
                                              (le dica di
     phone me!
                          telefonarmi)X
                                              telefonarmi)X
     *it doesn't matter,
     that's all right'
                          (non importa)X
                                              (non importa)X
                          (richiamerò)X
                                              (richiamerò)X
     *I*11 call back*
     would you like to
     leave a message?
     (literally: 'Do I
     have to relay
                          (děvo riferire
                                              (děvo riferire
     something?1)
                         qualcosa?)X
                                              qualcosa?)X
     •I•11 relay the
                         (riferirò)X
                                              (riferirò)X
     message!
                          (se vuole)X
                                              (se vuole)X
     if you wish!
     O.K., all right,
                          (va bsne)X
                                              (va bene)X
     it's all right'
72.
     Here are some other utterances that could be useful in
     receiving messages on the phone. Memorize them.
     X days from now!
                          (fra X giorni)X
                                              (fra X giorni)X
     shortly [= a little
                          (fra poco)X
                                              (fra poco)X
      while from now 11
                          (fuori città)X
                                              (fuori città)X
     out of town!
     in the afternoon!
                          (nel pomeriggio)X
                                              (nel pomeriggio)X
     for a few days!
                          (per qualche
                                              (per qualche
                         giorno)X
                                              giorno)X
                          (più tardi)X
     !later!
                                              (più tardi)X
     only!
                          (soltanto)X
                                              (soltanto)X
```

Repeat this frame and the two previous ones several times until you feel you have mastered both the pronunciation and the meaning of the utterances given.

- 73. You will now hear a series of seven short dialogs that could be used to continue the telephone conversations of Unit XXIV. Repeat each line, imitating as closely as possible. You should review this section several times until you feel you have memorized each dialog. NOTE:

 'A' stands for 'American' and 'I' stands for 'Italian.'
 - I. A: Mi dispiace. Il signor White & occupato ora. Può ritelefonare più tardi?
 - I: Va bεne, g----.
 - A: Prego. Buon giorno.
 - II. A: Mi dispiace. La signora è occupata ora. Può richiamare più tardi?
 - I: Oh, non posso. Le dica che ha telefonato il dottor Paglia.
 - A: Va bene, dottor Paglia. Riferirò.
 - III. A: Mi dispiace. La signorina non è in ufficio e non so quando ritorna.
 - I: Va bene, g----. Richiamerò domani.
 - A: Prego. Buona sera.
 - I: Buona sera.
 - IV. A: Mi dispiace. Il signor White ora non à in ufficio.

 Dovrèbbe tornare fra poco.
 - I: Per piacere, gli dica di telefonarmi quando ritorna.
 - A: Va bene. Riferirà.
 - V. A: Mi dispiace. Il signor White non à in ufficio. Ritorna nel pomeriggio. Se vuole, il signor White può richiamarLa quando ritorna.
 - I: Oh, bεne.
 - VI. A: Mi dispiace. La signora è fuori città. Ritorna fra tre giorni. Dévo riferire qualcosa?
 - I: No, g----.
 - A: Prego.
 - VII. A: Mi dispiace. Il signor White è fuori città per qualche giorno. Torna in ufficio lunedì. Děvo riferire qualcosa?
 - I: Non importa, g----. Gli dica soltanto che ha telefonato il signor Vegli.
 - A: Va bene, signor Vegli. Riferirà.

TEST A (answers not recorded)

You will hear words that have been introduced in this unit. Write each word with the appropriate spelling as you hear it, paying special attention to SLACK and TENSE distinctions. Each word will be said twice.

1)	24)
2)	25)
3)	26)
4)	27)
5)	28)
6)	29)
7)	30)
8)	31)
9)	32)
10)	33)
11)	34)
12)	35)
13)	36)
14)	37)
15)	38)
16)	39)
17)	40)
18)	41)
19)	42)
20)	43)
21)	44)
22)	45)
23)	46)

TEST B (not recorded)

According to what you have been told in this unit concerning TENSE consonants at the beginning of words, you should be able to pick out which words in the seven dialogs of frame no. 73 might be expected to begin with a TENSE consonant. Return to these dialogs and underline those letters that represent such TENSE consonants. The first dialog is done for you here as an example.

- I. A: Mi dispiace. Il signor White è occupato ora. Può ritelefonare più tardi?
 - I: Va bεne, g----.
 - A: Prego. Buon giorno.

TEST C (answers not recorded)

					short		-		•	
1)										
2) _										_
_ 、										-
										_
										-
6) <u> </u>								,		-
7) _										-
8) _		 								
9) _	· · · · · · · · · · · · · · · · · · ·			······································					 	-
\circ										

TEST D (answers not recorded)

You will hear a genderable that you have had. Write the word as you hear it and put before it un, uno, un!, una or due, whichever is appropriate.

1)
2)
3)
4)
5)
6)
7)
8)
9)
10)
11)
.2)
13)
L4)
15)
16)
17)
18)
19)
20)
21)
22)
23)
24)
\c-\

The following five allow for possibilities.	two possibilities. Give both
26)	
27)	
28)	
29)	
30)	

TEST E (answers not recorded)

You will hear a genderable preceded by the word for 'one' or the word for 'two.' Change the SINGULAR items you hear to the PLURAL by using due; change the PLURAL items you hear to the SINGULAR by using un, uno, un! or una.

1)	19)
2)	20)
3)	21)
4)	22)
5)	23)
6)	24)
7)	25)
8)	26)
9)	27)
10)	28)
11)	29)
12)	30)
13)	31)
14)	32)
15)	33)
16)	34)
17)	35)
18)	36)

TEST F (not recorded)

Translate the following thoughts into Italian by using only what has been presented so far.

- 1) I never go out when it rains.
- 2) I'll be in Rome in a few days. Will you be there?
- 3) When Stella comes in tell her that she has to work this afternoon.
- 4) I don't want three coffees; I'd like two coffees and one tea, please.
- 5) I don't see two men over there. I only see a man and a woman.
- 6) Lucio has to see four films every month, not every two months.
- 7) It's expensive, but he likes it and Vanda gives it to him.*

 *This expression was introduced in Unit XV!
- 8) He shows up with a radio, two paintings, three books, four balls and a shovel.
- 9) Mara wants three eggs and two cups of coffee every morning.
- 10) Is there a university in Perugia? Yes, there is one and I like it a lot.
- 11) Would you like two kilograms of cheese? No, I want two pounds of cheese.
- 12) You don't have to come back tomorrow. Just call tomorrow morning. (addressing one person)
- 13) She never falls in the office. She always falls when she's home.
- 14) (on the phone) I'm sorry. Miss White is busy now. Do you mind calling back later?
- 15) (on the phone) All right, Dr. Russo. I'll tell them.
- 16) (on the phone) Tell him to phone me tomorrow morning when he gets in.
- 17) (on the phone) I can call back if you'd like, but I'd rather wait.
- 18) (on the phone) That doesn't matter. I'll call back in two days.

- 19) (on the phone) I'd like to call you again in three days. Is that all right?
- 20) (on the phone) Tell her that John Bradley called and that I'll be in Rome only for a few days.

TEST G (not recorded)

Write two short narratives, one using only the items listed in ${\tt G}_1$ and another using only the items listed in ${\tt G}_2$.

${\tt G}_{\tt l}$	America	Washington	Antonio	scapolo
	di	ε	ora	Milano
	Spada	a	un	è
	insegnante	е	una	in
	insegna	in	giovane	italiano
	scuola	ε	е	

G ₂	martedì e	ροsso ε	ufficio giovedì	non È
	Rodolfo	in	ε	telefonare
	città	е	dovrei	dovrěbbe
	due	děvo	ma.	giorni
	aspettare	non	ritornare	fuori

CLASSROOM ACTIVITY

- 1) Correct test answers.
- 2) Students read the words of TEST A, paying special attention to SLACK-TENSE distinctions.
- 3) Students read the TEST C sentences, paying special attention to TENSE consonants.
- 4) Two students participate in the reading of each dialog of TEST B, paying special attention to TENSE consonants.
- 5) Study the following model.
 - S: Vuole (soltanto) un sofà? 'Does (s)he (only) want one sofa?'
 - R: No, vuole due sofà. No, (s)he wants two sofas.

Instructor asks the following questions in random order. Student replies as in the model, always using due.

- (1) Insegna in un università?
- (2) Vuole soltanto un sofà?
- (3) Porta soltanto uno studente?
- (4) Mangia soltanto una mela?
- (5) Lavora con un francese soltanto?
- (6) Insegna soltanto un giorno?
- (7) Dovrěbbe lavorare soltanto un pomeriggio?
- (8) Porta soltanto un vino?
- (9) Porta soltanto un'italiana?
- (10) Domanda soltanto un libro?
- (11) Vuole soltanto un caffè?
- (12) Accredita soltanto una banca?
- (13) Domanda un programma?
- (14) Aspetta un signore?
- (15) Arriva con un uomo?
- (16) Ci va con una turista?
- (17) C'era un minuto fa?
- (18) C'era un mese fa?
- (19) Fa uno sbaglio?
- (20) Ritorna fra un mese?
- (21) Aspetta un vaglia?
- (22) Chiama una signora?
- (23) Pensa di andare soltanto in una città?
- (24) Studia con un libro?
- (25) Spisga un numero?
- (26) Può imparare soltanto una cosa?

- (27) sôgna un capitano?
- (28) Gioca con una palla?
- (29) Può portare soltanto una persona?
- (30) Porta un'arma?
- (31) Vorrěbbe mangiare soltanto un upvo?
- (32) Vuole soltanto una bistecca?
- (33) Vuole un chilo di burro?
- (34) Vuole una libbra di formaggio?
- 6) Same as Activity no. 5, but with the questions referring to the student. For example:
 - S: Vuole (soltanto) un Do you (only) want one sofà Lei? sofa?
 - 'No, I want two sofas.' No, voglio due sofà. R:
- 7) Study the following model.
 - S: Vuole due sofà? Does (s)he want two sofas?
 - No, vuole (soltanto) 'No, (s)he (only) wants one un sofà. sofa.

Instructor asks the questions of Activity no. 5 in random order but with the genderables changed to the PLURAL as in the model above. Student replies as in the model, with or without soltanto.

- 8) Same as Activity no. 7, but with the questions referring to the student. For example:
 - S: Vuole due sofà Lei? 'Do you want two sofas?'
 - No, voglio (soltanto) 'No, I (only) want one sofa. R: un sofà.
- 9) Using only the verbs that occur in the previous four activities, instructor asks questions similar to those found in said activities but using other genderables that have already occurred up through Unit XXV.
- 10) Review the THOUGHT TRANSLATION sentences selected at random from TEST F of this Unit and TEST E of Units 21, 22, 23 and 24.
- 11) The following are utterances that might occur in a telephone conversation. Instructor says each one selected at random and after each one a student gives an appropriate response.
 - (1) Pronto? Vorrei parlare con il dottor Veglia.
 - (2) Potrěbbe ritelefonare più tardi?
 - (3) Quando ritorna la signorina? (4) G----. Richiamerò domani.

 - (5) Děvo riferire qualcosa?

- (6) Mi dispiace. Il dottor Russo è fuori città. Può richiamare domani?
- (7) Per piacere, gli dica di telefonarmi quando ritorna.
- (8) Con chi desidera parlare?
- (9) Se vuole, la signorina può richiamarLa quando ritorna.
- (10) La signorina ritorna fra poco. Vuole aspettare?
- (11) Resti in linea, per favore.
- 12) Using only the utterances useful for telephone conversations that have been introduced so far, instructor and student conduct short telephone conversations in which the latter is allowed a certain freedom and initiative in responding.

RECAPITULATION (Units XXI - XXV)

THE TONGUE FLAP IN DIFFERENT POSITIONS

between vowels:	o <u>r</u> a	di	Roma	(Unit	XXI)
syllable-initial:	Roma			(Unit	XXI)
before a consonant:	gio <u>r</u> no			(Unit	XXII)
after a consonant:	p <u>r</u> ego			(Unit	(vixx

THE TRILL (Unit XXI)

Two or more successive tongue-flaps constitute a TRILL, as in:

arriva

è Rosa (pronounced as if written: εrrosa)

STRESS AND VOWEL LENGTH (Unit XXIII)

STRESS in Italian refers to greater <u>loudness</u> and usually (though not necessarily) greater length of vowels.

Stressed vowels are usually pronounced longer when they occur within words as opposed to at the end of words. For example, the first vowel in Sara is usually pronounced longer than the last vowel in sara, and either of these is usually pronounced longer than the unstressed vowel in either word.

In addition, stressed vowels preceding SLACK consonants are usually <u>longer</u> than stressed vowels preceding TENSE consonants. Thus, the first vowel in <u>papa</u> is usually pronounced longer than the stressed vowel in <u>pappa</u>. (Unit XXV)

WORD STRESS AND THE ACCENT MARK (Unit XXIII)

For words that end in a stressed vowel, the stress is shown on the written word by an accent mark, usually written as in the followings words: sofà or sofa!.

General Stress Rule for Other Cases: When no accent mark appears on the end of a written word, the stressed vowel is represented by:

- a) the <u>last vowel letter</u> in all words ending in a consonant. E.g., Cabul
- b) the third (when there is one) vowel letter from the end in words ending in -ia, -ie, -ii, -io, -ua, -ue, -ui, -uo. E.g., Italia, Lucio
- c) the <u>next-to-the last vowel letter</u> in all other cases. E.g., italiano

RECAP. (XXI-XXV) 1

Exceptions to the above are marked in these units by either:

- a) a dot beneath the vowel letter representing a stressed vowel (e.g., Agata, Natalia) or
- b) the special type ε and \circ (e.g., ε ssere, \circ rdine).

ACCENT MARK NOT INDICATING STRESS (Units XXIII)

THE ACCENT MARK is also used:

- a) to indicate that two vowel letters at the end of a word do not represent a stressed vowel followed by a vowel or a semivowel (e.g., più, già) and
- b) to show a difference between certain words written with only one vowel letter and other words spelled the same but having different meanings (e.g., \(\bar{\chi}\) as in \(\bar{\chi}\) qui, but e as in e Lsi).

SMOOTH TRANSITION (Unit XXV)

SMOOTH TRANSITION is what occurs in the pronunciation of an Italian vowel followed by a consonant with no break or pause between the two sounds, as in the word papa or the phrase di Pia.

SLACK CONSONANT (Unit XXV)

A consonant with no break or pause either before it or during its production is a SLACK CONSONANT, as, for example, the second consonant in either papa or di Pia.

TENSE CONSONANT (Unit XXV)

A consonant with a slight break or pause either right before it or during its production is a TENSE CONSONANT, as, for example, the second consonant in either pappa or a Pia (read as if written: appia). Italian writing usually represents a TENSE CONSONANT following a vowel within a word by two like consonant letters.

IMPORTANCE OF SLACK-TENSE DISTINCTION (Unit XXV)

The Italian SLACK-TENSE distinction is important only immediately after a vowel and especially next to a stressed syllable. Although, generally speaking, this distinction is important only between vowels, it is also important before /L/or /R/. Compare: replica and applica, atrio and quattro.

WORD-INITIAL TENSE CONSONANTS IN BREATH GROUPS (Unit XXV)

a) Most Italian consonants may occur TENSE in word-initial position except /S/ followed by a consonant.

Thus: <u>a Pia</u> (pronounced as if written: <u>appia</u>)

a Sara (pronounced as if written: assara)

but: a Stella

RECAP. (XXI-XXV) 2

b) Except for /S/ followed by a consonant, a word-initial consonant is TENSE after a stressed vowel.

Thus: <u>Ci sarò domani</u>. (pronounced as if written: cisaroddomani)

c) Except for /S/ followed by a consonant, a word-initial consonant is TENSE after most one-vowel words that end in a vowel.

Thus: È lì. (pronounced as if written: Ellì)

Sta bene. (pronounced as if written: stabbene)

Exceptions to this rule are:

- (1) the word \underline{di} Thus: \underline{di} Roma (SLACK /R/)
- (2) noun markers
 Thus: la vigna (SLACK /V/)
- (3) pre-verbal object replacers such as <u>ci</u>, <u>mi</u>, etc.
 Thus: <u>ci vado</u> (SLACK /V/)
 mi piace (SLACK /P/)
- d) Except for /S/ followed by a consonant, a word-initial consonant is TENSE after qualche and a few other words of more than one vowel. Thus: qualche giorno (pronounced as if written: qualcheggiorno)
- e) The word for 'god,' dio usually begins with a TENSE consonant after any vowel.

 Thus: Ama Dio. (pronounced as if written: amaddio)

COUNT WORDS AND MASS WORDS (Unit XXII)

Words that can refer to countable items are COUNT WORDS; words that refer to a quantity or a mass of something are MASS WORDS. Upvo is a COUNT WORD; acqua is a MASS WORD.

NOUNS (Unit XXII)

NOUNS are words used to name things like: arrosto, capitano, insalata.

NOUN MARKERS (Unit XXII)

NOUN MARKERS are words or phrases that occur before (i.e., that <u>mark</u>) nouns. For example, the following underlined items are NOUN MARKERS.

un arrosto
uno sbaglio
una persona
un'insalata
un po' di birra
il signore
la signora

UNIT (NOUN) MARKERS (Unit XXII)

Noun markers that mark singular units are called UNIT NOUN MARKERS or, simply, UNIT MARKERS. For example, the first four underlined items under NOUN MARKERS above are UNIT MARKERS. NOTE: the masculine form uno occurs before s + consonant letter, gn, and a few other places; the feminine form uni occurs before vowels.

GENDER: 'MASCULINE' and 'FEMININE' (Unit XXII)

The term GENDER is used to refer to the following MASCULINE-FEMININE distinction.

The terms MASCULINE and FEMININE are used to classify a large number of words into two categories:

- a) those words are MASCULINE which may occur after <u>un</u> (or <u>uno</u>). They are called MASCULINE since <u>most</u> words that are used to refer clearly to male beings may be preceded by <u>un</u> (or <u>uno</u>).
- b) those words are FEMININE which may occur after una (or un!). They are called FEMININE since most words that are used to refer clearly to female beings may be preceded by una (or un!).

Thus:

MASCULINE americano sofa

signora specie persona

FEMININE

capo

GENDERABLES (Unit XXII)

Words (including nouns) that have something to do with gender are called GENDERABLES (literally, 'given to gender').

exclusively
masculine
farrosto
capo

exclusively
feminine
bistecca
persona

masculine/
feminine
tcolombo
tposta
tcane
tinsegnante

finsegnante fartista

RECAP. (XXI-XXV) 4

GENDER OF GEOGRAPHICAL PLACE NAMES (Unit XXIII)

as a rule

as a rule

feminine

masculine

- 1) names of cities and towns
- names of oceans, seas, rivers and lakes
- 2) names of islands
- 2) names of most states in the U.S.A.
- 3) the following eight states in the U.S.A.

Alasca

Ariżona

California

Florida

Georgia

Lüisiana

Pensilvania

Virginia

Most other geographical place names are feminine if they end in -a and masculine if they end in something else. Five masculine exceptions to this rule are: Canada, Ghana, Guatemala, Nicaragua, Venezuela.

NUMBER: 'SINGULAR' AND PLURAL' (Unit XXV)

The term NUMBER is used to refer to the following SINGULAR-PLURAL distinction.

As applied to genderables, the terms SINGULAR and PLURAL are used to classify forms into two categories:

- a) those forms are SINGULAR which may occur after a SINGULAR MARKER like funo.
- b) those forms are PLURAL which may occur after a PLURAL MARKER like due.

FROM SINGULAR TO PLURAL (GENERAL RULES) (Unit XXV)

For similar genderables ending in unstressed -o, unstressed -a or unstressed -e

A FEMININE SINGULAR form ending in unstressed $-\underline{a}$ changes to unstressed $-\underline{e}$ in the PLURAL, all others change to unstressed $-\underline{i}$ in the PLURAL.

singular	<u>plural</u>		
un libro	due libri		
una mano	due mani		
un posta	due posti		
un(a) francese	due francesi		
una studentessa	due studentesse		

For other genderables

Other genderables normally show no change in the PLURAL.

<u>singular</u>	plural
un sofà	due sofà
un bar	due bar
una crisi	due crisi

MASCULINE PLURAL FOR A MIXED GROUP (Unit XXV)

The 'MASCULINE PLURAL' form of a genderable referring to people or animals refers either to two or more males or to two or more people or animals at least one of which is male.

Thus: americani (not all female) but: americane (all female)

DAYS OF THE WEEK (Unit XXIII)

lunedi'Monday'martedi'Tuesday'mercoledi'Wednesday'giovedi'Thursday'venerdi'Friday'sabato'Saturdaydomenica'Sunday'

ON SUNDAYS, ON MONDAYS, ETC. (Unit XXIII)

In order to express the idea of 'on Sundays,' on Mondays,' etc., Italian uses <u>la before domenica</u> and <u>il</u> before the other names of the days of the week.

L'ITALIANO VERSUS ITALIANO (Unit XXIV)

In most cases the Italian language is referred to as l'italiano. Normally, however, no l' is present after in or d' (standing for di) and in some cases it is often omitted after a few verbs like parlare and fstudiare.

Thus: Mi piace l'italiano.

In italiano.

Un insegnante d'italiano.

Parla italiano. (also: Parla l'italiano.)

The same holds true for l'inglese versus inglese.

RECAP. (XXI-XXV) 6

INFINITIVE CONSTRUCTIONS (Units XXIII and XXIV)

<u>Desidero studiare</u>. II wish to study.

Voglio studiare. II want to study.

Posso studiare. I can study.

Děvo studiare. I have to study.

Mi piace studiare. ! I like to study.!

Penso di studiare. II plan on studying.

MEANING OF PRESENT TENSE (Unit XXI)

The most important meaning of the PRESENT TENSE is 'something in progress or in existence at the time of utterance.' This 'something' may be:

- a) a single, durative event

 Chiama ora. (S)he is calling now.
- b) the events leading to a punctual act

 Arriva ora. (S)he is arriving now.
- c) a series consisting of the repetition of an event

 Chiama ogni sera. (S)he calls every evening.
- d) a plan or schedule for something to happen in the future

 (S)he is going to call tomorrow.

 (Chiama domani.

 (S)he is (planning on) calling tomorrow.

 (S)he is due to call tomorrow.

RE! TENSE (Unit XXIV)

The 'RE' TENSE is the tense that has /RE/ or /RE/ in all its verb endings and one of whose meanings is to express a present idea with reserve or deference.

E.g., <u>Desiderersi lavorare</u>.

<u>Vorrěbbe venire?</u>

<u>Potrěbbe cominciare?</u>

<u>Dovrsi domandare</u>.

FORMAL REQUEST FORMS OF REGULAR -ARE VERBS (Unit XXIV)

FORMAL REQUEST FORMS of regular -are verbs always end in -i (for the singular) and -ino (for the highly formal plural). Thus, Lei Loro

arriviarrivinoaspettiaspettinoscusiscusino

RECAP. (XXI-XXV) 7

PLACE OF ORIGIN: DI + (NAME OF CITY OR TOWN) (Unit XXI)

È di Roma.

(S)he is from Rome. ((S)he was born and raised in Rome.)

MOVEMENT TO OR LOCATION IN OR AT (Units XXI and XXIII)

a) a(d) + (name of city or town)

a Riva to Riva! - in Riva!
a Roma to Rome! - in Rome!
ad Ancona to Ancona! - in Ancona!

b) $\underline{a(d)}$ is also used for many islands, especially the smaller ones.

a Corfù ad Êlba a Cuba ad Haiti

c) Before <u>Corsica</u>, <u>Sardegna</u>, <u>Sicilia</u> and most other geographical place names, these same concepts are normally expressed by in.

<u>in Corsica</u> <u>in Italia</u> in Virginia

NOTE: Although with names of countries and states that are grammatically masculine, it is, as a rule, preferable to use nel (before a consonant) or nell! (elsewhere) instead of in, the use of in even in these cases is becoming more and more frequent and acceptable. Thus, you may hear either in Vietnam or nel Vietnam, in Maryland or nel Maryland.

d) When referring to other places not so much as buildings or specific locales, but rather with emphasis on the activities normally associated with these places, there is no way to predict whether to use a or in.

Thus: a scuola a casa a cena

in città
in campagna
in montagna
in chissa
in classe
in ufficio
in ospedale
in banca

THE PLACE REPLACER: CI (Unit XXIII)

To refer to a place previously mentioned, <u>especially with</u> <u>movement verbs</u>, <u>ci</u> is used either before a finite verb or attached to an infinitive minus its final -e.

Quando va a New York?

Ci vado lunedi.
Penso di andarci lunedi.

ANSWERING THE PHONE (Units XXIV and XXV)

Utterances useful in answering the phone are found in the final frames of Units XXIV and XXV.

IVXX TINU

- 1. In Unit XIII the Italian sound-type /S/ was introduced.
- 2. This sound-type is practically identical to one heard in the following English words:

- 3. As you can see from these six examples, the spelling representation of this type of sound in English is varied.
- 4. As a general rule, in Italian the spelling representation of /S/ is:

 \underline{sc} before the letter \underline{e} or \underline{i} (conventional Italian spelling)

and

<u>sci</u> elsewhere.

5. Thus:

(scemo)X 'stupid; fool'
(scena)X 'scene'
(sci)X 'ski'
(scia)X 'Shah'
(sciopero)X 'strike'
(sciupare)X 'to waste, spoil'
(ambasciata)X 'embassy'

- 6. One way to remember the spelling sc is to keep the English word 'fascistic' in mind.
- 7. Exceptions to the rule stated in frame no. 4 do exist, but they are rare.
- 8. Notice, however, that in examples like the above, you should never pronounce a /Y/ after sound-type /S/, regardless of the spelling. Repeat the following:

 (cosciente)X /KOŠÉNTE/ conscious, aware (scientifico)X /SENTÍFIKO/ scientific!
- 9. Note that an unstressed /I/ before a vowel occurs after /S/ in a few words, such as:

10.	In Unit XXV you were introduced to the SLACK-TENSE consonant distinction that is very important in Italian. The sound-type /S/ presents no such contrast since it is always tense between vowels in words like: (pasce)X 'it grazes' (lascia)X 'it leaves [something]' (finisce)X 'it ends' (capisce)X 'it understands'
11.	If a slack sound similar to \(\sigma \) is heard it will more than likely be what was pointed out in frame no. 11 of Unit XX, that is, a sound-type made by some speakers, especially Tuscans instead of sound-type \(\subseteq \) between vowel sounds. Thus, the word pace 'peace' may be pronounced () by some speakers but either pronunciation will be different from that of pasce 'it grazes.'
* 12.	Now you will hear all the Italian words with $/5/$ that you have heard in this unit. Without looking back, try to write them correctly on the lines below.
	(1)(9)
	(2)(10)
	(3)(11)
	(4)(12)
	(5)(13)
	(6)(14)
	(7) (15) (16) (16) (16) (16) (17) (18) (18) (19) (19) (19) (19) (19) (19) (19) (19
	(8)(16)
13.	Check your spelling. You should have written:
	(1) capisce (9) scià (2) cosciente (10) sciare (3) finisce (11) sciente (4) lascia (12) scientifico (5) pasce (13) sciopero (6) scemo (14) sciovia (7) scena (15) sciupare (8) sci (16) ambasciata

14. If you missed the letter <u>i</u> after <u>sc</u> in numbers (2) and (12) don't feel too bad since these two words are exceptions to the rule of frame no. 4. You should, however, have put the special marks involved in numbers no. 9, 10, 11, 12 and 14.

* * * * *

- *15. In Unit XX you were introduced to the dictionary form of a verb and were told its traditional name. What was it?
 - 16. Three kinds of Italian infinitives were presented in Unit XX --- those ending in -are, those ending in -ere and those ending in -ire.
 - 17. These three groupings are important because they help us to talk about large classes of verbs that have features like one of the following three verbs:

 ({-ascoltare})X ({-vedere})X ({-capire})X
- 18. In the discussion that follows, whatever is said about any one verb usually applies to its COMPOUND, that is, the same verb preceded by a prefix (like ri-). Thus, what will be said about fvedere also applies to frivedere isee again.
- 19. No discussion of VERB CLASSES is complete, however, without some mention of SYNCOPATED INFINITIVES.
- 20. A SYNCOPATED INFINITIVE is one that has become shortened from an earlier, archaic form which can be useful in remembering some of the other forms of a given verb.
- 21. The only SYNCOPATED INFINITIVES in Italian are the following together with their COMPOUNDS:
 (bere)X 'to drink,' from an earlier, archaic (bevere)X (dire)X 'to say, tell,' from an earlier, archaic (dicere)X (fare)X 'to do, make,' from an earlier, archaic (facere)X (porre)X 'to place,' from an earlier, archaic (ponere)X (trarre)X 'to draw [=bring forth],' from an earlier, archaic (traere)X

22. Of the SYNCOPATED INFINITIVES, the first three are commonly used verbs, whereas the others are important for their use in COMPOUNDS like the following:

([apporre)X 'to affix'	([attrarre)X	([addurre)X to adduce, allege!
({comporre)X to compose!	(fcontrarre)X to contract	(fcondurre)X to conduct, conduce!
([contrapporre)X to set against, oppose!	([detrarre)X to detract, deduct	(fdedurre)X to deduct, deduce!
([deporre)X to depose!	([distrarre)X 'to distract'	([indurre)X to induce
([disporre)X to dispose!	([protrarre)X to protract	<pre>(fintrodurre)X to introduce [= lead or bring in]!</pre>
([esporre)X to expose	([ritrarre)X to retract	([produrre)X to produce
(fimporre)X to impose!	([sottrarre)X 'to subtract'	([ridurre)X to reduce
(finterporre)X to interpose:		([sedurre)X to seduce
([opporre)X !to oppose!		(ftradurre)X to translate
([posporre)X to postpone:		
([predisporre)X to predispose!		
([preporre)X to place before!		
([proporre)X to propose!		
({suppore)X to suppose!		

* 23. In the case of SYNCOPATED INFINITIVES, the VERB CLASS is determined by the earlier, archaic form. Thus, if CLASS I stands for -are verbs, CLASS II stands for -ere verbs and CLASS III stands for -ire verbs, what class do the SYNCO-PATED INFINITIVES belong to?

* * * * * * XXVI-4

- *24. In Unit XVII you learned something about IRREGULAR verb forms. Would you say that verb forms that follow a 'regular' pattern are REGULAR or IRREGULAR?
 - 25. Most Italian verb forms are predictable because they follow a regular pattern.
 - 26. Most Italian verb forms are REGULAR because they are patterned after the forms of model verbs like the three given in frame no. 17:

 (fascoltare)X (fvedere)X (fcapire)X
 - 27. We have already seen that REGULAR CLASS I verbs have forms like the following in the PRESENT TENSE.

INFINITIVE (to indicate the (to indicate person speaking) another) (ascoltare)X (ascolto)X (ascolta)X (chiamo)X (chiamare)X (chiama)X 'to call' (sognare)X (sôgno)X (sôgna)X to dream!

- *28. What seems to be the vowel that signals the person speaking in these examples?
- *29. How do you say, 'I am fine' in Italian?
- *30. Does the verb form just used end in /0/ or /0/?
 - 31. The ending of \underline{sto} (/2/) is normal since /0/ is \underline{not} normally found at the end of a one-syllable word or a word ending in a stressed vowel.
- *32. What seems to be the vowel that signals a person other than the person speaking?
- *33. How, then, would you express the following ideas in Italian, referring to yourself?

III m	arriving. 1	
1 I m	starting. 1	
t I t m	smoking.	-
IIIm	learning.	_
1 I 1 m	working.	

*34.	Now by using only one word for each of the following, how would you ask, referring to the person you are addressing: 'Are you on the way?' 'Are you beginning?' 'Are you having a smoke?' 'Are you acquiring knowledge?' 'Are you on the job?'
*35•	Translate the following ideas into Italian, referring to a third person every time. 'He is on the way.' 'Anna starts today.' 'He doesn't smoke.' 'Carlo never learns.' 'She is working.'
* 36.	Translate the following, referring to a thing. It is on the way.! It's starting.!
*37.	Is there any difference in Italian between the verb form used to refer to a third person and the verb form used to refer to a thing?
* 38.	Is there any difference in Italian between the verb form used to refer to a person you are addressing and the verb form used to refer to a third person?
*39•	Because of the preceding observations, we could label the form used to refer to a person addressed or a third person or thing the OTHER FORM. We prefer instead to label it the LEI FORM.
* 40.	What is the PRESENT TENSE LEI FORM of the verb {mangiare?
*41.	Give the PRESENT TENSE LEI FORM of the following verbs: fstudiare

[amare	to love	
[richiamare	to call back!	
[ritornare	to return [some-	
	where] !	
[importare	to matter!	
[scusare	to excuse!	-
[s ciare	'to ski'	
[sciupare	to waste, spoil!	-
[lasciare	to leave [some-	
	thing] 1	
[stare	to stay, be!	-
[dare	'to give'	

- 42. Most CLASS I verbs follow the -o/-a pattern with forms derivable from the INFINITIVE.
- *43. Thus, if the prenotare (un pôsto, un tavolo, un libro...)
 has the force of 'to reserve (a seat, a table, a book...),
 translate the following ideas into Italian, using a
 stressed /D/ in the verb form.

'I'm reserving a book.'

'Carlo is not reserving a book.'
'Are you reserving a seat?'

'I always reserve a table
there.'

*44. Study the following model.

S: Gioca qui lunedì?

'Are you playing here

Monday?

R: Sì, gioco qui lunedì. 'Yes, I'm playing here Monday.'

You will hear affirmative questions refering to yourself. Answer each one in the affirmative as in the model. Your response will be confirmed each time. NOTE: If you are unsure of the meaning of any of these sentences or of those in subsequent drills, write the sentence(s) out and ask your instructor.

*45. Study the following model.

S: Non ascolta niente? Don't you listen to anything?

R: No, non ascolto niente. 'No, I don't listen to anything.'

You will now hear negative questions referring to yourself. Answer in the negative as in the model. Your response will be confirmed each time.

* * * * * * XXVI-7

*46. One CLASS I verb with forms that are not derivable from the INFINITIVE and which therefore is classified as an IRREGULAR verb is the verb {andare which you should remember. Give the two PRESENT TENSE forms of this verb that you have had.

(to refer to the speaker) (LEI FORM)

47.	One peculiarity of sever predicted is that some three syllables have the SINGULAR forms on the than on the second vowe following. Repeat. INFINITIVE	with INFINITIVES neir stress in the third vowel from t	of more than PRESENT TENSE The end rather
	(abitare)X to live [= reside]	(abito)X	(abita)X
	(desiderare)X to wish, want!	(desidero)X	(desidera)X
	(applicare)X to apply [something	(applico)X g]	(applica)X
	(accreditare)X to credit, accredit	•	(accredita)X
	(telefonare)X to phone!	(telsfono)X	(telsfona)X
	(ritelefonare)X	(ritelsfono)X	(ritelsfona)X
48.	Like the preceding are	the following whi	ch you should
	learn. INFINITIVE	(to refer to the speaker)	(LEI FORM)
	(accelerare)X to accelerate!	(accelero)X	(accelera)X
	(agevolare)X 'to facilitate'	(agęvolvo)X	(agevola)X
	(considerare)X 'to consider'	(considero)X	(considera)X
	(manipolare)X to manipulate!	(manipolo)X	(manipola)X
	(partecipare)X 'to participate'	(partecipo)X	(partecipa)X
	XXV	I - 8	

49. It is interesting to note that <u>most</u> of the verb forms mentioned in frames no. 47 and no. 48 have English cognates whose primary stress falls on the syllable that corresponds to the stressed syllable in the related Italian word. Compare, for example:

(abita)X	and th	ne English	(inhabit)X
(desidera)X	and th	ne English	(des <u>i</u> re)X
(applica)X	and th	n e English	$(\underline{a}pp\overline{licator})X$
(accredita)X	and th	ne English	(accr <u>e</u> dit)X
(accelera)X	and th	ne English	(accelerate)X
(considera)X	and th	ne English	(cons <u>i</u> der)X
(partecipa)X	and th	ne English	(participate)X
(manipola)X	and th	ne English	(manipulate)X

- *50. Study the following model.
 - S: Applica spesso questo? 'Do you apply this often?'
 - R: No, non applico spesso 'No, I don't apply this questo. often.

You will hear questions referring to yourself. Answer in the negative as in the model. Your response will be confirmed each time.

* * * * *

51. Regular CLASS II verbs have forms like the following in the PRESENT TENSE.

INFINITIVE	(to refer to the speaker)	(LEI FORM)
(vedere)X 'to see'	(vedo)X	(vede)X
(cadere)X 'to fall'	(cado)X	(cade)X
the SYNCOPATED (bere)X	(bevo)X	(beve)X

- *52. What seems to be the vowel that signals the person speaking in these examples?
- *53. Does the same vowel signal the person speaking both for CLASS I verbs and CLASS II verbs?
- *54. What seems to be the vowel that signals a person or thing other than the person speaking?

- *55. Does the PRESENT TENSE LEI FORM of CLASS II verbs end in the same vowel as the PRESENT TENSE LEI FORM of CLASS I verbs?
- *56. Study the following model.
 - S: Cade spesso? Do you fall often?! R: Sì, cado spesso. Yes, I fall often.!

You will hear questions referring to yourself. Answer in the affirmative as in the model. Your response will be confirmed each time.

- 57. Many CLASS II VERBS contain irregularities or peculiarities that should be noted.
- 58. One such peculiarity is that some INFINITIVES are stressed on the second vowel from the end (like <u>vedere</u>) and others are stressed on the third vowel from the end (like <u>piovere</u> 'to rain'). There is no easy way to predict the stress on a CLASS II INFINITIVE. However, <u>most CLASS II INFINITIVE</u>. TIVES are stressed like <u>piovere</u>, that is, on the third vowel from the end.
- 59. Another peculiarity of CLASS II verbs pertains to those with INFINITIVES in -cere, -scere or -gere. For the majority of such verbs the written forms used in the PRESENT TENSE to indicate the person speaking look regular but reflect important sound changes, as illustrated here: INFINITIVE (to refer to (LEI FORM)

the speaker)

the SYNCOPATED

(dire)X (dice)X

to say, tell!

SYNCOPATED verbs in

(-durre)X (-duco)X (-duce)X

(pascere)X (pasco)X (pasce)X

to graze

(leggere)X (leggo)X (legge)X

'to read'

60. Here are two new CLASS II verbs. Repeat them and learn them.

s, answer the preceding talian.	g questions
	g questions
	g questions
I contains many highly wing PRESENT TENSE form be familiar to you.	_
to refer to	(LEI FORM)
he speaker) (ho)X	(ha)X
(piaccio)X	(piace)X
·	(sa)X
(děvo)X or (děbbo)X	(děve)X
X(osscq)	(può)X
(voglio)X	(vuole)X
(sôno)X	(ὲ)X
(faccio)X	(fa)X
	(pone)X
(pongo)X	(10110)11
	(piaccio)X (so)X (děvo)X or (děbbo)X (posso)X (voglio)X (sôno)X

* 64.	Translate the following into I I don't have anything.	talian.
	Is she liked?	-
	'I don't know if I'm liked.	
	He doesn't know what I have.	
	Do you have to work tomorrow?	
	'I don't want to work but I have to.'	
	'I would like to come on Saturday but I can't.'	
	He wants to be liked but he never does anything.	
	'I never do the shopping. I don't like to.'	-
	'I attract but I don't distract.'	-
	'I'm here. What do I have to do?'	
* 65.	Here is a well-known Italian pait into English. L'uomo propone e Dio dispon	·
66.	Repeat this proverb and try to ()X ()X	learn it.
* 67.	Study the following model. S: Piace molto? R: Si, piaccio molto.	'Are you well-liked?' 'Yes, I'm well-liked.'
	You will hear questions referr in the affirmative as in the m confirmed each time.	-
*68.	* * *	'Don't you propose this?' . 'No, I don't propose this.'
	You will hear questions referr in the negative as in the mode confirmed each time.	
	* * * *	

XXVI-12

69.	Regular CLASS III verbs the PRESENT TENSE. INFINITIVE	to refer to the speaker)	ollowing in (LEI FORM)
	(capire)X !to understand!	(capisco)X	(capisce)X
	(finire)X to end, finish!	(finisco)X	(finisce)X
	<pre>(riferire)X</pre>	(riferisco)X	(riferisce)X
* 70.		just a vowel signaling ples, a two-syllable end	-
* 71.	And what two-syllable ething other than the pe	ending here signals a peerson speaking?	erson or
* 72.	often occurs followed	is a regular CLASS III by an INFINITIVE. How to ideas in Italian using there?! -	would you
	'Wouldn't you rather wathere?'	ait over 	

*73. Study the following model.

tomorrow. 1

'I'd rather stay home

S: Riferisce a Washington Lei?

Do you report

[= submit reports]

to Washington?!

R: Sì, riferisco a Washington.

'Yes, I report to Washington.'

You will hear questions referring to yourself. Answer in the affirmative as in the model. Your response will be confirmed each time.

* * * * *

74. Most CLASS III verbs have forms like {capire. However, a small group of CLASS III verbs (about twenty) have forms like the following in the PRESENT TENSE.

			(
	INFINITIVE	(to refer to the speaker)	(LEI FORM)
	(sentire)X 'to hear'	(sento)X	(sente)X
	(dormire)X 'to sleep'	(dormo)X	(dorme)X
	(aprire)X 'to open'	(apro)X	(apre)X
	(partire)X 'to leave' [as when	(parto)X going on a trip]	(parte)X
* 75.	Notice that these verbs - /ÍŠE/. Which of the which are like the majo (sento) (capiso a b	following forms are F	REGULAR, that is SS III?
76.	Several CLASS III verbs that is, forms that can ing PRESENT TENSE forms INFINITIVE	not be predicted. Le	
	(fuggire)X to run away, flee!	(fuggo)X	(fugge)X
	(venire)X !to come!	(vengo)X	(visne)X
	(salire)X 'to go up'	(salgo)X	(sale)X
	(uscire)X Ito go out!	(Esco)X	(ssce)X
*77.	Translate the following 'It's going to open th 'It leaves tomorrow mo 'I'm not running away. 'When is Miss White co 'I'm not coming tomorr 'I'm leaving [= going 'I'm leaving [= going now.' 'I'm going upstairs no He's not going out; he Would you rather go ou night?'	is afternoon	
	-IVXX	-	

*78. Study the following model.

S: Parte fra poco? Are you leaving soon?!

R: Sì, parto fra poco. 'Yes, I'm leaving soon.'

You will hear questions referring to yourself. Answer in the affirmative as in the model. Your response will be confirmed each time.

* * * * *

- *79. Repeat the following verb forms. What is the meaning of the ending -o or isco?

 (ascolto)X (vedo)X (capisco)X
- *80. Thus, comparing the following English translations with the above, ----- 'I listen,' 'I see,' and 'I understand,' what does the English word 'I' correspond to in the Italian words?
- *81. Translate the following into Italian:

"I'm finishing."

- 82. As we see from the preceding examples, the idea of the person speaking, expressed in English by the word 'I' is not expressed in Italian by any word separate from the verb form.
- 83. However, Italian does have a special word used to indicate the person speaking whenever no verb form is present. The word is <u>io</u>, uncapitalized within a sentence. Repeat the following examples.

(Io.)X
(Io no.)X
(Non io.)X
(Non io.)X
(Anche io.)X
(Anche io.)X
(Neanche io.)X
(Neanche io.)X
(Neanchio.)X
(Soltanto io.)X
(E io?)X
(Ed io?)X
(Anchio.)X
(I.!
(In no.!
(In no.)
(In no.!
(

- 84. Of the preceding examples of words used before <u>io</u>, <u>anche</u> and <u>neanche</u> usually appear as <u>anch</u> and <u>neanch</u> respectively before any vowel, and <u>e</u> frequently appears as <u>ed</u> before a vowel (especially if the vowel is /E/ or /E/.
- 85. The word <u>io</u> may be used together with verb forms like <u>studio</u>, <u>bevo</u>, <u>finisco</u>, but when so used it usually adds emphasis to the idea of 'I' and contrasts or comparisons like the following are often involved.

Mario non studia, ma io studio.

'Mario doesn't study, but I study.'

Maria lavora, ma io studio.

Maria works, but I study.

Carlo studia e anchio studio.
Carlo studies and I study, too.

* * * * *

86. Similarly, the idea of the person addressed, expressed in English by the word 'you' is not normally expressed in Italian by any word separate from the verb form in examples like:

you study! - (studia)X you drink! - (beve)X you finish! - (finisce)X

*87. However, Italian does have a special word used to indicate the person being addressed whenever no verb form is present. The word is <u>Lei</u>, preferably capitalized. Translate the following into Italian.

Not you.

You, too.

Only you.

And you?

-

88. The word <u>Lei</u> may be used together with verb forms like studia, <u>beve</u>, <u>finisce</u>, and it usually is in opening questions like:

(Studia Lei?)X Do you study?

89. In addition, <u>Lei</u> may be used with a verb form to add emphasis to the idea of 'you,' to clarify who is meant, or simply because a contrast or comparison like the following is involved.

Io lavoro ma Lei studia. II work but you study.

Io studio. Studia anche Lai? I study. Do you study, too?

- The idea of a third person expressed in English by the 90. word 'she' or 'he' is not normally expressed in Italian by any word separate from the verb form in examples like:
 - !(s)he studies! -(studia)X
 !(s)he drinks! -(beve)X
 !(s)he finishes! -(finisce)X
- ***** 91. However, Italian does have special words used to indicate a third person whenever no verb form is present. The usual words are lsi (uncapitalized) for 'she' and lui (uncapitalized) for the. Translate the following into Italian.

Not she. 'He, too.' Only her. And him? He and she.

Either of these two words may be used together with verb 92. forms like studia, beve, finisce, but when so used they usually (a) add emphasis to the idea of 'she' or 'he,' (b) clarify who is meant, or (c) involve contrasts or comparisons like the following:

Lui lavora ma lei studia.

'He works but she studies.'

Lui studia. Studia anche lei? 'He studies. Does she study, too?'

- 93. As we saw in frame no. 36, the idea of 'it' is not normally expressed in Italian by any word separate from the verb form in examples like:
 - It is on the way. (Arriva.)X *It is starting. - (Comincia.)X

*94. Thus, translate the following into Italian.

'It is falling.'	-
'It is grazing.'	-
'It is liked.'	-
'It is ending.'	_
It is leaving (on	
a trip). :	
'It is going up.	

* * * * *

- *95. What name have we decided to give to verb forms like the preceding that may refer to a person or thing other than the person speaking?
 - 96. The verb form used to indicate the person speaking we will henceforth call the IO FORM.

* * * * *

*97. Study the following model.

S: Soltanto Lei? Only you?

R: Sì, soltanto io. 'Yes, only me.'

You will hear verb-less questions as in the model. Reply accordingly, always agreeing with the question. Your response will be confirmed each time. NOTE: The questions are shown here in the text purposely so that you can distinguish between Lei 'you' and lei 'she.'

- (1) Lui e lɛi?
- (2) Anche lsi?
- (3) Io e lui?
- (4) Soltanto io?
- (5) Anche io?
- (6) Anche Lei?
- (7) Soltanto Lsi?
- (8) Non io?
- (9) Non 18i?
- (10) Neanch io?
- (11) Neanche Lsi?
- (12) Neanche 18i?
- (13) Neanche lui?

```
*98. Study the following model.
```

S: Chi? Io? 'Who? Me?'

R: Sì, Lei. 'Yes, you.'

(instructions as for the preceding drill)

- (1) Chi? Lui?
- (2) Chi? Io?
- (3) Chi? Lei? (referring to you)
- (4) Chi? Lui e io?
- (5) Chi? Io e Lai?
- (6) Chi? Io e 18i?

* 99. Study the following model.

S: Io gioco oggi. E Lei? 'I'm playing today. How about you?'

(domani)

R: Io gibco domani.

'I'm playing tomorrow.'

You will hear statements followed by short tag questions as in the model. Give a complete answer each time by using the cue given. Your response will be confirmed each time. NOTE: In this drill, questions with /LEY/ are always to be interpreted as referring to you; questions referring to a third person female are always to be answered with 15i she, and questions referring to a third person male are always to be answered with 10i.

/- \		/	
(\bot)	anch'io	(19)	anche in novembre
(2)	in Germania	(20)	ad Alfredo
(3)	la signora	(21)	spesso
(4)	a Napoli	(22)	anche
(5)	fra poco	(23)	sɛmpre qualcosa
(6)	la guardia	(24)	neanche lsi
(7)	più tardi	(25)	anch ' io
(8)	non	(26)	nonmai
(9)	domenica	(27)	neanch!io
(10)	un po ! di birra	(28)	neanch ' io
(11)	nonmai	(29)	sempre
(12)	soltanto quattro	(30)	nonmai
	giorni	(31)	anch'io
(13)	anche questo	(32)	anche lsi
(14)	due copie	(33)	nonmai
(15)	sempre	(34)	nonmai
(16)	non	(35)	due artisti
(17)	fuori	(36)	anche lui
(18)	un po! d'arrosto	(37)	nonmai

XXVI-19

(38)	giorno	(52)	Udine
(39)	noncaffe	(53)	due giorni
(40)	in inglese	(54)	neanch¹io
(41)	neanche	(55)	domani
(42)	anch¹io	(56)	a Roma
(43)	fra quattro giorni	(57)	nonmolto bene
(44)	oggi e anche domani	(58)	birra
(45)	due penne	(59)	neanch¹io
(46)	non	(60)	fra due minuti
(47)	anch'io	(61)	nel pomeriggio
(48)	anche	(62)	in Australia
(49)	nonnisnte	(63)	nongiovedì
(50)	neanche	(64)	soltanto la domenica
(51)	il sąbato	(65)	nonmai

*100. Study the following model.

S: Děve studiare Lei? Do you have to study?!

R: No, studio soltanto perchè mi piace like to study. I studiare.

This drill introduces a new word, perche. Answer as in the model, using mi piace, le piace, gli piace or Le piace as appropirate. Your response will be confirmed each time.

*101. Study the following model.

S: Perche lavora Lei? Why do you work?!

R: Perchè mi piace Because I like to work. lavorare.

This drill shows how perche has the force of both 'why' and 'because.' Answer accordingly. Your response will be confirmed each time.

TEST A (answers not recorded)

You will hear words that have all occurred so far and which contain the consonant of $\underline{\text{sci}}$ (/ $\underline{\text{S}}$ /) or the consonant of $\underline{\text{ci}}$ (/ $\underline{\text{C}}$ /). Write each word in the appropriate column according to whether the word contains / $\underline{\text{S}}$ / or / $\underline{\text{C}}$ /.

- \	/3/	/¢/
1) 2) 3) 4) 5) 7) 8) 10) 11) 13) 14) 16)		
2) 3)		
4)		
5)		
6)		
7) 01		
a)		
10)		
11)		
12)		
13)		
14 <i>)</i>		
16)		
17)		
17) 18)		
19)		
20)		
21) 22)		
23)		
23) 24)		
25) 26)		
26)		
27) 28)		
20) 29)		
30)		
31)		
32)		
19) 20) 21) 22) 23) 24) 25) 26) 28) 31) 33) 35)		
24) 35)		
36)		

TEST B (answers not recorded)

You will hear some COMPOUND SYNCOPATED INFINITIVES. Give their English cognates.

1)	
2)	
3)	
4)	
5)	
6)	
7)	
8)	
9)	
10)	
11)	
12)	
13)	
14)	
15)	
16)	
17)	
18)	
-	
19)	
20)	
21)	
22)	
23)	
24)	

TEST C (answers not recorded)

You will hear sentences from Drill no. 98. As you hear them, write the INFINITIVE of the finite verb form contained in each sentence.

- \	
Ι)	
2)	
3)	
J /	
4)	
5)	
6)	
1) 2) 3) 4) 5) 6) 7) 8)	
01	
0)	
9)	
10)	
11)	
12)	
13)	
13) 14)	
15)	
16)	
17)	
18)	
19)	
20)	
21)	
22)	
23)	
24)	
25)	
26)	
27)	
28)	

TEST D (answers not recorded)

You will hear a verb form that may be (a) the INFINITIVE or (b) the LEI FORM. For each verb form you hear write the appropriate PRESENT TENSE IO FORM.

1)	24)	
2)	25)	
3)		
4)		
5)		
6)		
7)	30)	
8)		
9)		
10)		
11)	34)	
12)	35)	
13)		
14)		
15)	38)	
16)		
17)		
18)	41)	
19)	42)	
20)		
21)		
22)		
23)		

TEST E (answers not recorded)

You will hear a narrative in Italian followed by twenty English statements. Put a check in the appropriate column according to whether each statement is definitely true or false.

	true	false
1)		
2)		
3)		
4)		
5)		
6)		
7)		
8)		
9)		
10)		
11)		
12)		
13)		
14)		
15)		
16)		
17)		
18)		
19)		
20)		

TEST F (not recorded)

Translate the following thoughts into Italian by using only what has been presented so far.

- 1) Are you leaving anything behind in the office?
- 2) He understands a lot but he never says anything.
- 3) What would you like to drink, a little wine? Why not?
- 4) I'm sorry, but it's very distracting.
- 5) I'd like to reserve a table, please.
- 6) Is there a seat over there?
- 7) When do you see Renata?
- 8) When you play, do you win all the time?
- 9) He has a house in the country, but he never goes there.
- 10) He reports to Rome, but I report to Milan.
- 11) I have to study so I'm staying in tonight.
- 12) I should go up now, but I'd rather wait.
- 13) He sleeps while she works.
- 14) He's not reading anything and I'm not reading either.
- 15) Do you get a lot of rain there?
- 16) I was born and raised in New York, but I live in Washington.
- 17) You have a house in the city, don't you?
- 18) He hears without listening; \underline{I} listen but I don't hear a thing.
- 19) She's the only one who knows where he is. I don't.
- 20) Man proposes and God disposes.

CLASSROOM ACTIVITY

- 1) Correct test answers.
- 2) Students read the words of TEST A, paying special attention to /S/ and /C/.
- 3) Looking at the TEST B answers, students give the corresponding INFINITIVES.
- 4) Looking at the TEST C answers, students give the corresponding PRESENT TENSE IO FORM.
- 5) Looking at the TEST D answers, students make up sentences using the forms shown.
- 6) Instructor reads the narrative of TEST E at normal speed and then asks questions (found in the Instructor's Manual) based on it.
- 7) With the help of the instructor, students retell the abovementioned narrative from memory (in their own words, if possible).
- 8) Same as Activity no. 7, but this time students imagine that they are Carlo Scirri. HINT: In doing this, gli dice automatically becomes mi dice. A sample narration of this kind is found in the Instructor's manual.
- 9) Using the English guidelines below, students enact the telephone conversations referred to in the afore-mentioned story. (Sample conversations are found in the Instructor's Manual.)
 - A. 1. Carmela answers the phone and asks who it is.
 - 2. Carlo identifies himself, greets Carmela and asks what her plans for the day are.
 - 3. Carmela says she has none, that she is very ill and can not go out.
 - 4. Carlo expresses his regret and asks if she has to stay home tomorrow, too.
 - 5. Carmela regrettably answers in the affirmative and asks how he is.
 - 6. Carlo answers 'not bad' and thanks her.
 - 7. Carmela asks Carlo to excuse her because Dr. Russo has just come in and she has to go; she says goodbye.
 - 8. Carlo says goodbye.
 - B. 1. The guard answers the phone by identifying the American Embassy and asks if he can be of any help.
 - 2. Carlo says that he would like to talk to Miss De Filippo.

XXVI-27

- 3. The guard politely asks who is calling her.
- 4. Carlo identifies himself.
- 5. The guard requests that he wait a moment, and says that he will see if she is in.
- 6. Later, the guard regrettably informs him that she is not in and asks if he can call back day after tomorrow.
- 7. Carlo politely asks to know with whom he is speaking.
- 8. The guard identifies himself.
- 9. Carlo asks him if he knows whether Miss DeFilippo is at home.
- 10. The guard answers in the negative, that she is out of town and should be back in two days.
- 11. Carlo thanks him and wishes him a good day.
- 12. The guard replies accordingly.
- 10) Review the THOUGHT TRANSLATION sentences of TEST F selected at random.
- 11) Using sentences from the drills found in this unit (see FRAME ITEMS not in STUDENT TEXT of the Instructor's Manual), instructor asks questions using the PRESENT TENSE IO FORM or the PRESENT TENSE LEI FORM and indicating one of the following: (a) the student, (b) himself or herself, (c) another person (male), (d) another person (female). Student responds as in the model below. Instructor then replies in the affirmative as in the model and the student improvises a final response.

Model.

- S: Studia a Roma? (pointing to student)
- R: Chi? Io?
- S: Sì, Lei.
- R: Sì, studio a Roma. (or) No, studio (someplace else)
- 12) Instructor tries to conduct a conversation with each student by using only what has been introduced so far. Sample questions that might be involved in such conversations are found in the Instructor's Manual. NOTE: If the student knows how to answer using something that has not yet been introduced in these units, he may do so provided what he says does not confuse other students in the class.

IIVXX TINU

- 2. The sound-combination represented by ts is heard in many English words. Sometimes it occurs at the end of a word (as in 'bets') and sometimes it occurs within a word (as in 'Betsy').
- 3. It is <u>not</u> normal to find this sound-combination at the beginning of a word in English.
- 4. Italian has something that sounds very similar to the English sound-combination. Try pronouncing the two English words of frame no. 1 by making the sound-combination TENSE, that is, repeat carefully:

 ()X ()X
- 5. What you just heard was the way an Italian might pronounce the two English words of frame no. 1. Listen again and repeat.

 ()X ()X
- 6. This sound-combination in Italian should be treated as a unit, always strongly pronounced (TENSE). We will represent it here as /TS/.
- 7. In Italian /TS/may occur at the beginning of a word and this is sometimes difficult for English speakers to pronounce. Say ()X and then while only thinking the first syllable, try saying:

 (/TSI/)X (/TSI/)X
- 8. In word-initial position, then, think of an unpronounced vowel before pronouncing syllables like:

 (/TSI/)X (/TSA/)X (/TSU/)X

 (/TSE/)X (/TSE/)X (/TSO/)X

* * * * *

9. Now pronounce the following two English words. (suds)X (sudsy)X

- 10. The sound-combination represented by <u>ds</u> is heard in many English words. Sometimes it occurs <u>at</u> the end of a word (as in 'suds') and sometimes it occurs <u>within a word</u> (as in 'sudsy').
- 11. It is <u>not</u> normal to find this sound-combination at the <u>beginning</u> of a word in English.
- 12. Italian has something that sounds very similar to the English sound-combination. Try pronouncing the two English words of frame no. 9 by making the sound-combination in question TENSE, that is, repeat carefully:

 ()X ()X
- 13. What you just heard was the way an Italian might pronounce the two English words of frame no. 9. Listen again and repeat.

 ()X ()X

14. This sound-combination in Italian should be treated as a unit, always strongly pronounced (TENSE). We will represent it here as /DS/.

15. In Italian /DS/ may occur at the beginning of a word and this is sometimes difficult for English speakers to pronounce. Say ()X and then while only thinking the first syllable, try saying:

(/DSI/)X (/DSI/)X

16. In word-initial position, then, think of an unpronounced vowel before pronouncing syllables like:

(/DSI/)X (/DSA/)X (/DSU/)X (/DSE/)X (/DSE/)X (/DSO/)X (/DSO/)X

* * * * *

- 17. In Italian, as contrasted with English, no word is normally spelled with ts or ds.
- 18. In Italian there is no difference in the spelling representations of the following two sound-types -- /TS/ and /DS/. Some words are spelled with a single z while other words use two z!s.
- 19. The general rule for whether a word is written with one \underline{z} or two $\underline{z}^{\dagger}s$ is the following:

Two \underline{z} 's are normally used only between vowel letters, but not before the semivowel /Y/. In the latter as in other cases, only one \underline{z} is normal.

20. Thus, repeat the following words, carefully pronouncing one sound-type (that is, /TS/) for the left-hand column and the other sound-type -- /DS/ for the right-hand column. Notice that these units use \underline{z} or $\underline{z}\underline{z}$ for the words in the second column, although conventional Italian spelling has no such cut (!) above any z.

/DS) (rażża)X (razza)X 'race [= breed, 'skate' [type lineage | ' of fish] (Lazio)X 'Latium' [Italian (azienda)X business region firm! (zio)X 'uncle' (žero)X 'zero' (pranžo)X dinner [= most important meal of the day]

(Firenze)X 'Florence' (indirizzo)X 'address'

- *21. You have already had /TS/ in the following two Italian words. Write them correctly.

 ()X ()X

 '(s)he straightens' thanks'
- *22. Does the spelling of the two words in the preceding frame follow the general rule mentioned in frame no. 19?
- *23. Here are two new words. Notice their spelling. Which one is an exception to the general rule of frame no. 19?

 (nazista)X

 'nazi'

 'racist'
- *24. Here are two more new words. Notice their spelling. Which one is an exception to the general rule of frame no. 19?

 (ażalsa)X

 (ażardo)X

 lazalea!

 hazard, risk!
- *25. Are both of the following sound-types -- /TS/ and /DS/ represented in conventional Italian spelling by the same letter or letters?
- *26. Would it be easy, therefore, for you to know whether an unfamiliar Italian word spelled with \underline{z} is to be pronounced $/\widehat{TS}/$ or $/\widehat{DS}/$?

- 27. The situation in Italian is complicated by the fact that there are many words spelled with z that are pronounced one way (that is, with T) by some Italians and another way (that is, with D) by other Italians.
- 28. Because it is very difficult to give any simple rule concerning /TS/ and /DS/ in Italian, what will be depicted in these units will be the most usual dictionary pronunciation, that is, the one based on Tuscan. /TS/ will be represented as z or zz and /DS/ will be represented as z or zz and /DS/ will be represented as
- 29. It must be emphasized, however, that acceptable differences from the pronunciation depicted here are to be expected from native speakers of Italian.
- 30. One such noteworthy exception is found in the many Italian speakers who pronounce /DS/ (never /TS/) at the beginning of words spelled with initial z. Here are some words spelled with initial z. Repeat each word, first according to the Tuscan pronunciation depicted, then with initial /DS/. Before pronouncing these words, review frames no. 8 and no. 16.

	1	/TŠ/		/DS	5 /
zappa !hoe!	(Tuscan	pron (unciation))X	()x
zia aunt		()x	()x
zitto quiet,	silent!	()x	()x
zoppo !lame!		()X	() X
zucchero sugar		()X	() X
zuppa !soup!		()x	() x
 	(Tuscai	 /DS/	/ onunciation)	/DS/	/
žebra Izebra!	(rabea	()X	()x

XXVII-4

žslo IzealI	()x	() X
ž ero	() x	() X
žinco Izinc!	() X	() X
ž ona Izone I	() X	() X
ż oo	() X	()x

31. Notice that the last six words given above are all cognates of English words spelled with initial \underline{z} . This fact may help to remind you of which words should (according to dictionaries) be pronounced with initial $/\overline{DS}$.

* * * * *

- *32. Do all consonant sound-types in Italian show the SLACK-TENSE distinction mentioned in Unit 25?
- 33. You have now had five Italian sound-types that you should always treat as TENSE. They are: /N/, /L/, /S/, /TS/ and /DS/. Repeat the following words, pronouncing these five sound-types very strongly!

(bagno)X /BÁNO/ 'bathroom'
(aglio)X /ÁĽO/ 'garlic'
(fascio)X /FÁSO/ 'bundle'
(Venszia)X /VENÉŤSYA/ 'Venice'
(ażiendale)X /ADSYENDÁLE/ 'of the business'

* * * * *

34. In Unit XIII you were told of a regional pronunciation (mainly Central and Southern Italian) that has $/\hat{TS}/$ instead of /S/ after some consonants. Thus, the following three words might be heard with $/\hat{TS}/$ in them. Repeat them here as we advised in Unit XIII, that is, with /S/.

(senso)X/SÉNSO/'sense'(salsa)X/SÁLSA/'sauce'(discorso)X/DISKÓRSO/'speech'

* * * * *

* 35•	Now here is a review appeared so far in the	of all the Italian words that have his unit. As you hear each word,
	repeat it and write	· · · · · · · · · · · · · · · · · · ·
	words have \underline{z} or \underline{z} in (1)	them. (19)
	(2)	(20)
	(3)	(21)
	(4)	(22)
	(5)	(23)
	(6)	(24)
	(7)	(25)
	(8)	(26)
	(9)	(27)
	(10)	(28)
	(11)	(29)
	(12)	(30)
	(13)	(31)
	(14)	(32)
	(15)	(33)
	(16)	(34)
	(17)	(35)
	(18)	_

* * * * *

- 36. /TS/ appears in the frequently used word-ending (or suffix)
 -zione. This suffix corresponds to the English !-tion! or
 !-ction! and sometimes even !-ption.!
- 37. Repeat the following words with this suffix. These words are related to the SYNCOPATED INFINITIVES listed in Unit XXVI, frame no. 22.

```
(posizione)X
                   (trazione)X
                                     (adduzione)X
(composizione)X
                    attrazione)X
                                     (conduzione)X
deposizione)X
                   (contrazione)X
                                      deduzione)X
disposizione)X
                   (detrazione)X
                                      induzione)X
(esposizione)X
                   (distrazione)X
                                     (introduzione)X
(imposizione)X
                   (protrazione)X
                                     (produzione)X
opposizione)X
                   (ritrazione)X
                                      riduzione)X
posposizione)X
                   (sottrazione)X
                                     (seduzione)X
(predisposizione)X
                                     (traduzione)X
(preposizione)X
(proposizione)X
(supposizione)X
```

- *38. Translate the words listed in frame no. 37, almost all of which have English cognates in !-tion! or !-ction.!
 - 39. Here are some more words in -zione. These are related to the verbs fdire (those on the left) and fare (those on the right).

- *40. Translate the words listed in the preceding frame. Don't worry if you don't get the last one.
 - 41. Here are some more words in -zione. These are related to verbs you have already had.
 - (1) (abitazione)X
 - (2) (accelerazione)X
 - (3) (agevolazione)X
 - (4) (applicazione)X
 - (5) (aspettazione)X
 - (6) (considerazione)X
 - (7) (esportazione)X
 - (8) (importazione)X
 - (9) (manipolazione)X
 - (10) (partecipazione)X
 - (11) (prenotazione)X
 - (12) (spiegazione)X
 - (13) (volizione)X
- *42. Try to give the infinitives of the verbs referred to in the preceding frame.

(1)	(7)
(2)	(8)
(3)	(9)
(4)	(10)
(5)	(11)
(6)	(12)
	(13)

- * 43. What are the English cognates of all the words listed in frame no. 41 except agevolazione and prenotazione?
- * 44. Here is a long list of words in -zione. As you hear each one, repeat it and immediately try to give its English cognate before you hear it on the tape.

```
cognates in '-tion'
(addizione)X
(alimentazione)X
                 feeding, state or manner
                 of being nourished!
(ambizione)X
(assimilazione)X
(attenzione)X
(autoriżżazione)X
(aviazione)X
                 'Air Force'
(circolazione)X
(coalizione)X
(collaborazione)X
(concentrazione)X
(condizione)X
(congratulazione)X
(consolazione)X
(contestazione)X
                 'protest'
(continuazione)X
coronazione)X
(costituzione)X
                 'extension' [of time]
(dilazione)X
                 'management'
(direzione)X
(emozione)X
(esagerazione)X
(giustificazione)X
(indicazione)X
(inflazione)X
(informazione)X
(integrazione)X
(intenzione)X
(investigazione)X
(irritazione)X
```

```
(ispirazione)X
(legislazione)X
(limitazione)X
(litigazione)X
manifestazione)X
                    'demonstration'
motivazione)X
narrazione)X
(nazione)X
orazione)X
orientazione)X
porzione)X
(pozione)X
(preoccupazione)X
(promozione)X
(raccomandazione)X
(ratificazione)X
(razione)X
(ripetizione)X
                   'review'
sensazione)X
(situazione)X
soluzione)X
(stazione)X
(trasformazione)X
(vaccinazione)X
(violazione)X
cognates in '-ction'
(affezione)X
(azione)X
(costruzione)X
(frazione)X
(infezione)X
(sezione)X
cognates in '-ption'
(adozione)X
(corruzione)X
(eruzione)X
(interruzione)X
(trascrizione)X
cognate in '-sson'
(lezione)X
```

- 45. As a rule, words in -zione are FEMININE.
- * 46. Translate the following into Italian.

one lesson

'two lessons'

congratulations!

* * * * *

47. In Unit XXVI, frame no. 47 an irregularity of Class I verbs was mentioned. The irregularity involves certain verbs with infinitives of more than three syllables that have the stress in the PRESENT TENSE SINGULAR forms on the third vowel from the end rather than on the second vowel from the end. For example:

INFINITIVE IO FORM LEI FORM (abitare)X (abito)X (abita)X (applicare)X (applica)X

48. An interesting piece of information that may be useful to students concerning such verbs is that from many of them, forms in -zione may be derived. Study and repeat the following.

```
INFINITIVE
               IO FORM
                              LEI FORM
                                           WORD IN -zione
                                           (abitazione)X
                               (abita)X
(abitare)X
               (abito)X
                               (accelera)X (accelerazione)X
(accelerare)X
               (accelero)X
agevolare)X
                               (agevola)X
                                           (agevolazione)X
               (agevolo)
               (applico)X
                               (applica)X
                                           (applicazione)X
applicare)X
                               (assimila)X (assimilazione)X
assimilare)X
               (assimilo)X
collaborare)X (collaboro)X
                               (collabora)X(collaborazione)X
                               congratula)X(congratulazione)X
congratulare)X(congratulo)X
considerare)X (considero)X
                               (considera)X(considerazione)X
esagerare)X
               (esagero)X
                               esagera)X
                                           (esagerazione)X
                               (giustifica)X(giustificazione)X
giustificare)X(giustifico)X
               (indico)X
                               (indica)X
                                           (indicazione)X
(indicare)X
                               (integra)X
                                           (integrazione)X
(integrare)X
               (integro)X
(investigare)X (investigo)X
                               (investiga)X(investigazione)X
                                           (irritazione)X
irritare)X
               (irrito)X
                               (irrita)X
                                           (limitazione)X
                               (limita)X
(limitare)X
               (limito)X
                               (litiga)X
(litigare)X
               (litigo)X
                                           (litigazione)X
                               (manipola)X (manipolazione)X
(manipolare)X
               (manipolo)X
partecipare)X (partecipo)X
                               (partecipa)X(partecipazione)X
                               (presccupa)X(presccupazione)X
(preoccupare)X (preoccupo)X
                               (ratifica)X (ratificazione)X
(ratificare)X
               (ratifico)X
```

49. Notice how the Italian stress on the singular verb forms parallels the English stress on most of the corresponding cognates.

ITALIAN	ENGLISH
(abita)X	(inhabit)X
(accelera)X	(acc <u>e</u> lerate)X
(applica)X	(applicator)X
(assimila)X	(assimilate)X
(collabora)X	(collaborate)X
(congratula)X	(congratulate)X
(considera)X	(cons <u>i</u> der)X
(esagera)X	(exaggerate)X
(indica)X	(<u>i</u> ndicate)X
(integra)X	(<u>i</u> ntegrate)X
(investiga)X	(investigate)X
(irrita)X	(<u>i</u> rritate)X
(limita)X	(l <u>i</u> mit)X
(litiga)X	(l <u>i</u> tigate)X
(manipola)X	(man <u>i</u> pulate)X
(partecipa)X	(part <u>i</u> cipate)X
(presccupa)X	(preoccupy)X

- *50. Now you will hear -zione words from frame no. 48 again. As you hear each one, repeat it and immediately see if you can give its English cognate before you hear it on the tape.
- *51. You will now hear English words from frame no. 49. As you hear each one give the PRESENT TENSE LEI FORM of the corresponding Italian cognate without reading it from frame no. 49. Your response will be confirmed each time.
- *52. Study the following model.
 - S: Vorrei domandare una raccomandazione.

'I'd like to ask for a recommendation.'

R: Domandi una raccomandazione!

!Ask for a recommendation!!

You will hear a statement as in the model. Reply as in the model by using the appropriate REQUEST FORM. Your response will be confirmed each time.

- *53. Study the following model.
 - S: Děvo tradurre? 'Do I have to translate?'
 - R: Si, vorrei una traduzione, per favore.

 'Yes, I'd like a translation, please.'

XXVII-11

Answer the questions you will hear as in the model, by using the appropriate -zione word. Your response will be confirmed each time.

- *54. Study the following model.
 - S: Vorrsi una traduzione, per favore. "I'd like a translation, please."
 - R: Bene; devo tradurre ora?

 Fine! Do I have to translate now?!

This is the opposite of the previous drill. Use the appropriate infinitive in your response which will be confirmed each time.

- *55. Study the following model.
 - S: Quando propongo che cosa faccio?
 'When I propose something, what am I doing?'
 - R: Fa una proposizione.

 'You're making a proposition.'

Answer the questions you will hear as in the model, by using the appropriate -zione word. Your response will be confirmed each time.

- *56. Study the following model.
 - S: Quando autorizza che cosa dà?
 'When you authorize, what are you giving?'
 - R: Do un'autorizzazione. 'I'm giving an authorization.'

Answer the questions you will hear as in the model, by using the appropriate -zione word. Your response will be confirmed each time.

* * * * *

* 57.	Translate	the following into Italian.
	(1)	'a consulate'
	(2)	one loaf of bread! -
	(3)	an Italian' (male) -
	(4)	one man'

* 58. Now translate the following into Ital	ian.
---	------

- (1)a gnome! one mistake (2)
- 'a student' (male) (3)
- (4) 'a strike'
- In Unit XXII you were told that the MASCULINE UNIT MARKER ***** 59. uno (and not un) occurs (among other places) before words that begin with gn. Where else?
 - Another place where uno (and not un) is found is before 60. MASCULINE words beginning with the letter z (whether the z represents /TS/ or /DS/).
 - 61. The following are words from frame no. 35 that begin with the letter z. They are all MASCULINE. Repeat each one used here with its correct UNIT MARKER.

```
(uno zio)X
                        (uno želo)X
(uno zoppo)X
                        (uno žero)X
(uno zucchero)X
                        (uno žinco)X
                        (uno zoo)X
```

- * 62. How do you say, 'He's an uncle' in Italian?
- Without using the word upmo, how do you say, 'He's a lame ***** 63. man! in Italian?
- ***** 64. How do you say, 'It's a zero' in Italian?
- ***** 65. How do you say, 'There's a zoo there' in Italian?
- ***** 66. How do you say, 'She's an aunt' in Italian?
- How do you say, 'one (kind of) sugar' in Italian? ***** 67.
- ***** 68. Without using the words donna or persona, translate 'She's a lame person' in Italian.
- In addition to the preceding cases, uno (and not un) ***** 69. occurs before the relatively few words beginning with pnps-, and x- (representing /KS/), and before any other consonant group not normally found at the beginning of an Italian word.
 - 70. Thus:

(uno pneumatico)X 'a pneumatic tire' 'a (male) psychiatrist (uno psichiatra)X (uno xilografo)X a xylographer [name of a resin] (uno bdellio)X

* 71.	If psicologo and xilofono are the Italian words for 'psychologist' and 'xylophone,' respectively, how would you translate the following sentences into Italian? 'It's a psychologist.' 'It's a xylophone.' *****
. 70	m
* 72.	Translate the following into Italian. (1) one bathroom
	(2) !one risk!
	(3) one (male) student
	(4) one ski!
	(5) one gnome!
	(6) 'one uncle'
	(7) !one race [= breed, lineage]!
	(8) one business firm
* 73.	Is the Italian word for 'one' different from the UNIT MARKER?
* 74.	Does the form of the Italian word for 'one' depend on the word following it?
* 75•	Give the plural of the following items: bagno ażżardo studente sci gnomo zio razza
	azisnda FEMININE
76.	Now repeat the following. (due bagni)X (tre bagni)X (quattro bagni)X (due studenti)X (tre studenti)X (quattro studenti)X (due aziende)X (tre aziende)X (quattro aziende)X
* 77.	Judging from the preceding frame, would you say that the form of the Italian word for 'two,' 'three' or 'four' depends on the word that follows?

- 78. As a matter of fact, although the Italian word for one has various forms, most of the other cardinal numerals in Italian are INVARIABLE (that is, have only one form).
- 79. Repeat the following familiar numerals as in counting.
 Notice that the MASCULINE form uno is used in counting.
 (2cro)X (uno)X (due)X (tre)X (quattro)X
- 80. Now repeat the following numerals:

```
(cinque)X
                151
                           (cinque)X
(sɛi)X
                161
                           (sei)X
                171
(sette)X
                           (sette)X
(atto)X
                181
                           (otto)X
(nove)X
                191
                            (nove)X
(disci)X
               1101
                           (disci)X
```

- 81. In arithmetic, Italians often use the word <u>più</u> for adding and the word <u>meno</u> for subtracting. These words are actually cognates of the English 'plus' and 'minus' respectively.
- 82. Look at the following and repeat: (0 più 0 fa 0.)X

(1 più 1 fa 2.)X

(2 + 2 = 4)X

(3 + 3 = 6)x

(4 + 4 = 8)x

(5 + 5 = 10)X

83. Look at the following and repeat:

(1 meno 1 fa 0.)X

(3 meno 2 fa 1.)X

(5 - 3 = 2)x

(7 - 4 = 3)X

(9 - 5 = 4)x

84. Here are the cardinal numerals from eleven through twenty. Repeat.

```
(undici)X
               1111
                          (undici)X
(dodici)X
               1121
                          (dodici)X
                          (tredici)X
(trędici)X
               1131
(quattôrdici)X *14*
                          (quattôrdici)X
(quindici)X
               1151
                          (quindici)X
               1161
                          (sedici)X
(sedici)X
(diciassette)X 171
                          (diciassette)X
(diciptto)X
               1181
                          (diciptto)X
(diciannove)X
              1191
                          (diciannove)X
(venti)X
               1201
                          (venti)X
```

85. Look at the following and repeat: (6 + 6 = 12)X

(7 + 7 = 14)X

(8 + 8 = 16)x

(9 + 9 = 18)X(10 + 10 = 20)X

86. Look at the following and repeat:

(11 - 5 = 6)X

(13 - 6 = 7)X

(15 - 7 - 8)x

(17 - 8 = 9)X

(19 - 9 = 10)X

- 87. In arithmetic, the question corresponding to, 'How much is!
- *88. Try answering the following Quanto fa? questions. Your response will be confirmed each time.
 - (1) Quanto fa 0 + 1?
 - (2) 2 + 3?
 - $(3) \cdots 4 + 5?$
 - (4) 6 + 7?
 - (5) 20 7?
 - (6) 18 9?
 - $(7) \dots 16 11?$
 - $(8) \dots 14 13$?
 - $(9) \dots 8 + 10?$
 - (10) 12 2?
- *89. Now do the same with the following questions, not shown here.

TEST A (answers not recorded)

You will hear all of the words found in frame no. 35. As you hear each word, write it below. Be sure to differentiate especially between \underline{z} and \underline{z} .

1	
2	
2	
3,	
4)	
5)	
6	
7	
Ŕ	
0 1	
9,	
TO	
11)	
12)	
13	
1 L	
7-7	
15/	
16	
17)	
18)	
19	
201	
20,	
21	
22	
23)	
24)	
25	
261	
20)	
27	
28)	
29)	
30)	
1 2 3 4 5 6 7 8 9 0 1 1 2 3 4 5 6 7 8 9 0 1 1 2 1 2 1 2 2 2 2 3 3 3 3 3 3 3 3 3 3	
321	
22 /	
22/	
34	
35)	

TEST B (answers not recorded)

You will hear words in -zione. As you hear each one, write the INFINITIVE that corresponds to it.

1)_	
2)_	
3) _	
4) _	
10)_	
14)_	
15)_	
16)	
20)	

TEST C (answers not recorded)

You will hear some INFINITIVES. As you hear each one, write its PRESENT TENSE LEI FORM.

1)	
2)	
3)	_
4)	
5)	
6)	_
7)	
8)	_
9)	
10)	
11)	
12)	_
13)	
14)	
L5)	
16)	_
17)	_
	_

19)______ 20)_____

TEST D (not recorded)

For each of the LEI FORMS of TEST C write the word in -zione that corresponds to it.

1)	
2)	
3)	
4)	
5)	
6)	
7)	
8)	
9)	
10)	
11)	
12)	
13)	
14)	
15)	
16)	
17)	
18)	
19)	
20)	

TEST E (answers not recorded)

You wi	111 /	hear	a GEI	VDER!	ABLE	that	you	have	had.	Writ	e	the	word
as you	ı he	ar it	and	put	befo	ore i	.t <u>un</u>	uno,	<u>un</u> 1,	una	or	due	<u>و </u>
whiche													
_ \													

		1)
(two ways		
		7)
		8)
		9)
		10)
		11)
_ (two ways)		
		13)
_ (two ways)		14)
		15)
		16)
		17)
		18)
		19)
		20)
_ (two ways)		21)
_		22)
		23)
		24)
		25) <u> </u>
		26) <u> </u>
		27)

XXVII-21

	ITALIAN	473
28)		
29)		
30)		
31)		
32)		
33)		
34)		
35)		
36)		
37)		(two ways)

TEST F (answers not recorded)

You	will	hear	some	Quanto	fa.	?	que	sti	ons.	For	each	one
writ	te a	number	ind	icating	the	answ	er	on	the	lines	below	٧.

1)
2)
3)
4)
5)
6)
7)
8)
9)
10)
11)
12)
13)
14)
15)
16)
17)
18)
19)
20)
21)

TEST G (Not recorded)

Translate the following thoughts into Italian by using only what has been presented so far.

- 1) I only have one uncle. How about you?
- 2) Dr. Rossi works only fifteen days per month.
- 3) She should have a solution for this.
- 4) I could consider a coalition.
- 5) Tell her that I have only two rooms.
- 6) It's not a six; it's a zero.
- 7) Isn't there a reservation for Mr. Brown?
- 8) It's a way of giving nourishment.
- 9) Yes, it is both a nation and a city.
- 10) You won't find corruption here.
- 11) What is it, doctor? An infection?
- 12) Congratulations! Two promotions! Would you like a justification for two promotions?
- 13) Was there a strike in Rome the day before yesterday?
- 14) You must have dialed the wrong number; this is 3564890.
- 15) No, it's not a promotion. It's only a recommendation.
- 16) Does Rome have only one circumferential road?
- 17) We don't like it because it is an imposition.
- 18) Do you know a psychiatrist in Florence?
- 19) I can't come this morning. I have to listen to a speech.
- 20) Can you do a translation for tomorrow, please?
- 21) He has two places of residence, one in Rome and one in the north.
- 22) Seven from twenty is thirteen, right?
- 23) There will be a demonstration today. There was one yester-day, you know.
- 24) Must I subtract? Why?
- 25) I have to study sixteen lessons and I only have six days.

XXVII-24

- 26) He should explain this, but he doesn't like to give explanations.
- 27) She is always on the phone. It's too much! (literally: It's an exaggeration!!)
- 28) You'll find a bathroom on the left, and there's one on the right, too.
- 29) He has two uncles. One owns a business firm for imports and exports.
- 30) Isn't it a contradiction? I thought he was young. (HINT: Put this idea into Italian in the form of a question.)
- 31) You are not ready, Mr. Jones, Why don't you ask for an extension?
- 32) It's an investigation. Will there be a protest now?
- 33) There is always some kind of interruption. I can never work well here.
- 34) How come you never want to participate?
- 35) Tell him that I need { an extension of four days. a four-day extension.
- 36) I'm not exaggerating! He works hard every day and on Saturdays he goes to school where he studies English.
- 37) I won!t be in tomorrow. I suggest you call back in a few days.
- 38) There is always a crisis here. Who can give an authorization?
- 39) But why does he do this? Doesn't he ever justify anything?
- 40) There will be a review tomorrow. Study well! (said in a highly formal situation addressing more than one person.)

CLASSROOM ACTIVITY

- 1) Correct test answers.
- 2) Students read the words of TEST A, paying special attention to $/\overline{TS}/$ and $/\overline{DS}/$.
- 3) Looking at the TEST B answers, students give the corresponding words in -zione.
- 4) Looking at the TEST C answers, students give the corresponding INFINITIVES.
- 5) Study the following model.

S: Ha due studenti? Do you have two students?!

R: No, ho uno studente. 'No, I have one student.' Instructor asks questions with plural genderables. Student replies as in the model, always using a form of the UNIT MARKER. (Sample questions are found in the Instructor's Manual. Others may be added by using the genderables of TEST E.)

- 6) Instructor asks Quanto fa? questions like those of TEST F.
- 7) Study the following model.

S: Lei è di New York, no? 'You are from New York, aren't you?'

R: No, io sôno di, No, \underline{I}^{\dagger} m from, he he she } is from New York.

Instructor asks verification questions as in the model. Student replies in the negative by using an item other than the one that immediately precedes the no? of the question, and then mentioning a third person (imaginary, and referred to by <u>lui</u> or <u>lei</u>) as in the model. Notice that this drill requires the use of <u>io</u>, <u>Lei</u>, <u>lui</u> or <u>lei</u>! (Sample questions are found in the Instructor's Manual. Others may perhaps be added by using commonly-known information about other members of the class, if any.)

- 8) Study the following model.
 - S: Vado a Venezia sabato.

'I'm going to Venice on Saturday.'

R: Perchè non ci va (choice),

'Why don't you go (choice)?'

Instructor makes a statement about himself. Student asks a <u>Perche</u>...? question as in the model. (sample questions are found in the Instructor's Manual. Others may be added.)

- 9) Review the THOUGHT TRANSLATION sentences of TEST G selected at random.
- 10) Students take turns imagining that they are interviewing an Italian (the instructor) who wants to go to America. They try to find out as much about the Italian as they can. The instructor may answer by using words that are new to the students provided they are words that could be understood from the context.

Sample questions or statements Lei desidera andare in America? Nome e cognome, per favore. Dove abita? Dove lavora? Dove vuol andare? È scapolo? Perche vuol andare in America? Ha un indirizzo in una città in America? Quando vuole partire? Quando pensa di ritornare? Ha un conto in banca? Che cosa desidera fare in America? Desidera studiare in una scuola li? Ha uno zio, una zia lì? Ha un¹ażi∈nda in Italia? Sa, un turista non può lavorare!

11) Like Activity no. 10, but with one student interviewing another without looking at the above list.

UNIT XXVIII

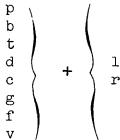
- 1. In Preliminary Units C and D we discussed pulse-beats or SYLLABLES.
- *2. If pa constitutes one SYLLABLE, how many SYLLABLES does the word papa constitute?
- *3. How many SYLLABLES does the name Amanda have?
 - 4. If we divide the name Amanda into syllables we can show this by writing A-man-da with a SYLLABIC BREAK before man and another before da.
 - 5. In spoken Italian every syllable contains one VOWEL with or without one or more CONSONANTS or SEMIVOWELS.
- *6. How many syllables, therefore, does each of the following words constitute?

a so sta più può

- 7. The act of dividing a word or phrase into syllables is called SYLLABICATION.
- 8. In spoken Italian, syllables are separated in such a way that a SYLLABIC BREAK occurs before one of the following:
 - a) a vowel that is preceded by another vowel
 - b) a semivowel that is between vowels
 - c) a single consonant sound-type (but see Unit XXV, frame no. 24)
 - d) the last consonant of a group

or

the entire group when it is represented by:



- *9. Thus, rewrite the following items in syllables to reflect the above rules.
 - a) <u>zio</u>

_					
-	 	 	 	 	

b) <u>l'Aia</u>

the	Hague !	-		

c)	<u>italiano</u>	_
	ogni	
d)	salsa	_
	questo	-
	ž ebra	-

- 10. In Unit XXV, frame no. 16 you learned that in Italian, stressed vowels preceding SLACK consonants are usually longer than stressed vowels preceding TENSE consonants.
- *11. Thus, the stressed vowel in which of the following three words is longest?

- 12. Keeping the above in mind as a category in itself, one may add that in general, stressed vowels that <u>end</u> syllables are longer than those that do not end syllables.
- *13. Thus, of the examples listed in frame no. 9, the stressed vowel of ogni is relatively short (see frame no. 11) like the stressed vowel of which two other words in the same list?
 - 14. Italian SYLLABICATION is important in speech because a wrong SYLLABIC BREAK is often disturbing to the ear.
 - 15. Since most Italian words end in a vowel, Italians prefer to end syllables in vowels whenever possible.
 - 16. Thus, in the following breath groups, the consonant of the first word is pronounced in the same syllable as the following vowel.

17. Repeat the following, keeping the SYLLABICATION rules in mind.

(in italiano)X (un insegnante)X

* * * * *

18. Italian SYLLABICATION is important in writing or printing since one needs to know what Italians do when they reach the end of a line on which there is only enough room for part of a word.

- 19. In writing and printing, the SYLLABICATION rule given in frame no. 8 is generally followed. However, there are four important exceptions.
- 20. One exception is that combinations of vowel letters $(a, e, \epsilon, i, o, o, u)$ are generally not separated.
- *21. Thus, does the SYLLABICATION shown in frame no. 9 for zio and l'Aia apply to writing or printing?
- * 22. In writing, when you have reached the end of a line should you ever separate the vowel letters in either of these two words --- zio, l'Aia?
 - 23. Another exception is that TENSE consonants represented by a symbol containing two like consonant letters or by -cq- show a SYLLABIC BREAK between the two consonant letters involved.
- * 24. Thus, rewrite the following words, showing the SYLLABIC BREAK that would occur in the written or printed form.

razza	_
zuppa	_
acqua	-
vacche	
1 cows !	-

- 25. Still another exception is that \underline{s} before a consonant is normally not separated from the consonant it precedes.
- * 26. Thus, does the SYLLABICATION shown in frame no. 9 for questo apply to writing or printing?
- * 27. Rewrite the word <u>questo</u>, showing the SYLLABIC BREAK that would occur in the written or printed form.
 - 28. Finally, some writers separate a PREFIX from the rest of the written word.
 - 29. Thus, despite all that was said before, they would divide the following two words as:

dis-po-si-zio-ne (PREFIX: dis-)
in-a-bi-le 'incapable' (PREFIX: in-)

30. In addition to these guidelines, students should know that some writers or printers dislike having the last word of a line end in an apostrophe. Because of this,

	you may find the full, unapostrophized word at the end of a line. For example:
	artista una
31.	However, not everybody conforms to the above, and apostrophes at the end of a line are currently not uncommon. Thus,
	artista un!
	* * * *
	"
32.	In Unit XXVI, verb forms like the following were given: (ascolto)X
*33•	The forms in the left-hand column above were called IO FORMS. What do we call the forms in the right-hand column?
34.	Besides these two forms, Italian verbs show variations for other persons or things.
35•	One of these variations is the one used to refer to the person speaking plus one or more people.
36.	For the PRESENT TENSE this verb form always ends in -iamo. Thus: (ascoltiamo)X (desideriamo)X (vediamo)X (diciamo)X (capiamo)X (sentiamo)X
*37•	If the English word 'I' may be said to correspond to the verb-ending -o or o, what may the English word 'we' be said to correspond to in the six examples listed in frame no. 36?
*38.	Translate the following into Italian. a) We are listening b) We see c) We understand
	* * * *

39. In the formation of this verb form, as in the formation of some other verb forms, you will have to remember the i RULE. Here it is.

Two \underline{i} 's together are not normally found in the spelling of Italian words unless the first one stands for a stressed /I/.

40. Thus, the formations below yield the forms on the right.

- *41. Translate the following into Italian.
 - a) We begin.
 - b) We are leaving a little sauce there. -
 - c) We err [= make mistakes].
 [Use [sbagliare.]
- 42. The <u>i</u> RULE of frame no. 39 also applies to the formation of PLURAL GENDERABLES.
- 43. Thus, the formations below yield the forms on the right.

(singular)	(singular stem)		(plural ending))	J
(bacio)X	baci-	+	-i	=	(baci)X
					'kisses'
(studio)X	studi-	+	-i	=	(studi)X
					studies;
, , , , , , , ,					studios 1
(spscie)X	speci-	+	-i	=	(spaci)X
D					'kinds'
BUT:	•				/_44\v
(zio)X	zi-	+	-i	=	(zii)X
•	with stressed	/ 1/	') (pr	, OI	nounced: TSÍI/)

*44. Give the plural of the following words.

- a) (atrīo)X entrance halls!
 b) (aggravio)X loads, burdens!
- *45. Study the following model.
 - S: Io do un bacio. 'I give one kiss.'
 - R: Io do due baci. 'I give two kisses.'

As in the model, apply the verb form you hear to yourself, but change the GENDERABLE to the plural preceded by $\underline{\text{due}}$. Your response will be confirmed each time.

* * * * * XXVIII-5

- 46. The verb-ending -iamo is used to convey the idea of welfor all PRESENT TENSE verbs, even though the -i- of iamo is not always needed to reflect the pronunciation. For example, the verb <code>{sognare / SONÁRE/ has sogniamo / SONÁMO/ even though the -i- here could have been omitted and the word would still be / SONÁMO/.</code>
- 47. Sometimes in the formation of this verb form, as in the formation of some other verb forms, the spelling shows something that at first may seem peculiar but which is required in order to reflect the fact that a sound-type that occurs in the INFINITIVE is kept in the new verb form.
- 48. This happens in the case of verbs with infinitives in -care or -gare. With such verbs the letter h is written after the c or g whenever these letters precede e or i.
- 49. Thus, fgiocare /GOKÁRE/ has giochiamo /GOKYÁMO/.
- *50. What would the verbs fapplicare and spiegare be in this form?
 - 51. The insertion of the letter <u>h</u> in verb forms like the above parallels what happens in the formation of certain PLURAL GENDERABLES.
 - 52. For example, singular genderables ending in $-\underline{ca}$ or $-\underline{ga}$ generally insert \underline{h} before the final $-\underline{e}$ or $-\underline{i}$ of the plural.
- *54. The following genderable <u>fcollega</u> colleague may refer to either a male or a female being and is therefore either MASCULINE or FEMININE. Write both the MASCULINE PLURAL and the FEMININE PLURAL forms below.

(masculine)
(feminine)

55. The genderable <u>fbelga</u> Belgian is an exception in the masculine plural but not in the feminine plural.

- ***** 56. The masculine plural of this word is balgi. What is the feminine plural?
 - 57. The letter h is also used in the plural of most genderables that in the singular end in -co, provided the -co immediately follows the stressed syllable.
 - 58. Thus, the formations below yield the forms on the right. (singular) | (singular (plural (pronounced) stem) ending) fic- + -i = (fichi)X /FÍKI/ sporc- + -i = (sporchi)X /SPÓRKI/ (fico)X (sporco)X dirty
- Give the plural of the following two words. ***** 59.
 - a) (baco)X
 - b) (fuoco)X
 - 60. The following four masculine forms are exceptions to the statement of frame no. 57. Learn them!

		(plural)
(amico)X	'friend'	(amici)X
(greco)X	'Greek'	(grɛci)X
(nemico)X	¹enemy¹	(nemici)X
(porco)X	'pig'	(porci)X

- However, give the plural of the feminine forms below. ***** 61.
 - a) (amica)X
 - b) (greca)X
 - c) (nemica)X
- Study the following model. ***** 62.

S: C'è una pesca? Is there a peach?!
R: Ci sôno due pesche. There are two peaches.!

You will hear a c'è question involving a genderable in -co, -ca or -ga. Reply by using ci sôno (which is the plural of c's) + due + the appropriate plural genderable. In written Italian the plural genderables used here will always have the letter h, except for the masculine plurals belgi, amici, greci, nemici, porci.

63. Note that if a singular genderable ending in -co does not have the -co immediately following the stressed syllable the corresponding plural usually ends in -ci. (plural) Thus,

(medico)X 'doctor; medical' (medici)X (simpatico)X 'nice, pleasant' (simpatici)X

* 64.	b) (fantastico)X (magnifico)X (magnifico)X	the following itendiplomat; diplomat fantastic! magnificent! politician; politi	;ic'
*65.	What is the plural of a) (diplomatica)X b) (fantastica)X c) (magnifica)X d) (msdica)X e) (politica)X f) (simpatica)X	the following femi	nine forms?
*66.	S: Uno è medico?		
	You will hear a question of the plural genderable. The in the masculine and	model by using the e genderables used	e appropriate d here end in -ci
67.	The plural of singular some words -ghi, for o either -ghi or -gi ind	thers -gi and for	
68.	It is very difficult to regard other than to so of such words is in -glin -plogo or -pfago the in -gi.	tate that in most hi and that the pl	cases the plural Lural of words
69.	Thus: (giôgo)X (dīạlogo)X (lago)X (luogo)X	'yoke' 'dialogue' 'lake' 'place'	(plural) (giôghi)X (dialoghi)X (laghi)X (luoghi)X
	BUT: (astrologo)X (antropofago)X	'astrologist' 'cannibal'	(astrologi)X (antropofagi)X

*70.	b) (archeologo)X c) (filologo)X d) (geologo)X	following manthropologiarcheologis philologis geologist theologiar	ogist! ist! st!	items.
* 71.	Study the following mode S: C's anche un lago?	el.	'Is there	a lake, too?!
	R: Non uno, ci sôno due	e laghi.	Not one; two lakes	there are
	You will hear a question Reply as in the model by genderable which sometimends in -gi.	y using the	e appropri	ate plural
	* * *	* * *		
72.	fessere - (siand red) fesserci - (ciand red) ffare - (factor) fpiacere - (piacere) fpotere - (possere) fsapere - (sappare)	earn them. iamo)X biamo)X mo)X siamo)X ciamo)X cciamo)X	the follo	owing <u>-iamo</u>
* 73.	With the exception of siconsonant appears before forms, a SLACK consonant	e - <u>iamo</u> in	all of th	ese irregular
*74.	Remember the earlier, and ing SYNCOPATED INFINITIVE fere force frame force for		e them bel	

*75•	Now for each of the above-named verbs give the form in -iamo. It is derived from the archaic infinitive. a) b) c) d) e) * * * * *
76.	Another form you must learn is the one used to refer to the person you are addressing plus one or more people, but never including yourself.
77.	The form most used in such cases is one that in the PRESENT TENSE ends in -te. Thus: (ascoltate)X (vedete)X (capite)X
78.	As may be seen from these three examples, the general formation of this verb form simply involves changing the $-\underline{r}$ - of the infinitive to $-\underline{t}$
* 79•	Thus, how would you ask a group of people if they are coming tomorrow?
* 80.	How would you ask two people if they are working today?
*81.	In the case of the SYNCOPATED INFINITIVES, the earlier, archaic infinitive is generally used. Thus, write the -te form of the following verbs. the case of the SYNCOPATED INFINITIVES, the earlier, archaic infinitive is generally used. Thus, write the -te form of the following verbs. the case of the SYNCOPATED INFINITIVES, the earlier, archaic infinitive is generally used. Thus, write the -te form of the following verbs. the case of the SYNCOPATED INFINITIVES, the earlier, archaic infinitive is generally used. Thus, write the -te form of the following verbs. the case of the SYNCOPATED INFINITIVES, the earlier, archaic infinitive is generally used. Thus, write the -te form of the following verbs. the case of the SYNCOPATED INFINITIVES, the earlier, archaic infinitive is generally used. Thus, write the -te form of the following verbs. the case of the SYNCOPATED INFINITIVES, the earlier, archaic infinitive is generally used. Thus, write the -te form of the following verbs. the case of the SYNCOPATED INFINITIVES, the earlier, archaic infinitive is generally used. Thus, write the -te form of the following verbs. the case of the synchrone is generally used. Thus, write the -te form of the following verbs.
82.	Of the verbs you have had so far, the following -te forms are irregular. Learn them! the following -te forms (dire) (dire) (dire) (SYNCOPATED INFINITIVE)
	<pre>f∈ssere - (siĕte)X f∈sserci - (ci siĕte)X ffare - (fate)X (SYNCOPATED INFINITIVE)</pre>

- 83. Still another verb form that you must learn is the one used to refer to two or more people excluding the person speaking and the person addressed.
- 84. This form in the PRESENT TENSE always ends in -no. Thus: (ascoltano)X (vedono)X (capiscono)X
- 85. The formation of this form is as follows.

 If the LEI FORM ends in unstressed /A/, add -no to it;

 if the LEI FORM ends in stressed /A/, add -nno to it;

 if the LEI FORM does not end in /A/, add -no to the

 IO FORM.
- *86. Thus, translate the following into Italian.
 - a) They are working.

 b) They are going there.

 c) They are fine.

 d) They speak Italian

 - f) They want to eat.
 g) They can't study here.
 - h) What are they saying? -_______i) Are they going to finish today? -______
 - j) What are they doing?k) They are going out now.
 - 1) Are they coming?

 m) I like them.
- 87. In the previous frame you should have written.
 - a) Lavorano.
 - b) Vanno lì.
 - c) Stanno bene.
 - d) Parlano italiano. (or) Parlano l'italiano.
 - e) Bevono.
 - f) Vogliono mangiare.
 - g) Non possono studiare qui.
 - h) Che cosa dicono?
 - i) Finiscono oggi?
 - j) Che cosa fanno?
 - k) Escono ora.
 - 1) Vengono?
 - m) Mi piacciono.

88.	The	exceptions	to	the	rule	of	frame	no.	85	are:
		[∈ssere	-	- (:	sôno)	X				
		[∈sserci	-	- (ci sôr	10)]	X			

- *89. How do you say, 'They are at home' in Italian?
- *90. How do you say, 'I am at home' in Italian?
 - 91. Essere is the only basic verb for which the IO FORM is identical to the form used to refer to 'they.'

* * * * *

92. You have now had five different PRESENT TENSE forms used to refer to different persons or things. For example:

ascolto ascoltiamo ascoltate

ascolta ascoltano

- 93. As we may see from the preceding examples, the idea of different persons or things, expressed in English by words like 'I,' 'you,' 'it,' 'he,' 'she,' 'we,' and 'they' is found in the endings of verbs in Italian.
- *94. However, we saw in Unit XXVI how Italian does have special words for 'I,' 'you' (refering to one person), 'he' and 'she' when no verb form is used. What are these four words?
 - 95. Similarly, special words for 'we,' 'you' (referring to one person plus one or more people) and 'they' (for people) are, respectively,

 (noi)X (voi)X (loro)X
- *96. We saw in Unit XXVI that the idea of 'it' is not normally expressed in Italian by any word separate from the verb form in cases like the following. Translate.
 - a) It is arriving. -
 - b) It is over there. -
- *97. Similarly, the idea of 'they' referring to things is normally expressed in Italian by the ending of the verb. Translate.

They are arriving. - (talking about luggage)

* 98.	Translate	the	following	into	Italian.	The	word	work
	is emphasi	zed	•					

Does he work?

*99. Now translate the sentence below that emphasizes the word !he.!

Does he work? -____

- 100. In Unit XXVI you learned how <u>io</u>, <u>Lsi</u>, <u>lui</u> and <u>lsi</u> can be used for certain kinds of emphasis.
- 101. Similarly. noi, voi and loro are used for emphasis in cases like the following. Translate.
 - a) We are eating, but they are drinking.
 - b) Are you going up now? [said to a group of people]
- 102. The words io, Lei, lui, lei, noi, voi and loro will be referred to in these units as BASIC IDENTIFIERS.

* * * * *

- *103. What did we call verb forms like ascolto, vedo, capisco?
- *104. What did we call verb forms like ascolta, vede, capisce?
- 105. Verb forms in -mo used to refer to the person speaking plus one or more people we will call NOI FORMS.
- 106. Verb forms in -te used to refer to the person being addressed plus one or more people other than the person speaking we will call VOI FORMS.
- 107. Verb forms used to refer to anything else in the plural we will call LORO FORMS.

* * * * *

- *108. Study the following model.
 - S: Soltanto noi? Only us?!
 - R: Sì, soltanto voi. 'Yes, only you.'

You will hear verb-less questions as in the model. Reply accordingly, always agreeing with the question. Your response will be confirmed each time. NOTE: Noi due is to be interpreted here as including you, whereas noi alone is to be interpreted as excluding you. The questions are shown here in the text purposely so that you can distinguish between Lei 'you' and lei 'she.'

- (1)Per noi? (2) Anche voi? (3) Con loro? (4) Io? 5) Sempre Lei? (6) Non lui? 7) Neanche 181? Soltanto noi due? (8) (9)Soltanto noi? (10)Anche loro? (11)Per voi? Lui e lɛi? [combine]
- (12) Lui e l&i? [combine] (13) Lui e L&i? [combine] (14) Io e lui? [combine]
- (15) Io e Lei? [combine]
- (16) Io e l ϵ i? [combine]

*109. Study the following model.

S: Chi? Voi? Who? You?! R: Sì, noi. 'Yes, us.!

(instructions as for the preceding drill)

- (1) Chi? Voi?
- (2) Chi? Io?
- (3) Chi? Lui?
- (4) Chi? Noi due?
- (5) Chi? Noi?
- (6) Chi? Lai? [referring to you]
- (7) Chi? Lei? [referring to a third person]
- (8) Chi? Loro?
- (9) Chi? Lui ed io? [combine]
- (10) Chi? Lui e Lei? [combine]
- (ll) Chi? Io e lɛi? [combine]
- (12) Chi? Lui e lɛi? [combine]
- (13) Chi? Io e Lei? [combine]
- The following drills are designed to practice the different *****110. PRESENT TENSE verb forms of some useful verbs. Answer in accordance with the model. Your response will be confirmed In these drills questions with /LEY/ each time. NOTE: are always to be interpreted as referring to you; questions referring to a third person female are always to be answered with lei 'she,' and questions referring to a third person male are always to be answered with lui; questions with noi due are to be interpreted as including you, but questions with noi alone are to be interpreted as excluding you.

- a) Model
 - S: Io ascolto, e lui?

 $\underline{\underline{I}}$ listen. What about him?

R: Anche lui ascolta.

'He listens, too.'

- b) Model
 - S: Noi desideriamo mangiare, e voi?

'We wish to eat. What about you?

R: Anche noi desideriamo mangiare.

We wish to eat, too.

- c) Model
 - S: Io non vedo bene, e Lei?

'<u>I</u> don't see well. What about <u>you</u>?'

R: Neanch'io vedo bene.

'I don't see well, either.

- d) Model
 - S: Lui non dice molto, e Maria?

'<u>He</u> doesn't say much. What about Maria?

R: Neanche lsi dice molto.

'She doesn't say much, either.'

e) Model

S: Voi capite, e noi?

'You understand. What about us?'

R: Anche voi capite.

You understand, too.

f) Model

S: Loro non sentono bene, e noi due?

'They don't hear well. What about the two of us?'

R: Neanche noi due sentiamo bene.

The two of us don't hear well, either.

g) Model

S: Gina mangia molto, e lui?

'Gina eats a lot. What about him?'

- R: Lui non mangia molto. He doesn't eat a lot. (NOTE: Do not stress non!)
- h) Model

S: Lei studia italiano, e io?

You study Italian. What about me?

R: Lei non studia italiano. 'You don't study Italian.' (NOTE: Do not stress non!)

i) Model

S: Voi scrate bene, You ski well. What about e loro? them?

R: Loro non sciano bene. 'They don't ski well.' (NOTE: Do not stress non!)

j) Model

S: Noi abbiamo una 'We have a house. What casa, e voi? about you?'

R: Anche noi abbiamo 'We have a house, too.' una casa.

k) Model

S: Voi dovete studiare, 'You have to study. What e noi? about us?'

R: Voi non dovete 'You don't have to study.'
studiare.
(NOTE: Do not stress non!)

1) Model

S: Io non sôno di 'I'm not from Turin. What Torino, e Lei? about you?'

R: Neanch'io sôno 'I'm not from Turin, either.'
di Torino.

m) Model

S: Io non ci sôno ogni 'I'm not in every day. giorno, e Lei? What about you?'

R: Neanch io ci sôno di mot in every day, ogni giorno.

n) Model

S: Noi facciamo 'We do translations. What traduzioni, e voi? about you?'

R: Noi non facciamo 'We don't do translations.'
traduzioni.
(NOTE: Do not stress non!)

o) Model

S: Io posso venire, I can come. What about you?

R: Anch'io posso venire. 'I can come, too.'

- p) Model
 - S: Lui non sa questo, He doesn't know this. e Lei? What about you?
 - R: Neanch'io so questo. 'I don't know this, either.'
- q) Model
 - S: Noi non vogliamo | We don't want to go (there).
 andarci, e voi? | What about you?!
 - R: Neanche noi vogliamo 'We don't want to go (there), andarci. either.
- r) Model
 - S: Io piaccio, e Lei? 'I'm well-liked. What about you?'
 - R: Anchio piaccio. 'I'm well-liked, too.'
- *111. Study the following model.

 - R: No, non usciamo 'No, we are not going out stasera, e voi? tonight. How about you?
 Uscite stasera? Are you going out tonight?

You will hear questions referring to yourself, the speaker, or two or more people. (NOTE: A NOI FORM question does not include you!) Answer the questions in the negative and follow up with a question as in the model. In this drill the two verb forms in your response should be one of the following combinations:

negative	question
NOI FORM	VOI FORM
IO FORM	LEI FORM
VOI FORM	NOI FORM
LEI FORM	IO FORM
LORO FORM	NOI FORM

Your response will be confirmed each time.

TEST A (not recorded)

The following are some of the new items introduced in this unit. Rewrite them with hyphens indicating the SYLLABIC BREAKS and put the number of syllables each item has. NOTE: These items would have the same SYLLABIC BREAKS shown in writing that they have in appears

in	speech.	rewritten	no. of syllables
1)	abile		
2)	bɛlga		-
3)	magnifico		
4)	medico		
5)	simpatico		-
6)	antropofago		
7)	antropologo		
8)	bacio		***************************************
9)	filologo		
10)	lago		-
11)	luogo		
12)	studio		**************
13)	specie		
14)	studiamo		
15)	diciamo		
16)	ponete		
17)	parlano		
18)	sciamo	Wagayaga	
19)	mangiamo		
20)	siěte		

TEST B (not recorded)

rewr	rite the	e eight IC BRE	t it AKS	ICATION gui ems listed that occur <u>A</u>	belo	w with	hyph	ens in	dicat	ing
1)	zia									
2)	l'Aia									
3)	razza	2 ways	{							
4)	zuppa	2 ways	{							
5)	acqua	2 ways	{							
6)	vacche	2	,							
		ways	{							
7)	questo						· · · · · · · · · · · · · · · · · · ·			
8)	inabile	e			2					

TEST C (not recorded)

Rewrite the following utterances with hyphens indicating the SYLLABIC BREAKS that would normally occur in speech.

1)	Un'insegnante d'italiano viene domani.
2)	In inglese, per favore.
3)	Una stanza per un giorno.
4)	Ad Ancona ci sôno Cecè ed Agata.
5)	Io non esco con Andrea.

TEST D (answers not recorded)

You will hear a question in the PRESENT TENSE. Answer it in the affirmative by using a complete sentence. Do <u>not</u> use BASIC IDENTIFIERS in your answers. Questions with /LEY/ are to be interpreted as referring to you, questions with <u>noi</u> <u>due</u> are to be interpreted as including you, but NOI FORM questions without noi due are to be interpreted as excluding you.

1)	
1) 2) 3) 4)	
3)	
5) 6)	
6)	
7) 8)	
8)	
9)	
10)	
11)	
12)	
13) 14)	
14)	
15) 16)	
16)	
17) 18) 19) 20) 21)	
18)	
19)	
20)	
21)	
22)	
23)	
24)	
25)	
26)	
27)	
28)	
23) 24) 25) 26) 28) 29) 31)	
30)	
31)	
3 2)	

TEST E (answers not recorded)

Study S:			ng model Lal		(or)	S:	Lagh	1?	1 1	Lakes?
R:	No,	laghi.	¹ No.	, lakes.	1	R:	No,	lago.	¹No,	lake.
You w	ill he	ear a s tively	ingular as in th	or plur	al gen	der:	able	in qu	estion.	form.
1)										
2)			· - · · · · · · · · · · · · · · · · · ·	·						
4)										
7)										
8)				_ 						
9)										
10)		 								
11)			 							
12)										
13)										
14)										
15)	-									
			 _							
18)										
19)										
20)										
21)	···									
22)										
∠ع) مارا	 -									
²⁴) >= \										
25)										

TEST F (not recorded)

Translate the following thoughts into Italian by using only what has been presented so far. Unless the abbreviation 'pl' (meaning 'plural') follows the word 'you,' said word is to be interpreted as singular.

- 1) They are never in on Saturdays, but I am.
- 2) We must consider this now.
- 3) The two of you are working tomorrow, aren't you?
- 4) They always drink wine, never beer.
- 5) We're planning to leave on Friday.
- 6) Would you like two peaches and two figs?
- 7) He's not only a friend; he's a colleague.
- 8) We won't be in tomorrow. Will you?
- 9) They have three kinds of cows.
- 10) What are you (pl.) going to introduce now?
- 11) Are they nice people?
- 12) We are Americans; they are Greek!
- 13) Do you (pl.) understand when we talk?
- 14) They are diplomats but they are not politicians.
- 15) Do you know one dialog? I know two dialogs.
- 16) When are you (pl.) going to Greece? I'm going in a few days.
- 17) We have two days. We have to study a lot tonight and tomorrow night.
- 18) They are always making mistakes. We never make mistakes.
- 19) Are you anthropologists? I thought you were doctors?
 [HINT: Put this idea into Italian in the form of a question.]
- 20) We don't say much but we understand a lot.
- 21) Can we come back Tuesday? We want to come when he's not in.
- 22) They speak Italian very well but they don't say a great deal.
- 23) We don't know where he is, but we know where she is!

- 24) What are you (pl.) doing tomorrow? Are you going to stay home?
- 25) We never translate. Do they (translate)?

TEST G (not recorded)

Translate the following thoughts into Italian using the verb $\frac{1}{2}$ to be liked.

Lmp	ersonally liked or not liked	
1)	Am I liked?	
2)	Are you well-liked?	
3)	Mario isn't popular.	
4)	Maria is liked a lot.	
5)	We aren't popular.	
6)	Are you (pl.) liked?	
7)	They don't appeal to anyone.	
8)	Do people like me?	
9)	People don't like us.	
10)	People like you (pl.).	
11)	Don't people like you?	
12)	People like Maria but they don!t like Mario.	
13)	People don't like them.	
	onally liked or not liked (notic lways an unemphatic 'I, 'you, '	
14)	I like to work.	
15)	Don't you like to eat?	
16)	Does he like to drink?	
17)	Does she like to speak Italian?	
18)	We like to translate.	
19)	Do you (pl.) like making mistakes?	***
20)	They don't like to listen.	_

21)	I like it. It appeals to me.	}
	It is liked by me.	,
22)	I like them. They appeal to me. They are liked by me.	}
23)	We like Italy. Italy appeals to us. Italy is liked by us.	}
24)	Do you (pl.) like Rome? Does Rome appeal to you? Is Rome liked by you?	}
25)	They don't like it. It doesn't appeal to them. It isn't liked by them.	}
26)	She doesn't like Naples. Naples doesn't appeal to her. Naples isn't liked by her.	}
27)	He likes me. I appeal to him. I am liked by him.	}

CLASSROOM ACTIVITY

- 1) Correct test answers.
- 2) Students read the utterances of TESTS A, B and C, paying special attention to SYLLABIC BREAKS.
- 3) Redo TEST D with the instructor asking the questions in random order.
- 4) Using the vocabulary items of TEST E, instructor asks questions involving different verb forms. Students reply in accordance with the following model.
 - S: Avete uno studio? Do you have one study?!
 - R: No, abbiamo due studi. 'No, we have two studies.'

(A few other sample questions are found in the Instructor's Manual.)

- 5) Using some frequently occurring verbs (many of which are listed in the Instructor's Manual), instructor asks students questions in the VOI FORM. The instructor will try to make the questions as 'real' and 'natural' as possible. (Many such questions are found in the Instructor's Manual.)
- 6) Study the following model.
 - S: Abitate qui voi? Do you (pl.) live here?
 - R: Sì, abitiamo qui, e Lei? Abita qui?
 'Yes, we live here; and you? Do you live here?

(or)

No, non abitiamo qui, e Lei? Abita qui?
No, we don't live here; and you? Do you live here?

Using sentences from Activity no. 5, instructor asks questions as in the model above. Students reply accordingly.

- 7) Study the following model.
 - S: Abitate qui voi? 'Do you (pl.) live here?' (indicating at least three people)

(or)

Io abito qui, loro non abitano qui.

'I live here; they don't.

Using sentences from Activity no. 5, instructor asks questions as in the model above. Students reply accordingly.

8) Review the THOUGHT TRANSLATION sentences of TESTS F and G selected at random.

UNIT XXIX

1. So far you have seen several instances of words written with an apostrophe. For example:

(un'italiana)X (l'ufficio)X (c'È)X (ce n'È uno)X (che cos'È)X (dov'È)X (anch'io)X

- 2. The apostrophe in the above cases indicates that the final vowel of a word has been dropped. For example, una has become uni in unitaliana.
- 3. The dropping of the <u>final vowel</u> of a word immediately before a vowel or a semivowel of another word is very common in certain breath groups and is referred to as ELISION.
- 4. ELISION is normally represented in writing by an apostrophe.
- 5. Some cases of elision are so common that the breath group would sound very strange or stilted if the vowel in question were not dropped.
- 6. Such cases involve:
 - a) certain noun markers in the singular, as in: unitaliana, l'ufficio the office, quest'ufficio this office, quest'ufficio that office!
 - b) certain pre-verbal items, especially with {esserci, as in: c'è or ce n'è uno
 - c) set expressions like: che cos'è, dov'è, anch'io.
- 7. In addition to the above, you should learn the following:
 - a) the feminine singular <u>buona</u> 'good,' like <u>una</u>, undergoes elision, but preferably only before a vowel sound-type (<u>not</u> before a semivowel).
 - that, and to be sound-type; the masculine singular of these words undergoes elision before a vowel sound-type; the masculine singular of these words undergoes elision before a vowel or semivowel.
 - c) fgrande big, large, great' frequently follows the same rule as for fquesto, fquello and fbsllo.

	d)	the masculine singular of {santo Saint undergoes elision before a vowel sound-type; the feminine singular does so, as a rule, only before a.
*8.	tra	accordance with what was said in frame no. 7 (a), nslate the following into Italian. She's a good woman.!
	b)	She's a good Yugoslavian [use: <u>Iugoslava</u>]
	c)	She's a good teacher.
	d)	It's an Englishwoman
*9.	tra for	accordance with what was said in frame no. 7 (b) and (c) nslate the following into Italian. NOTE: 'F' stands 'feminine' and 'M' stands for 'masculine.' 'this student' - 'this Yugoslavian' - 'this teacher' -
	м {	<pre>this student! - this Yugoslavian! - this teacher! -</pre>
	F	<pre>that student! - that Yugoslavian! - that teacher! -</pre>
	м {	that student - that Yugoslavian - that teacher -
	F	that good-looking student! - 'a good-looking Yugoslavian!- 'a good-looking teacher! -
		'a good-looking student' - 'a good-looking Yugoslavian'- 'a good-looking teacher' -
	F	'a big steak' - 'a big Yugoslavian' - 'a great Italian' -
	M	la large lake!

*10.				was said in frame no into Italian.	o. 7 (d),
	a)	Saint [use:	Mary 1	-	
	b)	'Saint [use:			
	c)	Saint [use:	Ann I	-	
	d)		Stephen' Stêfanol		
	e)	_	Eugene! Eugenio]	<u>. </u>	
	f)		Anthony Antoniol		· · · · · · · · · · · · · · · · · · ·

- ll. Elision is normal with \underline{ci} , as in $\underline{c!}\underline{cra}$. However, before the vowel letters \underline{a} , \underline{o} , \underline{o} , and \underline{u} this elision is never shown by a written apostrophe, the reason being to reflect the proper pronunciation of the consonant (i.e., $/\mathring{\mathbb{C}}/)$. Thus, \underline{ci} and \underline{i} we are going there! normally stands for $(/\mathring{\mathbb{C}}ANDYAMO/)X$
- 12. As a rule, cases of elision other than those pointed out here do occur, especially in rapid speech, but they are not obligatory.
- 13. Remember that the guidelines given here refer to words in breath groups (see Unit IV). Consequently, elision is not normal after any significant pause or sharp pitch change.
- 14. When you are in doubt as to whether to make an elision or not, it is recommended you not make it!

* * * * *

- 15. Not to be confused with elision is another phenomenon called APOCOPATION.
- 16. APOCOPATION is the dropping of the final unstressed vowel or unstressed syllable of a word.
- 17. In a few cases such words have become very common and may occur with nothing following them.

18. One such word is po! (short for poco), especially used in the combination un po!. Repeat:

- 19. Shortened words like po! are written with an apostrophe.
- 20. However, there are certain words with which APOCOPATION occurs only immediately before another word in a breath group.
- 21. With such words, APOCOPATION is <u>never</u> represented in writing by an apostrophe.
- 22. Here are some examples of this kind of apocopation with words that you have had so far:

 - b) <u>fbuono</u> occurring as <u>buon</u> in the masculine singular: (buon americano)X (buon uomo)X (buon giorno)X

 - d) <u>vuole</u> changing to <u>vuol</u> before an infinitive: (vuol aspettare)X (vuol parlare)X
- 23. In most cases this kind of apocopation is optional and takes place with words of more than one syllable which end in $-\underline{e}$ or $-\underline{o}$ preceded by \underline{n} , \underline{r} , \underline{m} , or \underline{l} . Thus, one may say either:

(Děvo fare la spesa.)X or (Děvo far la spesa.)X
I have to do my grocery shopping.

(Arrivano domani.)X or (Arrivan domani.)X

†They are arriving tomorrow.

(Sôno sempre pronto.)X or (Sôn sempre pronto.)X

'I am always ready.'

- (Fanno sempre bene.)X or (Fan sempre bene.)X

 They always do well.
- 24. To remember the consonants after which this kind of apocopation is normal, remember the consonant letters in the word 'normal.'
- *25. According to what you have learned so far, may apocopation take place before a consonant?
- *26. According to what you have learned so far, may elision take place before a consonant?
- *27. How is elision normally represented in writing?
- *28. In which of the following two cases is apocopation represented in writing by an apostrophe?
 - a) with shortened words that may occur with nothing following them
 - b) with shortened words that occur <u>only</u> immediately before another word in a breath group
 - 29. In certain cases apocopation is the norm and should be used. Such cases involve the following genderables:
 - a) fgrande, in the meaning of 'great,' 'important,' occurring as gran, especially in the masculine singular, but preferably not before s + consonant, z, gn, pn, ps, etc., nor in those cases (see frame no. 7(c)) in which grand' occurs.

in the masculine singular

- b) uno and buono changing to un and buon respectively, but not before s + consonant, z, gn, pn, ps, etc. (see frame no. 22)
- c) quello and bello changing respectively to quel and bel before consonant letters other than s + consonant z, gn, pn, ps, etc.
- d) santo 'Saint' changing to san before a semivowel or a consonant other than s + consonant.
- e) titles in -ore (like signore) changing to or before proper names or other titles. (see frame no. 22)
- f) the following titles used before Christian names:

 frate changing to fra Brother; Father; Friar!

 donno changing to don Don; Father!

	in the feminine singular g) the title suora Siste before a Christian nam	er; Mother, changing to such
*30.	In accordance with what was satranslate the following into I a) 'He's a great gentleman.' b) 'He's a great psychologist	talian.
*31.	In accordance with what was satranslate the following into I a) 'He's a good American.' b) 'He's a good Yugoslavian.' c) 'He's a good doctor.' d) 'He's a good student.' e) 'He's a good uncle.'	talian.
*32.	In accordance with what was satranslate the following into I a) 'that gentleman' b) 'a handsome gentleman' c) 'that handsome gentleman' d) 'that student' [male] e) 'a handsome student' f) 'that handsome student'	
*33.	In accordance with what was sa translate the following into I a) 'Saint Jacob' [use: <u>Iacopo</u>]	• • •
	b) 'Saint John' [use: <u>Giovanni</u>]	
	c) 'Saint Zenone' [use: <u>Zenone</u>]	······································
	d) 'Saint Stephen'	_
	e) 'Saint Andrew' [use: Andrea]	
*34.	<pre>In accordance with what was sa translate the following into I a) 'Good morning, Mr. Jones.' b) 'Good evening, Dr. Russo.' c) 'Mr. Jones and Dr. Russo are here.' d) 'The gentleman is here.'</pre>	talian.

e)	'I'm calling the doctor.	-
	[do not use: medico]	

- *35. In accordance with what was said in frame no. 29(f) and (g), translate the following into Italian.
 - a) Brother James was a good { monk brother. 1 -______
 - b) Sister Teresa was a good { nun sister. -
- 36. As a rule, cases of apocopation other than those pointed out here do occur, especially in rapid speech, but they are not obligatory.
- 37. Except for a few words like po!, the guidelines for apocopation (like those for elision) given here refer to words in breath groups. Consequently, with the exception of the few words like po!, apocopation is not normal after any significant pause or sharp pitch change.
- 38. When in doubt as to whether to make apocopation or not, do not make it!

* * * * *

The drills in frames no. 39 through no. 46 are designed to practice some important cases of elision and apocopation. In each drill you will hear a sentence followed by a cue word. Substitute the cue word for the last word in the sentence. As you do so, repeat the new sentence, making any other changes required. Your response will be confirmed each time. NOTE: If the cue word may be interpreted as either masculine or feminine (e.g., insegnante), it should be used as masculine or feminine in accordance with the gender of the word it replaces.

- *39. Substitution Drill on fgrande great, important (see frames no. 7(c) and 29(a))

 Model sentence: È una gran signora. She's a great lady.
- *40. Substitution Drill on fgrande 'big, large' (see frame no. 7(c))

 Model sentence: È una grande città. 'It's a big city.'

 XXIX-7

- *41. Substitution Drill on <u>fbuono</u> good! (see frames no. 7(a) and 29(b))

 Model sentence: È una buona donna. She's a good woman.!
- *42. Substitution Drill on <u>fquesto</u> 'this' (see frame no. 7(b))

 Model sentence: Mi piace questo libro. 'I like this book.'
- *43. Substitution Drill on fquello 'that' (see frames no. 7(b) and 29(c))

 Model sentence: Non mi piace quello studente. I don't like that student.
- *44. Substitution Drill on {bello beautiful, handsome, fine (see frames no. 7(b) and 29(c))

 Model sentence: E una bella donna. She's a beautiful woman.
- *45. Substitution Drill on fquesto fbsllo this good-looking... (see frames no. 7(b) and 29(c))

 Model sentence: Questo bel libro? This beautiful book?
- *46. Substitution Drill on fquello fbello that good-looking... (see frames nos. 7(b) and 29(c))

 Model sentence: Quel bel libro? That beautiful book?
- 47. In Unit XXII you were told of some of the different kinds of Italian genderables. Let's review the most important ones.
- 48. Certain genderables like <u>farrosto</u> (masculine) and <u>fpersona</u> (feminine) that belong exclusively to only one gender category may be said to <u>have inherent gender</u> as opposed to genderables like <u>fitaliano</u> (with masculine and feminine forms) or <u>finsegnante</u> (masculine and feminine) that <u>do not have inherent gender</u>.
- 49. Those with inherent gender we will call GENDER-INTRINSIC and the others will be called GENDER-EXTRINSIC.
- *50. Is <u>farrosto</u> GENDER-INTRINSIC or GENDER-EXTRINSIC?
- *51. What about fitaliano?
- *52. What about fposta?
- *53. What about [turista?
- *54. What about {persona?
- *55. What about fguardia?

- 56. Except for genderables that can <u>never</u> refer to people or animals (e.g., <u>flibro</u>, <u>fcasa</u> and hence are gender-intrinsic, it is not possible to predict whether a genderable that <u>may</u> be used to refer to animate beings (e.g., <u>fpersona</u>, <u>fturista</u>) is gender-intrinsic or gender-extrinsic. This can only be learned through observation.
- 57. From what we have observed so far one may see that there are Italian genderables with one form, two forms, three forms or four forms.
- 58. Unit XXV, frame no. 62 classifies most of those that have only one form. They are gender-intrinsic. Examples are: (sofa)X (crisi)X
- 59. Those with two forms are either:
 - a) gender-intrinsic, ending in unstressed -0, -a, or -e in the singular.

Examples: $\begin{cases} \frac{\text{singular}}{(\text{libro})X} & \frac{\text{plural}}{(\text{libri})X} \\ (\text{programma})X & (\text{programmi})X \\ (\text{nome})X & (\text{nomi})X \end{cases}$ feminine $\begin{cases} (\text{mano})X & (\text{mani})X \\ (\text{persona})X & (\text{persone})X \\ (\text{specie})X & (\text{speci})X \end{cases}$

or b) gender-extrinsic, ending in unstressed $-\underline{e}$ in the singular.

Example: singular plural masculine/feminine (insegnante)X (insegnanti)X

60. Important kinds of three-form genderables are those ending in -ista or -cida in the singular. They are gender-extrinsic. Examples:

masculine/feminine	masculine	feminine
singular	plural_	<u> </u>
(artista)X	(artisti)X	(artiste)X
(süicida)X	(süicidi)X	(süicide)X
suicide victim		

61. The largest group of <u>four-form</u> genderables consists of those with dictionary forms in unstressed -o. They are gender-extrinsic.

Example:

masculine feminine masculine feminine singular plural plural (italiano)X (italiana)X (italiani)X (italiane)X

62.	Other kinds of	four-form gende	erables should	be thought of
	as exceptional	. The forms car	not be predict	ed. Examples:
	masculine	feminine	masculine	feminine
	singular	singular	plural	plural
	(dottore)X	(dottoressa)X	(dottori)X	(dottoresse)X
	(studente)X	(studentessa)X	(studenti)X	(studentesse)X
	(attore)X	(attrice)X	(attori)X	(attrici)X
	lactor!	lactress!	,	•

63. The following sums up the most important kinds of Italian genderables.

GENDER-INTRINSIC

Mainly two-form with the dictionary form ending in:

unstressed -o (like [libro]),

unstressed -a (like +persona),

or unstressed -e (like [nome).

GENDER-EXTRINSIC

Dictionary form normally ends in:

unstressed -o

unstressed -a

unstressed -e.

Most with dictionary form in -o have four forms (like fitaliano).

Most with dictionary form in -ista or -cida have three forms (like fartista or fsuicida).

Most with dictionary form in -e have two forms (like finsegnante).

* * * * *

* 64.	Translate the following i	into I	Italian.
	a) 'He's Italian.'		
	b) 'She's American.'	-	
	c) 'He's Belgian.'		
	d) 'She's Yugoslavian.'		

- *****65. If in the four sentences listed in the preceding frame we had put 'a' or 'an' before the nationality word, would we have changed the basic meaning of the sentences?
- *****66. Therefore, would you say that the Italian translations given for frame no. 64 would be valid for the corresponding English sentences with 'a' or 'an'?
- 67. In Italian after the verb { ssere a word classifying a person as to nationality, religion or political affiliation

	is often <u>not</u> preceded by the unis accompanied by a descriptive	
* 68.	Thus, translate the following aa) 'He's a good American.'	into Italian.
	a ₂) 'He's an American.'	
	b,) 'She's a good Anglican.'	
	b ₂) 'She's an Anglican.'	
	c ₁) 'He's a good Communist.'	
	c ₂) 'He's a Communist.'	
69.	The same holds true for many (sindicating one's status, profestitular. For example: GENDER-EXTRINSIC 4-FORM GENDERS (É studente.)X	ssional, occupational or
	(È un buono studente.)X	He's a good student.
		ABLE !He!s a doctor.! !He!s a good doctor.!
	GENDER-EXTRINSIC 4-FORM GENDERA	_
	(È impiegato.)X	'He's an office employee.
	(È una buona impiegata.)X	'She's a good employee.'
	GENDER-EXTRINSIC 3-FORM GENDERA	
	(È psichiatra.)X	'(S)he's a psychiatrist.
	•	He's a good psychiatrist.
	(È una buona psichiatra.)Χ	'She's a good psychiatrist.'

```
GENDER-EXTRINSIC 2-FORM GENDERABLE
        (È statale.)X
                                    '(S)he's a government
                                    employee.
     MASCULINE 2-FORM GENDERABLE
                                    (È funzionario.)X
                                                            tary 1
                                     '(S)he's a good officer.'
        (È un buon funzionario.)X
     MASCULINE 2-FORM GENDERABLE
        (È ufficiale.)X
                                     '(S)he's a military officer.'
                                    '(S)he's a good (military)
        (È un buon ufficiale.)X
                                    officer.
    BUT:
        (È una spia.)X
                                    '(S)he's a spy.'
        (È una guardia.)X
                                    '(S)he's a guard.'
        (È una guida.)X
                                    '(S)he's a guide.'
        (È un agente.)X
                                    '(S)he's an agent.'
70.
     When you are in doubt as to whether or not you should use
     the unit marker with words indicating status such as those
     of the preceding frame, it is advisable to use it!
     Learn the following questions.
71.
        (Di che nazionalità ε X?)X
                                     'What is X's nationality?'
                                     What is X's religion?
        (Di che religione ε X?)X
        (Che grado ha X?)X
                                     'What is X's rank?'
                                     What kind of work does X do?!
        (Che lavoro fa X?)X
                                     'What is X's occupation?'
        (Che mestiere fa X?)X
        (A quale partito politico
                                    'To which political party
        appartiene X?)X
                                    does X belong?!
What is X's political
                                     affiliation?
72.
     Learn the following Italian cognates of English words.
     They are all gender-extrinsic.
        (buddista)X
                                                (buddista)X
                           *Buddhist*
        (cattolico)X
                           'Catholic'
                                                (cattolico)X
                           'Hebrew'
                                                (ebreo)X
        (ebrεo)X
        (musulmano)X
                           'Moslem'
                                                (musulmano)X
                                                (protestante)X
        (protestante)X
                           |Protestant|
```

```
73.
     Learn the following cognates.
                                      They are all gender-extrinsic.
         (democratico)X
                             *Democrat*
                                                   (democratico)X
         (democristiano)X
                             Christian Democrat (democristiano)X
         fascista)X
                             'Fascist'
                                                   (fascista)X
         (repubblicano)X
                             Republican!
                                                   (repubblicano)X
         (socialista)X
                             'Socialist'
                                                   (socialista)X
74.
     Here are some military terms for you to learn.
                                                         They are
     all grammatically masculine.
         (colonnEllo)X
                             !colonel!
                                                   (colonnello)X
         (generale)X
                             'general'
                                                   (generale)X
         (militare)X
                             soldier, one in
                                                   (militare)X
                             the military!
        (sergente)X
                                                  (sergente)X
                             'sergeant'
     Learn the following of which only fconsole is gender-
75.
     intrinsic (masculine).
         (presidente)X (masc.)
                                'president'
                                                   (presidente)X
         (presidentessa)X (fem.)
                                                   (presidentessa)X
         ambasciatore)X (masc.) ambassador
                                                   ambasciatore)X
         ambasciatrice)X(fem.)
                                                   ambasciatrice)X
         console)X
                             !consul!
                                                   console )X
         (funzionario
                             Foreign Service
                                                   (funzionario
         degli &steri)X
                              Officer!
                                                   degli ɛsteri)X
         (camerisra)X
                             'waitress, maid'
                                                   (cameriera)X
         (cameriere)X
                             'waiter'
                                                   (cameriere)X
76.
     Learn the following.
                             They are all gender-extrinsic.
         (cinese)X
                             'Chinese'
                                                   (cinese)X
         (giapponese)X
                             'Japanese'
                                                   (giapponese)X
         (russo)X
                             'Russian'
                                                   (russo)X
         (spagnolo)X
                             'Spanish'
                                                   spagnolo)X
         (tedesco)X
                             'German'
                                                   (tedesco)X
     You will now be asked one of the questions of frame no. 71.
77.
     Reply in two words by using è plus a translation of the
     English cue. Your response will be confirmed each time.
             The words you will need to use are found in the
     NOTE:
     following lists:
              <del>[</del>buddista
                            fcolonnello fpresidente
                                                        fdemocratico
                            generale
                                         fambasciatore fdemocristiano
 Egiapponese Cattolico
 russo
              febreo
                            <del>[</del>militare
                                         <del>[</del>console
                                                        fascista
 <del>[spagnolo</del>
              +musulmano
                            fsergente
                                         +cameriere
                                                        {repubblicano
 +tedesco
              <del>[protestante</del>
                                                        <del>[</del>socialista
```

- 78. The construction you used in the preceding drill changes to one with the unit marker when one is answering the question: Chi_\(\varepsilon\) X? Who is X?!
- 79. Thus, study the following contrast.
 - a) (Di che nazionalita è quel signore?)X (È americano.)X
 - b) (Chi è quel signore?)X (È un americano.)X
- *80. You will now be asked a question like those of frame no. 71 or a Chi question as in frame no. 78. Answer accordingly, using a two-word response as in (a) above or a three-word response as in (b) above. Your response should be a translation of the English cue given below and it will be confirmed each time. NOTE: The words you will need to know are either found listed in frames no. 69 and 77 or should be otherwise known to you.
 - (1) Chinese
 - (2) colonel
 - (3) Yugoslavian
 - (4) actor
 - (5) Moslem
 - (6) priest
 - (7) student
 - (8) Buddhist
 - (9) actress
 - (10) general
 - (ll) maid
 - (12) sister [religious]
 - (13) Spanish
 - (14) Belgian
 - (15) Fascist
 - (16) Foreign Service Officer
 - (17) government employee
 - (18) military officer
 - (19) agent
 - (20) guide

.

*81. Is the word <u>{studente</u> a two-form genderable, a three-form genderable or a four-form genderable?

- *****82. Is fstudente gender-intrinsic or gender-extrinsic?
- *****83. In the first two examples of frame no. 69, what causes one to use the form studente rather than studentessa?
- *****84. When dealing with a gender-extrinsic word like {studente or {buono is it important to know what determines your choice of either a masculine form or a feminine form?
 - 85. When dealing with gender-extrinsic words that are either purely animate in reference (like fstudente that only refers to people) or marked (like all of the examples in frame no. 69 marked by un or una), what determines the gender selection is the sex of the person or animal referred to.
 - 86. Thus, we may say that the gender in such cases is determined by the sex referent.
- *****87. Study the following model.

 - S: Chi è quella spia? | Who is that spy?!
 R: È un americano. | "It's an American (male)."

This drill is designed to practice the gender-determinant rule of frame no. 85. You will hear a Chi? question involving a gender-intrinsic word like f-spia. Reply as in the model with a marked genderable which should be a translation of the English cue given below. Your response will be confirmed each time.

- (1) a doctor (male)
- (2) a young American (female)
- a Japanese (female) (3)
- (4) a German (male)
- **(**5) a Russian (female)
- (6) an Italian (male)
- (7) a young Frenchwoman
- (8) a Belgian (male)
- (9) a student (male)
- 88. When dealing with other kinds of cases involving genderextrinsic words, however, the gender is determined differently.
- For example, study the following sentences. 89. (Quella spia è americana.)X That spy is American. (Quella guardia & simpatica.)X That guard is nice. (Quella persona è scema.)X That person is stupid. (Quella vittima era zoppa.)X That victim was lame. (Quella guida è occupata.)X That guide is busy.

(Quel capo è americano.)X
(Quel funzionario non è
sempre diplomatico.)X
(Quell'ufficiale è
fantastico.)X
(Quell'agente è occupato.)X

'That boss is American.'
'That officer is not always diplomatic.'
'That (military) officer is fantastic.'
'That agent is busy.'

- 90. In each of these examples the second word is a gender-intrinsic word -- spia, guardia, persona, vittima and guida are all grammatically feminine, whereas capo, funzionario, ufficiale and agente are all grammatically masculine.
- 91. Notice how the last word in each sentence refers to the gender-intrinsic word.
- *92. Is the last word in each sentence gender-intrinsic or gender-extrinsic?
- 93. Notice how the last word in the first five sentences is grammatically feminine, whereas the last word in the last four sentences is grammatically masculine.
- 94. In other words, the gender-extrinsic word that directly refers to a gender-intrinsic word agrees with it in gender.
- 95. Said still another way, the gender of the gender-extrinsic word is <u>determined</u> by the gender of a gender-intrinsic word being referred to.
- *96. Look again at the examples of frame no. 89. Do any of these sentences show whether the person referred to is male or female?
- *97. Does the gender of the last word in each of these sentences depend on the sex referent?
- *98. Now translate the following into Italian.
 a) That (male) spy will be a student in Rome.
 - b) That (male) spy is a young American. [use: giovane for 'young']
- *99. Of what gender are the equivalents of the underlined English words in the two sentences you just translated?
- *100. What determined the gender of these two words, the grammatically feminine word spia or the sex referent?

- *101. In frame no. 98, then, were the masculine forms studente and americano selected in accordance with what was stated in frame no. 85?
- *102. However, while still talking about the same male spy, but without referring to the word spia itself, which of the following ((a) or (b)) should you say?
 - a) È americana.
 - b) E americano.
- *103. Thus, was the form of 'American' here determined by (a) the word spia or (b) the sex referent?
 - 104. What we have been trying to illustrate in frames no. 88 through no. 103 is the following rule:

 When dealing with gender-extrinsic words other than

When dealing with gender-extrinsic words other than those described in frame no. 85, the gender selection is based on:

- 1) the gender of a gender-intrinsic word that is being referred to and that has in almost all cases been just mentioned (frames no. 89 through no. 97), or
- 2) in the absence of the above, the sex referent (frames no. 102-103).
- 105. It is important that you remember frames no. 85 and no. 104 since these two frames tell you what determines the gender of gender-extrinsic words.
- 106. What is said in frames no. 85 and no. 104 regarding gender applies also to number.
- *107. Thus, translate the following into Italian.
 - a) 'Those (male) spies are students of Greek.
 - b) Those spies are American(s).
 - c) They [referring to the male spies but without the word spie in mind are American(s).
 - 108. In determining the gender and number of a gender-extrinsic word, if no gender-intrinsic word is being referred to and there is no specific sex referent, the masculine singular form is normally used.

- *109. Thus, if you wish to refer to an American in general, which of the following should you say?
 - a) un americana
 - b) un americano
- *110. How do you say, What is that? in Italian when you want to know the name of a particular object?
- *lll. Translate, 'We speak Italian.'
- *112. Study the following model.
 - S: Tre di questi capi sôno americani ed uno è italiano.

 Three of these bosses is American and one is Italian.
 - R-S: Soltanto un capo è italiano? Chi è?
 Only one boss is Italian? Who is it?
 - R: Sonia Pinzan.
 - S: Oh, è italiana lei?
 Oh, is she Italian?
 - R: Sì, è italiana.
 'Yes, she's Italian.'

Imagine that someone is looking at a list of names. As in the model you will be given a statement about some people. Ask a question about the last part of the statement, using: Soltanto un/una &? Chi &? When given the name, you ask, surprised: Dh, & lui/lsi? Your second question will then be answered in the affirmative. Your questions will be confirmed each time. - The purpose of this drill is to show how the same speaker (in this case, the student) may use a descriptive word like fitaliano once in its masculine form and another time in its feminine form, both times referring to the same person.

- 113. The word <u>fuovo</u> is one of a limited group of genderables that behave in a unique manner.
- 114. Such genderables are peculiar because they are MASCULINE in the SINGULAR, ending in -o, but FEMININE in the PLURAL, ending in -a.

115. Repeat and learn the following.

MASCULINE FEMININE (Quest'uovo è fresco.)X (Queste upva sôno fresche.)X 'This egg is fresh.' These eggs are fresh. (Questo paio è brutto.)X (Queste paia sôno brutte.)X This pair is ugly. 'These pairs are ugly.' (Questo centinaio*è caro.)X (Queste centinaia sôno care.)X 'This hundred is expensive.' 'These hundreds are expensive.' (Questo migliaio* ε (Queste migliaia sôno cattivo.)X cattive.)X 'This thousand is bad.' These thousands are bad. 1 (Quel miglio è esatto.)X (Quelle miglia sôno esatte.)X That mile is exact. Those miles are exact. (Quelle braccia sôno lunghe.)X (Quel braccio è lungo.)X That arm is long. 'Those arms are long.' (Quel dito è corto.)X (Quelle dita sôno corte.)X 'That finger is short.' 'Those fingers are short.' (Quel labbro ὲ grosso.)X (Quelle labbra sôno grosse.)X That lip is { fat big. Those lips are { fat big.

*****116. Study the following model.

S: Quest! uovo è fresco.

'This egg is fresh.' Anche queste upva sôno These eggs are fresh, too. fresche.

Follow the above model with the statements you will hear. Your response will be confirmed each time.

Study the following model. *****117.

Queste upva sono fresche. These eggs are fresh.

Anche quest | uovo è fresco. This egg is fresh, too. R:

Follow the above model with the statements you will hear. Your response will be confirmed each time.

* NOTE: The words {centinaio and {migliaio refer to approximate numbers.

XXIX-19

TEST A (not recorded)

		_	s given in this un	•
		-	e from the followi tudentes <u>sa</u> , uom <u>o</u> -	_
			ter it in a breath	
NOT	E: In some cases		2, more than one p	
exis				
	buon!			
2)	buon;	buon	buon	
3)	buono			
4)	buona			
5)	quest!	_; quest!	; quest!	
6)	questo	_; questo		
7)	questa			
8)	quell!	_; quell!	quell:	
9)	quel			
10)	quello			
11)	quella			
12)	bell	; bɛll'	; bɛll'	
13)	bel			
14)	bello			
15)	bella	_		
16)	grand!	_; grand!	grand grand	
17)	gran			
18	grande	_; grande	; grande	

TEST B (not recorded)

In accordance with the guidelines given in this unit, for each of the titles listed below, choose from the following items - Agata, Antonio, Eugenio, Giovanni, Maria, Stêfano - that name which might occur immediately after it in a breath group. NOTE: In some cases, as in no. 1, more than one possibility exists.

1)	Sant'	Sant!	; Sant!	
2)	San			
3)	Santo			
4)	Santa			
5)	Fra;	Fra	; Fra	_; Fra
6)	Don; Don	; Don	; Dən	
7)	Suor ;	Suor		

TEST C (answers not recorded)

DICTATION:	You will hear fifteen sentences. Write each one
	it, paying special attention to apostrophes.
1)	
2)	
3)	
Ji X	
- · ·	
6)	
7)	
8)	
9)	
10)	
10)	
13)	
14)	
15)	

TEST D (answers not recorded)

The instructions for this test are those of frame no. 80, but using the English cues given here.

1)	Japanese	_
2)	ambassador	-
3)	waiter	-
4)	Protestant	
5)	Christian Democrat	-
6)	consul	-
7)	Russian	
8)	Republican	-
9)	sergeant	-
10)	doctor	-
11)	spy	-
12)	Hebrew	_
13)	brother [religious]	_
L4)	psychiatrist	
15)	in the military	-
16)	guard	-
17)	Socialist	_
.8)	German	_
L9)	Catholic	_
20)	Foreign Service Officer	-

TEST E (not recorded)

In each of the sentences below, fill in the blanks with the proper form of $\frac{1}{2}$ belo.

1)	E un americano.
2)	Quella spia ὲ .
3)	È una giapponese.
4)	Maria & sempre
5)	Quel capo è
6)	Quel giovane è
7)	Quel giovane & qui.
8)	Quella giovane è
9)	Quelle guardie sôno
10)	Questi funzionari non sôno
11)	Quell'agente è
12)	Quella vittima era
13)	Quest'uovo è
14)	Quelle dita sôno
15)	Questo paio mi piace molto.
16)	Queste uova non sôno
17)	Questo programma ε
18)	Questa radio mi piace.
19)	Quelle guide sôno
20)	Questi vaglia sôno
21)	Quel studente mi piace molto.
) (cc	Quel sergente à a Roma

TEST F (not recorded)

Next to each of the words listed put a check in the appropriate column according to whether the word is (a) GENDER-EXTRINSIC, (b) MASCULINE, (c) FEMININE, or (d) MASCULINE IN THE SINGULAR AND FEMININE IN THE PLURAL. $\frac{M(sg) F(pl)}{(d)}$ (a) 1) fagente 2) fambasciatore 3) [americano 4) Fanimale 5) Fartista 6) [attore 7) [bambino 8) fbraccio 9) Houono 10) [camerisre 11) [capo 12) fcentinaio 13) Fcinese 14) Fcitta 15) fcolonnello 16) fconsole 17) Hedemocratico 18) [dito 19) [dottore 20) funzionario 21) Fgrande 22) [guardia 23) [guida 24) [implegato 25) finsegnante

/		HALIAN			
		(a)	(b)	(c)	(d)
26)	[labbro				
27)	[libro				
28)	[mano				
29)	[miglio				
30)	[migliaio				
31)	[nome				
32)	[occupato				
33)	[paio				
34)	[persona				
35)	†presidente				
36)	[programma				
37)	[protestante				
38)	[psichiatra				
39)	[sergɛnte				
40)	[spɛcie				
41)	[spesa				
42)	[spia				
43)	[statale				
44)	[studente				
45)	[süicida				
46)	[ufficiale			 	
47)	[uɔmo				
48)	[uəvo				
49)	[vino				
50)	[vittima				

TEST G (not recorded)

Translate the following thoughts into Italian by using only what has been presented so far.

- 1) That good-looking student doesn't study very much. He doesn't like to study.
- 2) It's in the Garda, a large lake in the North.
- 3) He's both a great gentleman and a great Italian.
- 4) That beautiful studio belongs to Mr. Jones.
- 5) That beautiful book is not Dr. Russo's.
- 6) Who are those beautiful actresses?
- 7) What kind of work does that man do here in Rome?
- 8) Who is that guide? Is he an American?
- 9) Is that guide American?
- 10) He's a good employee but he talks a lot.
- 11) Are you a Foreign Service Officer? I thought you were in the military.

 [NOTE: Put this idea into Italian in the form of a question.!
- 12) Those women are Foreign Service Officers. They work at the American Embassy in London.
- 13) There's a military officer on the { line phone. He'd like to speak with one of the agents.
- 14. There are hundreds of mistakes here. Why are they always making mistakes?
- 15) These three pairs are beautiful but I only want that pair over there.
- 16) Those eggs aren't expensive and they are magnificent.
- 17) They don't work for the government. They are priests.
- 18) Is he a priest? I thought he was a doctor. [SEE NOTE for no. 11]
- 19) What is your nationality? Are you Spaniards?
- 20) These waiters are always nice. I like them a lot.

TEST H (answers not recorded)

COMPREHENSION EXPANSION: You will hear a narrative in Italian. The narrative purposely contains several new items that were not introduced in previous units. After hearing it one or more times, write a résumé in English of all that you understood. Try to guess the meaning of the new items from their form and their context. The idea is to see how well you can guess. Indicate here how many times you listen to the narrative ---- times.

TEST I (not recorded)

The meaning of some of the new items found in the narrative of TEST H can be easily guessed. Give the Italian equivalents (used in the narrative) of the following.

1)	Christmas	•••	
2)	important	-	
3)	decorations	-,	
4)	trepidation	 ,	
5)	Santa Claus	-	
6)	in general	-	
7)	Epiphany		
8)	tradition	-	
9)	policemen	-	
10)	government	_	

CLASSROOM ACTIVITY

- 1) Correct test answers.
- 2) Students read the utterances of TEST C, paying special attension to SYLLABIC BREAKS.
- 3) Instructor asks questions as in TEST D, but referring to real people known to the students. When a student answers, the instructor then asks: È un buon? or È una buona?
- 4) Study the following model.

```
S: È bello X?

R: Sì, è un bel .... 'Yes, (s)he's a good-looking....'

(or)

No, non è un

bel .....'
```

Instructor asks questions using one of the following words in the singular --- {bsllo, {buono}} or {grande.} The questions should preferably refer to real people or real things known to the students. Therefore, 'X' in the model would be the name of a person or the name of a thing (e.g. questo libro). Students reply accordingly as in the model, supplying the last word.

5) (if more than one student in class) Instructor makes a statement to student (a) (e.g. <u>Lui</u> (meaning student (b)) vuole un libro.) Student (a) asks student (b) a <u>fquale</u> question, such as: <u>Quale</u> (libro) vuole <u>Lei</u>? Student (b) answers, using <u>fquesto</u> or <u>fquello</u> (e.g. <u>Vorrei</u> questo.) and pointing.

(if only one student in class) Either the instructor or the student may start the drill with an opening statement. The other asks a fquale question (as above) which is then answered by the first speaker with fquesto or fquello while pointing.

Some sample verbs and nouns that might be used in this drill are:

```
VERBS
NOUNS (may be used in sg. or pl.)
fascoltare
fbraccio
favere
fclasse
fcapire
fdito
fchiamare
fdare
finsegnante
```

VERBS NOUNS (may be used in sg. or pl.) [desiderare [labbro -domandare flezione [piacere f-libro [preferire [mano +proporre f-penna [studiare |persona [vedere f-pôsto fvolere [stanza fstudente *f*studio [tavolo ftelsfono [ufficio f-uomo

- 6) Same as Activity no. 5, but with the noun repeated in the final response (e.g. Vorrei questo libro.).
- 7) Same as Activity no. 6, but having in the final response <u>fbello</u> inserted before the noun and <u>qui</u> or <u>ll</u> inserted after the noun (e.g. Vorrei questo bel libro qui.).
- 8) Students ask each other (or the instructor) questions using each of the words listed in TEST F except words no. 4, no. 27, no. 31, no. 36 and no. 49. Wherever possible, the words should be used with a female referent (e.g., no. 1: è un buon agente la signorina X? or no. 2: È ambasciatrice la signora X?); where this is not possible, the words should be used in their feminine form (e.g., no. 8: Sôno sporche queste braccia?). Responses to the questions must always be given.
- 9) Review the THOUGHT TRANSLATION sentences of TEST G selected at random.
- 10) With the instructor, students discuss real people, using everything they know how to say regarding such things as nationality, occupation, religion, political affiliation, etc.

UNIT XXX

- *1. Do most Italian words end in a vowel, a semivowel or a consonant?
- When speaking Italian, which is more important, separating individual words or separating breath groups?
 - 3. When one of the relatively few Italian words ending in a consonant comes in contact in a breath group with a following word beginning with a consonant, caution is in order.
 - Let us examine the case involving words ending in /L/. In Unit XV you were told that for this sound-type the front part of the tongue almost always touches the upper teeth or the ridge directly behind the upper teeth.
 - Thus, in cases such as the following, be careful to pro-5. nounce the /L/ correctly.

```
(quel signore)X
(quel signore)X
                                   (quel bsl cane)X
(quel bɛl cane)X
(quel bsl gatto)X that beautiful cat! (quel bsl gatto)X
(quel ristorante)X 'that restaurant' (quel ristorante)X
```

In some cases such as in an -ils- combination, the /L/ sometimes disappears and the result resembles an -ss- combination. Listen carefully and repeat.

```
(Dov'è il signor Riva?)X (Dov'è il signor Riva?)X
(Il sergente parte domani.)X (Il sergente parte domani.)X
```

- Be careful, too, with words ending in -n. [See Unit XIV.] 7. (un cane)X (un cane)X (un figlio)X la son! (un figlio)X (un bambino)X (un bambino)X (un ristorante)X (un ristorante)X
- With an -nr- combination as in the last example the 8. preceding vowel is sometimes nasalized and the nasal consonant is dropped. Listen carefully and repeat. (un ristorante)X (un ristorante)X (un buon ristorante)X

(un buon ristorante)X

9. Sometimes a word beginning with s + consonant is preceded by the letter i- after a word ending in a consonant. Thus, the items on the left may occur as on the right:

```
(in Scozia)
                  in Scotland!
                                     (in Iscozia)X
                                     (in Ispagna)X
(in Spagna)
                  in Spain'
(in Svezia)
                 in Sweden!
                                     (in Isvezia)X
(in Svizzera)
                 in Switzerland!
                                     (in Isvizzera)X
(per sbaglio)
                 by mistake!
                                     (per isbaglio)X
                 * * * * *
```

XXX-1

- 10. When the coming together of two words in a breath group brings two vowel letters together <u>no</u> complete pause should ever be present! Notice how in the following phrases the voice continues between the last two words.
 - (Ci sarà Anna.)X
 (Ci sarò oggi.)X
 (Ci sarò oggi.)X
 (Ci sarà oggi.)X
- *11. In each of the preceding examples, do the two vowel letters that are brought together represent stressed vowels?
- 12. In cases in which the vowel letters that are brought together do <u>not</u> both represent stressed vowels, <u>one</u> of the vowels tends to become a semivowel and in some cases (especially rapid speech) is lost.
- *13. For example, listen to the following phrase. In how many syllables is it pronounced?

 (diciptto italiani) 'eighteen Italians'
 - 14. What you just heard might be represented as follows, with the syllables separated. NOTE: The accent mark is used over the first /T/ to show that the consonant is TENSE. Repeat!

 (/DI-ČD-ŤOY-TA-LYÁ-NI/)X (/DI-ČD-ŤOY-TA-LYÁ-NI/)X

In the preceding example which your hecame a semiyowel

- *15. In the preceding example which vowel became a semivowel, the /0/ or the /I/?
- *16. Now listen to another pronunciation of the same phrase.

 In how many syllables is it pronounced?

 (diciatto italiani)
- 17. What you just heard might be represented as follows with the syllables separated. Repeat!

 (/DI-CO-TWI-TA-LYÁ-NI/)X (/DI-CO-TWI-TA-LYÁ-NI/)X
- *18. In the preceding example which vowel became a semivowel, the /0/ or the /I/?
- 20. What you just heard might be represented as follows, with the syllables separated. Repeat! (/DI-CD-TI-TA-LYÁ-NI/)X (/DI-CD-TI-TA-LYÁ-NI/)X

- *21. In the preceding example what happened to the final /0/ of the first word?
 - 22. Frames no. 13 through no. 21 illustrate the principle explained in frame no. 12.
 - 23. The vowel that either tends to become a semivowel or is lost is always unstressed, often /I/ or /U/, and most often the first of the sequence.
 - 24. As closely as possible imitate the following phrases in which the two vowel letters in question are linked by __. In the pronunciation of these phrases you will hear a full vowel only for the second of these two vowel letters.

25. In breath groups in which two like unstressed vowels come together, one vowel is usually formed, long or short. Repeat!

(Tutti insisme!)X 'All together!' [said in 4 syllables] (Tutti insisme!)X

26. The importance of all that has been said so far regarding breath groups should not be underestimated. In order to sound pleasing to the ear and to attempt to imitate educated Italian speech you must strive for mastery of this material.

- *27. Now let us turn to something else. So far you have had two individual words for 'you,' one used as a singular (to address one person) and the other used as a plural (to refer to the person you are addressing plus one or more people). What are these two words?
 - 28. Besides these two words, Italian has other words for 'you.'

 The reason you were given <u>Lei</u> and <u>voi</u> first is that these two are the ones that an adult will more readily need to know. Their range of usage is quite large.

- 29. At this time, however, two new words for 'you' will be introduced. These two words are much more limited in use and should be used with care.
- 30. In the plural, besides the word <u>voi</u>, Italians also use <u>Loro</u> (preferably capitalized).
- 31. Unlike <u>voi</u>, <u>Loro</u> is preferably used in highly formal situations such as when addressing two or more very important government officials or distinguished guests.
- 32. Although some Italians use <u>Loro</u> in situations in which other Italians would use <u>voi</u>, the distinction in the same speaker seems to be one of a more formal connotation for <u>Loro</u> as opposed to a less formal or an informal connotation for <u>voi</u>.
- *33. Should you use voi or Loro in the following situation? You are speaking to several friends whom you have invited over for drinks at your home.
- *34. Should you use <u>voi</u> or <u>Loro</u> in this situation?

 You are officially welcoming the Mayor and two other city officials.
 - 35. Besides these distinctions, you should know that <u>voi</u> is the form generally used <u>to address the public</u> in a speech, an advertisement, etc.
 - 36. Furthermore, voi is sometimes used as a singular, especially in written Italian as a translation of English 'you' or French 'vous.' This is commonly done in magazine cartoons.
 - 37. If ever you are in doubt as to whether to use Loro or voi, use Loro!
 - 38. In the singular, besides the word $\underline{L}\epsilon i$, Italians also use $\underline{t}u$.
 - 39. Unlike <u>Lei</u>, <u>tu</u> is preferably used in highly informal situations such as most of the situations in which you are addressing a person (adult or child) that you would call by his or her first name. It is also used (a) in prayers and (b) for animals.
- 40. In addressing adults it is best for you not to use tu unless the Italian asks you to do so. The Italian will normally do this by saying something like:

 (Perchè non ci diamo del tu?)X 'Why don't we use 'tu' with each other?'

(Ci diamo del tu?)X

'Shall we use 'tu' with each other?'

(Diamoci del tu!)X

'Let's use 'tu' with each other!'

(Mi dia del tu, per favore.) X 'Please use 'tu' with me.'

- 41. Some conversations in which it is generally advisable for you to use Lei and not tu are between:
 - a) boss and secretary
 - b) employer and domestic
 - c) customer and waiter/waitress.
- *42. Should you use tu or Lei in the following situation?
 You are being introduced to the wife of one of
 your Italian co-workers.
- *43. Should you use <u>tu</u> or <u>Lei</u> in the following situation? You are speaking with your friend Carla.
 - 44. If ever you are in doubt as to whether to use Lei or tu, use Lei.
 - 45. To review the important uses of the forms for 'you,' study the following chart:

SITUATIONS

highly formal

formal

informal

highly informal

singular		plural			
Ici	(Loro			
Lei		voi (or) Loro			
Lei (or) tu		voi			
tu)			

46. In other words, the Italian forms for 'you' might be labeled as follows:

tu - informal, singular

Lei - not highly informal, singular

voi - not highly formal, plural

Loro - formal, plural

47.	In Unit XXVIII you learned that Italian verbs generally have at least five forms in a tense like the PRESENT.	T
* 48.	Write the forms indicated of the PRESENT TENSE of $\frac{1}{2}$	oltare
	IO FORM NOI FORM	
	VOI FORM -	
	LEI FORM - LORO FORM -	
* 49.	In a situation in which you are addressing people as \underline{v} which verb form should you use to address these people	_
50.	In a situation in which you are addressing people as $\underline{\text{Lo}}$ the verb form you should use to address these people is LORO FORM.	
* 51.	Thus, how would you say, 'Are you well, gentlemen?' in a highly formal situation?	ı
52.	In a situation in which you are addressing someone as a special verb form must be used that we will call the TU FORM.	<u>tu</u> ,
53.	LEI FORM as follows: a) if the LEI FORM ends in an unstressed vowel, change the final vowel to -i (e.g. parli, programming);	
	b) if the LEI FORM ends in a stressed vowel, add to it (thus: dai, fai, hai, puoi, sai, stai,	
* 54.		
	LEI FORM TU FORM	
	[ascoltare	
	fvedere	
	[dire	
	[capire	
	<pre>{sentire</pre>	
	favere	
	fandare	
	[stare]	
	[stare]	
	tsapere	
	tradurre	
	tbere	

*55. Remembering the spelling rules explained in Unit XXVIII, write the PRESENT TENSE LEI FORM and TU FORM of the following verbs:

	LEI FORM	TU FORM
[cominciare		
[mangiare		
[studiare		
<u>fsciare</u>		
[giocare [spiegare		
LahreRare		

56. Exceptions to the rule given in frame no. 53 are the following:

	LEI FORM	TU FORM
[∈ssere	(ὲ)X	(sei)X
[c sserci	(c18)X	(ci sɛi)X
<u>fvolere</u>	(vuole)X	(vuɔi)X

* * * * *

- 57. PRESENT TENSE TU FORMS end in -i. However, in Unit XXIV you were given some other verb forms that also end in -i.
- 58. For example, in Unit XXIV you were given the following forms of regular -are verbs:

(Scusi!)X (Ascolti!)X (Studi!)X (Aspetti!)X (Parli!)X

- *59. What were such forms called in Unit XXIV?
- *60. If they are FORMAL REQUEST FORMS, are they forms of $\underline{\text{tu}}$ or forms of $\underline{\text{Lei}}$?
- *61. Make sure that you are able to distinguish between a PRESENT TENSE TU FORM and a LEI REQUEST FORM of regular -are verbs. They both end in what letter?

- *62. What did we decide to call the words <u>io</u>, <u>Lei</u>, <u>lui</u>, <u>lei</u>, noi, voi and loro in Unit XXVIII?
- *63. What are two new BASIC IDENTIFIERS that you have seen in this unit?

- *64. Like the other BASIC IDENTIFIERS, tu and Loro are also used for emphasis in cases like the following. Translate:
 - a) 'The doctor is American, but you are Italians, aren't you?' [use: Loro]
 - b) <u>You</u> are an American, but they are Italians, aren't they? [use: tu]
 - 65. The following responses to questions with <u>chi</u> are treated like other cases of emphasis and require a BASIC IDENTIFIER, usually after the verb. Repeat.

(Chi ɛ̂?)X - (Ɛ lui.)X
Who is it?!

It is he.!

(Chi comincia?)X - (Comincia lsi.)X

Who is going to
begin?!

'She is (going to begin).'

- of. As we have seen so far, Italian verb forms must agree with their BASIC IDENTIFIERS. In talking about oneself as 'being well,' one says sto bene whether the word io is actually uttered or not; in talking about a third person as 'being well,' one says sta bene whether the word lei or lui is actually uttered or not.
- 67. Similarly, in Standard English one does not say 'I is well' or 'I are well,' but rather 'I am well,' since the word 'I' in Standard English goes with 'am' rather than with 'is' or 'are.'
- 68. In a sense, then, a word like 'I' in English or the BASIC IDENTIFIERS in Italian may be said to 'govern' the form of a verb in a given tense since they make a speaker select a particular verb form from within a given tense.
- 69. Elements that govern this kind of selection may conveniently be referred to as VERB GOVERNORS.

70. Notice that Italian equivalents of the English IIt is I, IIt is you, IIt is we, I etc. have the verb form agree with the following io, LEi, noi, etc.

```
(Sôno io.)X
                       'It is I.'
(Ssi tu.)X )
                      'It is you.' [singular]
(È Lei.)X
(È lui.)X
                      'It is he.'
(È lεi.)X
                      'It is she.'
(Siamo noi.)X
                      'It is we.
(Siěte voi.)X )
                      'It is you.' [plural]
(Sôno Loro.)X
(Sôno loro.)X
                      "It is they."
```

- *71. Thus, the VERB GOVERNOR in these Italian sentences is <u>io</u>, <u>tu</u>, <u>Lei</u>, etc., but what is the VERB GOVERNOR in each of the English equivalents given?
- *72. Notice that the English equivalents of the same sentences may also be, 'I am (the one),' 'You are (the one),' etc., in which case what is the VERB GOVERNOR in English?
- *73. Observe the following model.
 - S: Chi sôno i signori White? Who are Mr. and Mrs. White? R: Siamo noi. We are.

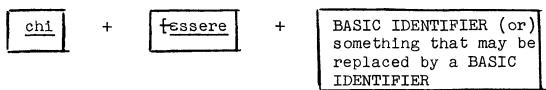
You will now be asked questions with <u>chi</u>. Answer as in the model by using the English cues shown. Your response will be confirmed each time.

- (1) I
- (2) He
- (3) they
- (4) she
- (5) we
- (6) she
- (7) I
- (8) we
- (9) they
- (10) he

*74. A VERB GOVERNOR may be something that may be replaced by a BASIC IDENTIFIER. Thus, since in the following sentence Maria e Rosa may be replaced by loro, what is the VERB GOVERNOR?

(Maria e Rosa sôno italiane.)X

- *75. On the other hand, what is the VERB GOVERNOR in each of the following sentences?
 - a) (Questa casa ε grande.)X
 - b) (Ci sôno due cestini lì.)X
- *76. What is the VERB GOVERNOR in the following sentences?
 - a) (Chi sôno io?)X
- 'Who am I?'
- b) (Chi sei tu?)X
- 'Who are you?' [singular]
- c) (Chi siamo noi?)X
- Who are we?
- d) (Chi siěte voi?)X
- 'Who are you?' [plural]
- e) (Chi sôno loro?)X
- 'Who are they?'
- f) (Chi sôno i signori Croce?)X 'Who are Mr. and Mrs. Croce?'
- 77. The preceding frame illustrates that the VERB GOVERNOR is the <u>last element</u> in a construction consisting of:



78. However, if the element following chi + {cssere is something other than the above, the VERB GOVERNOR is chi, which is always grammatically singular, even though the corresponding English may be plural! For example:

```
(Chi è americano qui?)X { 'Who is American here?' | Who are American here?' | Who isn't well today?' | Who aren't well today?' | Who aren't well today?' | Chi parla francese qui?)X | Who speak(s) French here?' | Chi è avvocato qui?)X { 'Who is a lawyer here?' | Who are lawyers here?' | Who are lawyers here?' | Chi è avvocato qui?)X | Who are lawyers here?' | Chi è avvocato qui?' | Who are lawyers here?' | Chi è avvocato qui?' | Chi
```

*79. Notice that in the first and last examples above, not only is the verb singular because of the singular chi, but so is another word. What is it?

- *****80. Study the following model.
 - I signori (garbled) sôno americani. 'Mr. and Mrs. (garbled) are American.
 - R-S: Chi è americano? Who are American?
 - I signori Richwood sôno americani. 'Mr. and Mrs. Richwood are American.

You will hear a statement which is partially garbled, followed by a space. In this space ask a chi question as in the model. Your question will be confirmed and followed by a final response.

- *81. What is the VERB GOVERNOR in each of the following?
 - (Vedo un cane.)X
 - (Chiamiamo il signor Russo.)X b)
 - (Non conoscete i signori Croce?)X c)
 - (Parli inglese?)X
 - (Oggi parli in inglese?)X
- 82. In addition to a VERB GOVERNOR, a verb may be used with something else that answers the question Chi? !Whom?! or Che cosa? 'What?' in connection with the verb.
- 83. For example, observe the following in which the first four sentences listed in frame no. 80 appear as responses or suggestions.

 - a) Che cosa vede Lei? Vedo un cane.
 b) Chi chiamate voi? Chiamiamo il signor Russo.
 - c) Chi non conoscete? Non conoscete i signori Croce?
 - d) Che cosa parli? Parli inglese?
- *****84. What element in each of the sentences on the right seems to answer the question Chi? or Che cosa?
- 85. Such elements will be referred to as DIRECT OBJECTS of the verb.
- 86. In the case of sentence (e) of frame no. 81, on the other hand, there is no DIRECT OBJECT of the verb since inglese there does not answer the question Che cosa? but rather In che cosa? 'In what?'
- *87. Do verb forms always have a DIRECT OBJECT?

*88. Do the verbs in the following sentences have any DIRECT OBJECT?

```
(Andiamo a Venezia.)X
(Sôno in ufficio.)X
(Parlo con la signorina Jones?)X
```

- *89. According to the definition of DIRECT OBJECT that you have been given in this unit, what is the DIRECT OBJECT of the verb in the following sentences?
 - a) (Giacomo è italiano.)X
 - b) (Alfredo è attore.)X

TEST A (answers not recorded)

DI	CTAT:	ION:	You	will	hear	twent	ty utter:	ances.	. Wri	te	each	one
as	you	hear	it,	payir	ng sp	ecial	attenti	on to	word	div	/isior	ıs.
3 \												

1)_	
2)_	
3) _	
4)_	
5) _	
6) _	
7)_	
11)_	
12) _	
13) _	
 14)	
_ 15)	
16)	
17)	
20) -/-	

TEST B (not recorded)

For each of the following situations indicate the form of address (tu, Lsi, voi or Loro) you should use. NOTE: If the situation tells you nothing about whether those being addressed are distinguished people or close friends of yours, do not assume so.

- 1) You are speaking to Mr. Rossi, a recent acquaintance of yours.
- 2) You are addressing a group of newspapermen at a press conference.
- 3) You are telling the porter at the airport where to take your luggage.
- 4) You are speaking to the ambassador and his wife.
- 5) You are a visa officer interviewing a visa applicant, a businessman in his forties.
- 6) You are inviting the Bianchis to your home for dinner.
 Mr. Bianchi is an old friend of yours with whom you use the 'tu' form, but Mrs. Bianchi you have just met. How do you address both of them together?
- 7) You are speaking with Angelo who is eight years old.
- 8) You are escorting a group of Italian visitors on a tour of a USA exhibition at an international fair.
- 9) You are in a restaurant giving the waiter your order.
- 10) You are being introduced to two Italian senators.
- 11) You are addressing yourself, saying something like, You are an idiot, Jack.
- 12) You are asking your secretary to call someone for you.
- 13) You have just met and are talking to a twenty-year-old Italian girl.
- 14) You are chatting with Giacomo, a close friend of yours.
- 15) You are the desk clerk of a first-class hotel addressing two or more distinguished guests.
- 16) You are speaking to a sales clerk in a store.
- 17) You are a visa officer interviewing two visa applicants, husband and wife.
- 18) You are at a garage, asking the mechanic to check a few things in your car.

XXX-14

TEST C (answers not recorded)

You w	ill	hea	ır sta	teme	ents	in	the) IO	F	DRM.	For	each	statem	.ent	
write	out	a	quest	ion	in	the	TU	FOR	٧Į,	expr	essir	ng su	rprise,	as	in
the f	ollo	wir	ng exa	mple	: :										

one	S: R:	Abit		shingt	on. ington?		ve in Wash You live	nington.' in Washington?
1)								
2)_ _								
3)_								
5)_								
6) _	·							
7)_							·	
8)_								
					 		<u> </u>	
10)_			·					
								······································
								· · · · · · · · · · · · · · · · · · ·
14)_						· · · · · · · · · · · · · · · · · · ·	·····	·····
15) _								
16)_	 							
17)_								
18)_			 		 			· · · · · · · · · · · · · · · · · · ·
19)_				 				
20)_								
21)_								
22)_								
23)_								
24)_								

	ITALIAN	553
26)		
27)		
29)		
30)		
31)		
32)		
33)		
34)		
35)		

TEST D (not recorded)

For each of the following sentences identify the VERB GOVERNOR and the DIRECT OBJECT OF THE VERB. If a sentence has no DIRECT OBJECT, leave the second column blank.

		VERB GOVERNOR	DIRECT OBJECT
1)	Maria e Roberto sôno italiani.		
2)	Ci sôno due cestini lì.		
3)	Vedo un cane.		
4)	Non mi piacciono quelle signorine.		·····
5)	A quale partito politico appartisne Carlo?		
6)	Chiamiamo il signor Russo.		
7)	Litiga sempre con la segretaria.		· · · · · · · · · · · · · · · · · · ·
8)	Parlo con la signorina Jones?		
9)	Non conoscete i signori Croce?		
10)	Vorrsi una stanza per due giorni.		
11)	In questa città ci sôno centinaia di studenti.		
12)	Parli inglese?		
13)	In quell'ufficio parla sempre la segretaria del signor Jones.		
14)	Chiama i signori Jones il dottor Russo?		
15)	Oggi parli in inglese?		

TEST E (not recorded)

Underline the VERB GOVERNOR in each of the following questions.

- l) Chi è lei?
- 2) Chi è americano qui?
- 3) Chi non sta bene oggi?
- 4) Chi sôno i signori Rossi?
- 5) Chi chiamate voi?
- 6) Chi conoscono quelle signore?
- 7) Chi sôno io?
- 8) Chi parla francese qui?
- 9) Chi è quell'uomo?
- 10) Chi è avvocato qui?
- 11) Chi c'è in ufficio?
- 12) Chi è Maria Ricci?
- 13) Chi conosce i signori Brown?
- 14) Chi chiamano Anna e Rosa?
- 15) Chi siamo noi?

TEST F (not recorded)

Translate the following thoughts into Italian by using only what has been presented so far.

- 1) [addressing a child] Do you know where I might find a good restaurant?
- 2) [addressing a waiter] Do you see that man over there? Do you know who he happens to be?
- 3) [addressing a waiter] Waiter, bring me a salad. Wait! Make that two salads, please.
- 4) [addressing a maid] Will you be able to work Saturday night?
- 5) Shall we use 'tu' with each other? All right! Let's use 'tu' with each other.
- 6) [addressing a secretary] You can finish this this afternoon, if you wish.
- 7) [addressing a boss] Are you busy? There is a lawyer here.

 He says that he would like to speak

 with you.
- 8) [addressing a customer] You don't like these books? All right. Would you rather have this one?
- 9) [addressing two co-workers] Where are you going? Aren't you supposed to work today?
- 10) [addressing two distinguished guests] Are you leaving tomorrow? Whan do you plan to get there?

TEST G (answers not recorded)

You	will	hear	a nai	rative	in Ita	alian :	followe	ed by	thir	tee	en
que	stions	s. Or	the	lines	below,	answei	r each	quest	ion	in	Italian
by	using	more	than	one or	two wo	ords.					

CLASSROOM ACTIVITY

- 1) Correct test answers.
- 2) Students read the sentences of TEST A, paying special attention to word divisions.
- 3) Using the sentences of TEST D, one student reads a sentence to another student (or to the instructor if there is no other student). If the sentence is a statement, the latter individual asks the first speaker a normal, related chi? or che cosa? question which is then answered by the first speaker. If the sentence is a question, the second student (or the instructor) simply gives a normal response.
- 4) Using each of the sentences of TEST E, one student asks the question and another gives a normal response. If there is only one student in class, the instructor asks the questions.
- 5) Following the model of frame no. 80, the instructor makes a statement that is partially garbled. The student asks a chi? question which is then answered by the instructor. If possible, real, known people should be referred to.
- 6) Same as activity no. 5, but with the instructor-student roles reversed.
- 7) Review the THOUGHT TRANSLATION sentences at random from TEST F of Units XXVII, XXXVIII, XXX and TEST G of Units XXVII, XXVIII and XXIX.
- 8) After one reading (more, if needed) of the narrative of TEST G at normal speed by the instructor, students retell it from memory (in their own words, if possible).
- 9) Students retell the narrative of TEST G, imagining that they are the 'io,' the original narrator.
- 10) Students retell the narrative of TEST G, imagining that they are Maria.
- 11) Using the narrative of TEST G as a sample story of what two people usually do on an average day, students practice telling a real-life story primarily using the NOI FORM.
- 12) INFORMAL CONVERSATION: Using some frequently occurring verbs, the instructor asks students leading* questions in the TU FORM. The instructor will try to make the questions as 'real' and 'natural' as possible. (See classroom activity no. 5 of Unit XXVIII.)

XXX-21

*The word 'leading' here means that instead of simply asking a long series of questions, the instructor uses the questions as stimuli for <u>initiating a conversation</u>. Students should try to use everything they can, including the TU FORM.

RECAPITULATION (Units XXVI - XXX)

```
SOUND-TYPES
  Sound-types
                  written symbols
                                        as in:
                                                          unit
                  sc [before
                                  scena, scemo, sci
                                                          IVXX
                      ε, e, i]
 (always TENSE) (sci [elsewhere]
                                  scià, sciopero,
                                  sciupare
                  zz [usually
                                        razza
                                                          IIVXX
                     between vowel
                     sounds 1
 (always TENSE)
                   z [elsewhere]
                                       zio, Lazio
                  żż [usually between rażża
                                                          IIVXX
                   vowel sounds]
                   2 [elsewhere]
                                        żero, ażienda
```

CONSONANTS BEST TREATED AS ALWAYS TENSE (Unit XXVII)

00110011111	1 + 0	 J. 1 LLII 2 3 .		110 111111111		(0111 0	1131 A TT
/Ň/	-	as	in	bagno			
/Ľ/		as	in:	aglio			
/š/	-	as	in	<u>fascio</u>			
/TS/	-	as	in:	<u>Venezia</u>			
/ĎŜ/	_	as	in:	a ż ienda	<u>le</u>		

SLACK VERSION OF /S/ for /C/ BETWEEN VOWEL SOUNDS (Unit XXVI)

Between vowel sounds (as in the word pace), some speakers, especially Tuscans, may pronounce a slack sound similar to /5/ in places where other Italians pronounce /C/. Either pronunciation of pace, however, will differ from that of pasce!

THE LETTER Z (Unit XXVII)

The letter \underline{z} (or $\underline{z}\underline{z}$) in Italian may stand for either /TS/ or /DS/. Conventional Italian spelling does not differentiate the two sound-types. Wherever this text has \underline{z} (or $\underline{z}\underline{z}$), the student should use /DS/. Wherever this text has \underline{z} (or $\underline{z}\underline{z}$), /TS/ is always acceptable, although in some of these cases an Italian may prefer /DS/ instead.

SYLLABICATION IN SPOKEN ITALIAN (Unit XXVIII)

In spoken Italian, syllables are separated in such a way that a SYLLABIC BREAK occurs before one of the following:

- a) a vowel that is preceded by another vowel e.g., zi-o
- b) a semivowel that is between vowels e.g., l'A-ia
- c) a single consonant sound-type

- e.g., pa-pa

d) the last consonant of a group

- e.g., ques-to

or

the entire group when it is represented by:

żε-bra

MORE ON VOWEL LENGTH (Unit XXVIII)

Stressed vowels that <u>end syllables</u> are usually longer than those that do not end syllables. Thus, of the examples given under SYLLABICATION IN SPOKEN ITALIAN, the stressed vowel in questo is usually pronounced shorter than the stressed vowel in each of the other Italian examples.

SYLLABICATION IN WRITTEN ITALIAN (Unit XXVIII)

In writing and printing, syllabication is important in order to know what to do when approaching the end of a line and there is only enough room for part of a word. In such cases, the syllabication rule given above for spoken Italian is generally followed. However, there are four important exceptions.

1) Combinations of vowel letters $(\underline{a},\underline{e},\underline{e},\underline{i},\underline{o},\underline{o},\underline{u})$ are generally not separated.

Thus, the vowel letters in either $\underline{\text{zio}}$ or $\underline{\text{l'Aia}}$ should not be separated.

2) Tense consonants represented by a symbol containing two like consonant letters or by -cq- show a syllabic break between the two consonant letters involved.

Thus: raz-za, ac-qua

3) \underline{S} before a consonant is normally not separated from the consonant it precedes.

Thus: que-sto

4) Some writers separate a prefix from the rest of the written word.

Thus: in-a-bi-le (prefix in-)

In addition, some writers or printers dislike having the last word of a line end in an apostrophe. Thus, either of the following may be found:

• • • • • • • •	• • • •	 una
artista		
	or	
	OI.	
		 un
artista		

ELISION (Unit XXIX)

The dropping of the <u>final vowel</u> of a word immediately before a vowel or a semivowel of another word is very common in certain breath groups and is referred to as ELISION. ELISION is normally represented in writing by an apostrophe. (see frames no. 6 and no. 7) For example, unitaliana, cie, anchio.

APOCOPATION (Unit XXIX)

APOCOPATION is the dropping of the final <u>unstressed vowel</u> or <u>unstressed syllable</u> of a word.

- a) Some such words may occur with nothing following them and they are written with an apostrophe. For example, po (short for poco) as in: aspetti un po!.
- b) Other such words have APOCOPATION only immediately before another word in a breath group and these words are never represented in writing with an apostrophe. For example, vuol parlare for vuole parlare.

Although APOCOPATION is generally optional*, it is normal to have it with words of more than one syllable which end in $-\underline{e}$ or $-\underline{o}$ preceded by \underline{n} , \underline{r} , \underline{m} or \underline{l} (the consonant letters in the word 'normal').

*See frame no. 29 for those cases in which APOCOPATION should take place!

CONSONANTS BROUGHT TOGETHER IN BREATH GROUPS (Unit XXX)

A word ending in the letter $\underline{1}$ or \underline{n} brought in contact with a following word beginning with a consonant results in some interesting sound combinations (see frames no. 5 - 8).

Sometimes a word beginning with \underline{s} + consonant is preceded by the letter \underline{i} - after a word ending in a consonant. Thus, per sbaglio may occur as per isbaglio.

VOWELS BROUGHT TOGETHER IN BREATH GROUPS (Unit XXX)

When the coming together of two words in a breath group brings two vowel letters together, no complete pause should ever be present. In such cases, if the vowel letters brought together do not both represent stressed vowels, one tends to become a semivowel and in some cases (especially rapid speech) is lost. The vowel that does so is always unstressed, often /I/ or /U/ and most often the first of the sequence.

```
For example: ci sarà Agata /CISARÁÁGATA/
diciotto italiani /DICOTOYTALYÁNI/
or
/DICOTWITALYÁNI/
or
/DICOTITALYÁNI/ (rapid speech)
```

COMPOUND VERBS (Unit XXVI)

A COMPOUND VERB is one consisting of a prefix (like <u>ri-</u>) plus a base verb (like [vedere]). Thus, [rivedere] is a COMPOUND VERB.

SYNCOPATED INFINITIVES (Unit XXVI)

A SYNCOPATED INFINITIVE is one that has become shortened from an earlier, archaic form which can be useful in remembering some of the other forms of a given verb. The Italian SYNCOPATED INFINITIVES are the following, together with their compounds:

bere	from	an	earlier,	archaic	<u>bevere</u>
<u>dire</u>	from	an	earlier,	archaic	<u>dicere</u>
<u>fare</u>	from	an	earlier,	archaic	facere
porre	from	an	earlier,	archaic	ponere
trarre	from	an	earlier,	archaic	traere

and verbs ending in: -durre, like produrre from an earlier, archaic producere

VERB CLASSES (Unit XXVI)

Italian has three VERB CLASSES defined according to the ending of the INFINITIVE. In the case of SYNCOPATED INFINITIVES, the VERB CLASS is determined by the earlier, archaic form.

CLASS I [ascoltare

CLASS II [vedere

CLASS III [capire

(and syncopated infinitives)

VERB IRREGULARITIES OR PECULIARITIES (Unit XXVI)

CLASS I

Some verbs with infinitives of more than three syllables have their stress in the PRESENT TENSE SINGULAR forms (and the LORO FORM) on the third vowel from the end rather than on the second vowel from the end. (see frames no. 47 and 48)

Thus: fabitare - abito, abiti, abita, abitano

CLASS II

Some CLASS II infinitives are stressed on the second vowel from the end (like vedere) whereas most are stressed on the third vowel from the end (like piovere).

Most verbs with infinitives in -cere, scere or -gere have PRESENT TENSE IO FORMS AND LORO FORMS that only look regular in their written forms.

Thus: |vincere

- <u>vinco</u>, <u>vinci</u>, <u>vince</u>, <u>vincono</u>

fconoscere - conosco, conosci, conosce, conoscono

[leggere

- leggo, leggi, legge, leggono

In addition to the above, CLASS II contains many highly irregular verbs to be learned through observation.

CLASS III

Although most CLASS III verbs have forms like tapire (capisco, capisci, capisce, capiscono) a few (about twenty) have forms like fpartire (parto, parti, parte, partono).

BASIC IDENTIFIERS (Units XXVI, XXVIII and XXX)

Words used to emphasize or clarify the idea of someone or something involved in the meaning of Italian verb endings are called BASIC IDENTIFIERS. Such words are io, tu, Lei, lui, lei, noi, voi, Loro and loro.

IO FORM, LEI FORM, ETC. (Units XXVI, XXVIII and XXX)

Verb forms may be referred to by the BASIC IDENTIFIER that might occur with them. Thus:

FORMATION OF PRESENT TENSE TU FORM (Unit XXX) GENERAL RULE

If the LEI FORM ends in an unstressed vowel, change the final vowel to -i;

If the LEI FORM ends in a stressed vowel, $add-\underline{i}$ to it.

Thus: LEI FORM

LEI FORM TU FORM abita abiti

<u>stai</u>

FORMATION OF PRESENT TENSE LORO FORM (Unit XXVIII) GENERAL RULE

If the LEI FORM ends in unstressed /A/, add -no to it; If the LEI FORM ends in stressed /A/, add -nno to it;

If the LEI FORM does not end in /A/, add -no to the IO FORM.

Thus: LEI FORM

LEI FORM LORO FORM abita abitano

sta stanno vede vedono capisce capiscono

VERB GOVERNOR (Unit XXX)

The element that may be said to 'govern' the form of a verb in a given tense (since it makes the speaker select a particular verb form from within a given tense) is the VERB GOVERNOR.

As a VERB GOVERNOR, the word <u>chi</u> is always grammatically singular.

Thus: Chi è americano qui? Who is American here? or Who are American here?

DIRECT OBJECT OF THE VERB (Unit XXX)

Something other than the VERB GOVERNOR, that answers the question Chi? 'Whom?' or Che cosa? 'What?' in connection with a verb is the DIRECT OBJECT of the verb.

FORMS OF ADDRESS (Unit XXX)

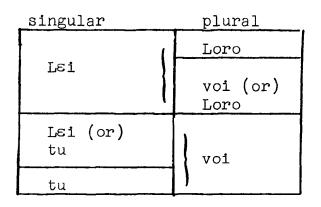
SITUATIONS

highly formal

formal

informal

highly informal



RELATIONSHIP BETWEEN CERTAIN VERBS, WORDS IN -ZIONE AND THEIR ENGLISH COGNATES (Unit XXVII)

Many CLASS I verbs with infinitives of more than three syllables that have their stress in the PRESENT TENSE SINGULAR forms on the third vowel from the end have related forms in -zione. Furthermore, the Italian stress on the singular verb forms parallels the English stress on most of the corresponding cognates.

Thus: INFINITIVE

abitare

IO FORM LEI FORM abita

inhabit

ENGLISH COGNATE

WORD IN -ZIONE abitazione

THE I RULE (Unit XXVIII)

Two is together are not normally found in the spelling of Italian words unless the first one stands for a stressed /I/.

-CH- AND GH- BEFORE CERTAIN VERB ENDINGS AND IN PLURAL GENDERABLES (Unit XXVIII)

gioc- + -iamo - giochiamo

spieg- + -iamo = spieghiamo

sg.

PLURAL OF GENDERABLES IN -CO AND -GO (Unit XXVIII)

a) Most singular genderables ending in -co immediately following a stressed syllable form their plural in -chi.

Thus: (singular) fico - (plural) fichi

Exceptions are: (singular) - (plural)

amico
greco
nemico
porco
nemici
porci

b) Most singular genderables ending in -co not immediately following a stressed syllable form their plural in -ci.

Thus: (singular) medico - (plural) medici

c) Most singular genderables ending in -go form their plural in -ghi; however, the plural of words in -ologo or -ofago that refer to people is generally in -gi.

Thus: (singular) - (plural)
dialogo dialoghi
but: astrologo antropofago antropofagi

GENDER-INTRINSIC VERSUS GENDER-EXTRINSIC WORDS (Unit XXIX)

Certain genderables like farrasto (masculine) and foerson

Certain genderables like <u>farrosto</u> (masculine) and <u>fpersona</u> (feminine) that belong exclusively to only one gender category may be said to <u>have inherent gender</u> as opposed to genderables like <u>fitaliano</u> (with masculine and feminine forms) or <u>finsegnante</u> (masculine and feminine) that <u>do not have inherent gender</u>. Those with inherent gender are called GENDER-INTRINSIC and the others are called GENDER-EXTRINSIC. (See frame no. 63 for important chart.)

GENDER-NUMBER DETERMINANTS AND GENDER-NUMBER AGREEMENT (Unit XXIX)
When dealing with gender-extrinsic words that are either purely
animate in reference (like {studente} that only refers to people)
or marked (like un buon ufficiale), what determines the gender
selection is the sex of the person or animal referred to.

With other gender-extrinsic words, the gender selection is based on:

- the gender of a gender-intrinsic word that is being referred to and that has in almost all cases been just mentioned, or
- 2) in the absence of the above, the sex referent.

Thus: Quella guardia è americana. (referring to a guard, whether male or female)

but: <u>E americano</u>. (referring to a male guard without referring to the word guardia)

In the absence of both a gender-intrinsic word being referred to and a sex referent, the masculine singular form is normally used.

Thus: Che cos'è quello?

OMISSION AND USE OF THE UNIT MARKER (Unit XXIX)

After the verb tessere, a word classifying a person as to nationality, religion or political affiliation is often not preceded by the UNIT MARKER unless the word is accompanied by a descriptive word or phrase. The same holds true for many words indicating one's status, professional, occupational or titular.

Thus: È americano.

È studente.

but:

È un buon americano. È un buono studente.

However, the UNIT MARKER <u>does</u> occur in the above cases when one is answering the question: Chi $\dot{\epsilon}$ X?

Thus: Chi è quel signore? - È un americano.

MASCULINE IN THE SINGULAR AND FEMININE IN THE PLURAL (Unit XXIX)

(masculine singular) (feminine plural) braccio braccia centinaio centinaia dito dita labbro labbra migliaio migliaia miglia miglio paio paia ovcu uova

MORE ON UNO (Unit XXVII)

The MASCULINE UNIT MARKER uno (and not un) occurs before words that begin with:

and the relatively few words that begin with \underline{pn} , \underline{ps} , \underline{x} and any other consonant group not normally found at the beginning of an Italian word.

uno pneumatico
uno psichiatra
uno xilografo
uno bdellio

CARDINAL NUMERALS THROUGH TWENTY (Unit XXVII)

ll - <u>undici</u>	18 - <u>diciatto</u>
12 - <u>dodici</u>	19 - <u>diciannove</u>
13 - <u>tredici</u>	20 - <u>venti</u>
14 - <u>quattôrdici</u>	
15 - <u>quindici</u>	
16 - <u>sedici</u>	
	12 - <u>dodici</u> 13 - <u>tredici</u> 14 - <u>quattôrdici</u> 15 - <u>quindici</u>

17 - diciassette

ADDING AND SUBTRACTING (Unit XXVII)

1 più 1 fa 2.

 $10 - \overline{\text{disci}}$

7 meno 4 fa 3.

VOCABULARY (UNITS I - X)

<u>c1è</u>	- is in, is around, is pre-	nonmai	- not. neve	ever,	
	sent, is there, is here	paüroso	- fear	ful	
chi?	- who(m)?	<u>qui</u>	- here		
Chi ama?	- Who loves?	<u>sì</u>	-	[meaning an affirma-	
<u>Chi è</u> ?	<pre>- Who is it? Who is (s)he?</pre>		tive	statement rue]	
chiama	- (s)he is call- ing	<u>Sì</u> ?		, Is that so	?
chianti	- Chianti [Italian wine]	spïava 	- was	spying	
dü s llo	- duel	Forei	lgn Words		
	- it is, (s)he	Washington			
<u></u>	is, is	watt			
È Amanda.	- It is Amanda.	yacht			
È Amanda?	- Is it Amanda?	yankee			
<u> </u>	- yo-yo		·		
lacüale	- laky	Giver	n Names		
<u>la quale</u>	- she who, which	(masculine)			
<u>l'haïtiana</u>	- the Haitian	Cola			
,	woman	Luca			
<u>11</u>	- there	(feminine)			
<u>mai</u>	- (n)ever	Agata	<u>Gina</u>	<u>Nena</u>	
<u>nə</u>	no [meaning that a negative	Alina	Le a	<u>Nina</u>	
	statement is	Amanda	<u>Lia</u>	<u>Nini</u>	
	true]	Amina	<u>Lina</u>	<u>Pia</u>	
<u>No</u> ?	- Isn't that so? Right?	<u>Augus ta</u>	<u>Linda</u>	Sabina	
non	- not	<u>Bianca</u>	<u>Lola</u>	<u>Savina</u>	
Non & Amanda	It is not	<u>Bista</u>	<u>Magda</u>	Spina	
	Amanda.	<u>Eva</u>	<u>Mena</u>	<u>Tina</u>	
Non c'è.	- (S)he is not in	. <u>Fina</u>	Mina		

VOCABULARY - UNIT XI

		V OORDODAIL	I - ONII .	2 L	
colomba	- female	pigeon,		Given Na	
			(masculi	ne)	(feminine)
colombo	- male p	igeon,	Adolfo	Silvio	Alda
Colombo	- Columb	us	<u>Alano</u>	<u>Tano</u>	Antonia
giôgo	- yoke		<u>Aldo</u>	<u>Tino</u>	Cleo
intŏnso	- uncut,	unshaven	Alfio	Tonio	Colomba
lombo	- sirloi		Alfonso	<u>Ugo</u>	<u>Dina</u>
vôga	- vogue.	fashion	<u>Antonio</u>		<u>Donata</u>
voto	- void,		Augusto		<u>Fabia</u>
	empty	s pace	Beniamin	<u>o</u>	<u>Fausta</u>
	-	ary and r word]	<u>Dino</u>		<u>Flavia</u>
voto	- grade,		Donato		Giovanna
<u> </u>	mark	, , ,	<u> </u>		<u>Guendalina</u>
			<u>Fabio</u>		Lidia
			Fausto		Livia
			Flavio		Nanda
			<u>Gino</u>		Pina
			Giovanni		Saffo
			Gosto		Silvia
			Guido		<u>Sonia</u>
			Leo		Tosca
			<u>Lino</u>		
			<u>Livio</u>		
			<u>Nando</u>		
			<u>Nicola</u>		
			<u>Nino</u>		
			<u>Noè</u>		
			<u>Pino</u>		
			Quinto		
			•		

VOCABULARY - UNIT XII

<u>bébé</u>	- baby [French word]	(masculine) Adone	(feminine)
cece cemento Êlba	chick-peacementElba [Italian island]	Bela Cecè Dante	Cice Cloe Dafne
elemento pesca pesca	elementpeachfishing, load of fish	Felice Leone Napoleone Pasquale	Ebe Egle Edvige Elsa
<u>těmpio</u>	- temple	Samusle Solone Ulisse Valente Vitale	Fede Lena Selsne

VOCABULARY - UNIT XIII

- house, home casa - case, box cassa *cestino - basket, waste-basket che? che cosa? - what? cosa? Che cosiè questo? - What is this? - thing <u>cosa</u> - tooth *dɛnte *lupo - wolf *naso - nose questo - this - stone *sasso *sofà - sofa - rat *topo -a(n)un - vase *vaso

^{*}These words may occur after un!

VOCABULARY - UNIT XIV

<u>animale</u> - animal

<u>bambino</u> - (male) child

<u>bastone</u> - cane, stick

bosco - woods, wooded area

cane - dog

<u>chimono</u> - kimono

cono - cone

consolato - consulate

conto - account, (hotel or restaurant) bill

elefante - elephant

fico - fig

film - film, movie

fuoco - fire

golf - sweater

italiano - (male) Italian

mese - month

monumento - monument

osso - bone

ospedale - hospital

pane - (loaf of) bread

pilota - pilot

posta - (male) poet

ponte - bridge

uovo – man - egg

<u>velo</u> - veil

<u>vino</u> - wine

(All these words may occur after un!)

VOCABULARY - UNIT XV

*agosto	- August 1 Oglio - [affluent of the Po River]
*anglicano	- Anglican
<u>Bolôgna</u>	- Bologna liolio - (the) oil
	[Northern *luglio - July Italian city] maggie May
*	* maggro - may
*cognome	- surname, last negligente - negligent
<u>fa</u>	- is doing nisnte - nothing
*giugno	- June notanything,
glandola	- gland *nome - name, given name
gleba	- clod, lump nome e cognome - full name, firs
*globo	- globe and last names
glielo dà	- (s)he gives *pôsto - place
	it to him sôgna - (s)he is dreamin
gli piace	- (it) is vogliamo - we want
*glutine	voliamo - we fly
gnomo	- gnome
la campagna	Given Names - the country
	[as opposed (masculine) (feminine)
	to city or Emilio Emilia
la Campania	- [region in Giulio Giulia
<u>za vampaniza</u>	Southern Giunio Lavinia Italy]
la vigna	- the vineyard
le miglia	- the miles
l'Emilia	- [region in Northern Italy]
listo	- glad
li taglia	- (s)he cuts them *These words may occur after un!
1 Italia	- Italy

VOCABULARY - UNIT XVI

<u>bene</u> - fine, well

<u>benino</u> - fairly well, pretty well

come? - how?
cosi cosi - so so

<u>il sig. Vegli</u> - Mr. Vegli

il sig. - [an abbreviation for: the gentleman]

<u>la sig.a Segni</u> - Mrs. Segni <u>la sig.na Paglia</u> - Miss Paglia

male - bad, ill
molto bene - very well

non c'è male - not bad, one can't complain

sta - is [used to refer to health, as in:

Come sta? - How is (s)he?
Sta bene. - (S)he is fine.]

VOCABULARY - UNIT XVII

```
B. G.
                    - [an abbreviation for the greeting or leave-
                      taking expression: Good day ]
B. S.
                    - [an abbreviation for the greeting or leave-
                      taking expression: Good evening; Good night]
chiamo
                    - I am calling
ci sôno
                    - I am in
e Lεi?
                    - and you?
faccio
                   - I am doing
                    - [an abbreviation for:
                                              Thank you]
g----
                   - [an abbreviation for: the lady [married]]
la sig.a
                    - [an abbreviation for: the lady [unmarried]
la sig.na
                    - is liked)
piace
                         (it)
                               ) is liked by him; he likes
  gli piace
                    - ((s)he
                                                             him
                                             her; she
  le piace
  Le piace
                                            you; you like
  mi piace
                                            me; I
                    - [an abbreviation for:
                                             madam]
sig.a
                   - [an abbreviation for:
                                              sirl
sig.
                   - [an abbreviation for:
                                             miss]
sig.<u>na</u>
sôgno
                   - I am dreaming
                   - I am
sôno
                   - I am [used to refer to health, as in:
sto
                   - I am fine.]
  Sto bene.
```

VOCABULARY - UNIT XVIII

a d---- - [an abbreviation for: on the right]
a s---- - [an abbreviation for: on the left]

*campo - field*capitano - captain

ce n's uno { li qui - there is one { there here

*chilo - kilogram

*chiodo - nail

*chiosco - kiosk, newsstand

*chiusino - cover, lid [metal or stone]

*cubo - cube

*cuoco - (male) cook

*cubio - leather *dove? - where?

Dov'è....? - Where is....?

*gas - gas

*ghetto - ghetto

*ghigno - grin

*ghiottone - glutton

*guanto - glove

*gufo - owl

*quotidiano - daily newspaper

<u>schiusi</u> - I opened <u>scuola</u> - school

scusi - excuse me [said to one person formally]

spaghetti - spaghetti

^{*}These words may occur after un!

VOCABULARY - UNIT XIX

- was in, was around, etc.

cisro - I was in

<u>ci sarà</u> - will be in, will be

around, etc.

ci sarò - I will be in

domani - tomorrow

due minuti fa - two minutes

ago

era - was

ieri - yesterday

ma - but

mattina - morning

non so - I don't know

oggi - today

ora - now

pomeriggio - afternoon

questo pomeriggio - this

afternoon

sarà - will be

sera - evening

stamattina - this morning

<u>stasera</u> - this evening,

tonight

Given Names

(masculine) (feminine)

Oliviero Cora

Dora

<u>Mara</u>

Nora

Sara

Vera

VOCABULARY - UNIT XX

<u>ciancia</u>	- groundless	Given	Names
	rumor	(masculine)	(feminine)
*cisco	- blind man	Biagio	Alice
*ciɛlo	- sky	Bonifacio	Berenice
<u>ciocia</u>	- sandal	Cesco	Bice
*ciuco	- donkey	Cino	Cecilia
*deficiente	<pre>- deficient (one)</pre>	Ciro	Celeste
*giacinto	- hyacinth	Cherubino	<u>Chiara</u>
gioia	- joy	<u>Gaetano</u>	Galatea
igisne	- hygiene	<u>Genesio</u>	<u>Gegia</u>
società	- society	<u>Giacinto</u>	<u>Ghita</u>
spscie	- kind, sort	<u>Giuliano</u>	<u> Gigi</u>
	,	<u>Giusto</u>	<u> Gilda</u>
		<u>Guelfo</u>	<u> Gioia</u>
		Guglielmo	<u>Gisɛlda</u>
		Lodovico	Gloria
		<u>Luciano</u>	<u>Godiva</u>
		Lucio	<u>Licia</u>
		<u>Lüigi</u>	Lodovica
		<u>MichEle</u>	<u>Micaɛla</u>
		Sancio	<u>Michela</u>
		Ughino	Olga
		<u>Vigilio</u>	Pelagia

^{*}These words may occur after un!

Verbs - UNIT XX (cont'd)

```
<del>[</del>andare
                                            <del>[</del>sognare
                                                                 - to dream (of)
                      - to go
<del>[</del>ascoltare
                      - to listen
                                            <del>[spiegare</del>
                                                                 - to explain
                         (to)
                                            <del>[</del>stare
                                                                 - to be [used to
<del>[</del>avere
                      - to have
                                                                   refer to health,
                                                                   as in: Come sta?,
<del>[</del>bere
                      - to drink
                                                                   Sto bene.]
<del>[capire</del>
                      - to understand
                                            <del>[</del>studiare
                                                                 - to study
<del>[</del>chiamare
                      - to call
                                             vedere
                                                                 - to see
<del>[</del>cominciare
                      - to begin,
                                              venire
                                                                 to come
                         start
<del>[</del>dare
                      - to give
<del>[</del>dire
                      - to say, tell
<del>[</del>domandare
                      - to ask (for)
<del>[c</del>sserci
                      - to be in, be
                        around, etc.
<del>[c</del>ssere
                      to be [not
                        to be confused
                        with [stare]
<del>[</del>fare
                      - to do, make
†finire
                      - to finish,
                         end
fumare

    to smoke

<del>[</del>imparare
                      - to learn
<del>[</del>lavorare
                      - to work
fmangiare
                      - to eat
                      - to be liked
<del>[</del>piacere
                             (it) )
  gli piace
                         ((s)he ) is liked by them; they like
                                                   " us; we
  ci piace
                                                     you; you
  vi piace
<del>[sapere</del>
                      to know
{sentire
                      - to hear
```

	Verbs	VOCABULARY	Y - UNIT XXI		
<u>fandare</u>	-	to go		Given	Names
<u>va</u>	-	is going	(masculine)		(feminine)
vado	-	I am going	Renato		Rachele
{arrivare	-	to arrive	Rico		Regina
			<u>Rinaldo</u>		Renata
	Other	i	Rodolfo		Rina
ad Ancona		in Ancona, to Ancona	Rolando		Rita
*americano	_	(male)	Romeo		Rosa
		American			Rosina
a Rio	-	in Rio, to Rio			
con	-	with	Names of	Italian	n Cities
di Roma	-	of Rome, from Rome [= origi- nating in Rome born in Rome]	Ancona		
molto	-	a lot, a great deal	Genova -	Genoa	
ogni	-	each, every	Milano -	Milan	
quando	-	when	Napoli -	Naples	3
spesso	-	often	Perugia		
			Riva		
			Roma -	Rome	
			<u>Torino</u> -	Turin	
			<u>Udine</u>		

^{*}This word may occur after un!

VOCABULARY - UNIT XXII Genderables

(masculine)

(feminine)

- hors dloeuvre antipasto

arrosto - roast

burro - butter

caffè - coffee

- boss capo

corso - course

formaggio - cheese

gelato - ice cream

- pepper pepe

- salt sale

sbaglio - mistake

tε - tea

tovagliplo - napkin

obca ovcu - hard-boiled egg

- water acqua

aranciata - orangeade

- beer birra

<u>bistecca</u> - steak

donna - woman

- salad insalata

mela - apple

pera - pear

- person persona

(masculine/feminine)

- artist artista

cane,/cagna - dog

capitalista - capitalist

capitano/capitanessa - captain

comunista - communist

- dentist dentista

elefante/elefantessa - elephant

gnomo/gnomide - gnome

- teacher insegnante

linguista - linguist

posta/poetessa - poet

studente/studentessa - student

- tourist turista

un(o)/un! -a(n)una

Verbs and Verb Phrases

Desidera?
Che desidera?
The desidera is the man in the man in

you?

fportare - to bring, to

take (somewhere), to carry, to wear

Mi porti... - Bring me....

vorrei - I'd like

Other

arrivederci - Good-bye

<u>arrivederLa</u> - good-bye [said to one person

formally]

per favore
per piacere } - please

un po! di... - a little...

Given Names

(masculine) (feminine)

Alberto Berta
Armando Carla
Arturo Carmela

Bernardo Marta

<u>Carlo</u> <u>Virginia</u>

Roberto

VOCABULARY - UNIT XXIII

Genderables

(masculine)		(feminine)		
costui	- that man	<u>banca</u>	- bank	
Est	- east	cena	- supper	
giovedì	- Thursday	chissa	- church	
<u>luned</u>	- Monday	città	- city	
<u>martedì</u>	- Tuesday	<u>classe</u>	- class	
mercoledì	- Wednesday	domenica	- Sunday	
nord	- north	montagna	- mountain	
ordine	- order			
ovest	- west			
<u>sabato</u>	- Saturday	:		
sud	- south			
ufficio	- office			
venerdì	- Friday			

(masculine/feminine)

giovane - young, young person

Verbs and Verb Phrases

- to sleep [dormire

dormo - I sleep

fare la spesa - to do one's

grocery shop-

ping

fare le spese - to do one!s

shopping

- to play [a giocare

sport, a game]

gioco a tennis - I play

tennis

{pensare - to think

- I think penso

[pensare di + INFINITIVE - to

plan to

[stare - to stay

Other

- the day before avantieri

yesterday

- [PLACE ci

REPLACER]

ciò - this thing,

that thing

dopodomani - the day after

tomorrow

- out, outside fuori

già - already

in - in

più - more

qua - here Given Names

(masculine) (feminine)

Cesare Cia

Gia

Islands (that are preceded by a for 'movement to' or 'location in or at!)

Corfù

Cuba

Haiti

[Italian] Ischia

Malta

- Tahiti Taiti

Cities *

Addis Abeba	- Addis Ababa	Lagos	
Alcalà		Las Vegas	
Algeri	- Algiers	L! Avana	- Havana
Amman		Lisbona	- Lisbon
Ankara		Los Angeles	
Bagdad		Managua	
<u>Bahia</u>		<u>Miami</u>	
Baia	[Italian]	Monaco di Bavi	<u>era</u> - Munich
Baltimora	- Baltimore	Mosca	- Moscow
Bangkok		<u>Nicosia</u>	
Beirut		Nuova Delhi	- New Delhi
<u> </u>	- Berlin	Padova [Italia	n]- Padua
Bogotà		Palsrmo [Ital:	ian]
Boston		Pavia [Italia	n]
	- Bucharest	<u>Pechino</u>	- Peking
		Porto Said	- Port Said
Budapest Buenos Aires		Rabat	
Busnos Aires	- Kabul	Saigon	
	- Nabul	Santiago	
Caracas	[Teolion]	Siviglia	- Seville
Catania		Sofia	
<u>Città del Guatemala</u> - Guatemala City		Tangeri	- Tangiers
Colonia	- Cologne	<u>Tokio</u>	- Tokyo
Copenaghen	- Copenhagen	Toronto	
Cordova		<u>Tunisi</u>	- Tunis
Damasco	- Damascus	<u>Varsavia</u>	- Warsaw
Filadelfia	- Philadelphia		
<u> Helsinki</u>	-		
Kartum	- Khartoum	1	
*See note, p.	589		

Other Geographical Place Names*

NOTE: In this list, words in -a are feminine unless marked [m.] for masculine; all others are

masculine!

•••			
Abissinia	- Abyssinia	Danimarca	- Denmark
Afganistan	- Afghanistan	Estonia	
Alabama [m.]		<u>Etiopia</u>	- Ethiopia
Alasca	- Alaska	Europa	- Europe
<u>Albania</u>		<u>Finlandia</u>	- Finland
Algeria		<u>Florida</u>	
America		Garda [m.]	
<u>Andalusia</u>		Georgia	
<u> Aquitania</u>		<u>Germania</u>	- Germany
Arabia Saudit	<u>a</u> - Saudi Arabia	Ghana [m.]	
Argentina		Giappone	- Japan
Ariżona		<u> Giordania</u>	- Jordan
Arno		Guatemala [m.]	
Asia		<u>India</u>	
Atlantico		Iraq	
Barberia		Iugoslavia	- Yugoslavia
Bulgaria		<u>Kansas</u>	
California		<u>Kentucky</u>	
Cambogia	- Cambodia	<u>Libano</u>	- Lebanon
Canadà [m.]		<u>Libsria</u>	
Castiglia	- Castille	<u>Libia</u>	- Lybia
<u>Cile</u>	- Chile	<u>Liguria</u>	
<u>Cina</u>	- China	<u>Lombardia</u>	- Lombardy
Colombia		<u>Lüisiana</u>	- Louisiana
Colorado		<u>Macedonia</u>	
Corsica		<u>Malɛsia</u>	- Malaysia
<u> </u>	- 0 -		

^{*} See note, p. 589

Manciuria	- Manchuria	Sardegn	aa - Sardinia	
Marocco	- Morocco	Siberia	. 	
Maryland		Sicilia	_	
Massachusetts		Siria	- Syria	
Mauritania		Spagna	- Spain	
Medio Oriente	- Middle East	Sudan		
<u>Mediterraneo</u>	- Mediterranean	Tasmani	<u>.a</u>	
Mississippi		Tevere	- Tiber	
Moravia		<u>Thailan</u>	dia - Thailand	
Nevada [m.]		Toscana	- Tuscany	
New York		Tunisia	<u>L</u>	
Nicaragua [m.]		Turchia	_ Turkey	
Nigeria		Ungheri	a - Hungary	
Normandia	- Normandy	<u>V</u> eneto		
Nord Dakota [m	•]	Venezue	: <u>la</u>	
Norvegia	- Norway	<u>Vietnam</u>	1	
<u>Ohio</u>		<u>Virgini</u>	<u>.a</u>	
<u>Pacifico</u>				
Patagonia		*NOTE:	How some Thelians the	
<u>Pensilvania</u>	- Pennsylvania	NOTE:	For some Italians, the Italian stress on some	
<u>Persia</u>			of the foreign place	
<u>Piave</u>			names given differs from that shown.	
<u>Piemonte</u>	- Piedmont			
<u>Po</u>				
Polonia	- Poland			
Portogallo	- Portugal			
Romania				
Romania	<pre>- [the neo-Latin world]</pre>			
Russia				

VOCABULARY - UNIT XXIV

Genderables

(masculine)			(feminine)
aprile Centralino	- April - [telephone exchange normally used in calling the telephone	A. A.	[an abbreviation for: American Embassy]guard
dicembre momento novembre numero telefono	operator] - December - moment - November - number - telephone		

(masculine/feminine)

<u>inglese</u> - English

pronto/pronta - ready

segretario/segretaria - secretary

Verbs and Verb Phrases

faspettare - to wait (for)

Aspetti! - Wait!

Chi la desidera? - Who shall I say is

calling (her)?

Chi lo desidera? - Who shall I is calling

(him)?

fdovere - to have to, must

<u>Děve lavorare</u>? - Do you have to work?

Děvo } lavorare. - I have to work.

<u>Dovrěbbe lavorare</u>? - Should you work?

<u>Dovrsi lavorare</u>. - I should work.

finsegnare - to teach

Mi dispiace. - I'm sorry.

[parlare] - to speak, talk

Può lavorare? - Can you work?

Posso lavorare .- I can work.

<u>Potrěbbe lavorare</u>? - Couldy you work?

Potrei lavorare. - I could work.

Qui è l'ufficio... - This is the office...

Avrà sbagliato

numero. - You must have dialed the wrong number.

Sôno io. - Speaking [= I am the one].

Vedo se c'ε̂. - I'll see if (s)he is in.

fvolere - to want

Vuol(e) lavorare? - Do you want to work?

<u>Voglio lavorare</u>. - I want to work.

Vorrěbbe lavorare?- Would you like to work?

Vorrei lavorare. - I'd like to work.

Given Names

(masculine) (feminine)

Alfredo Cristina
Andrea * Griselda

*Cognate of the English Andrew

Geographical Names

(masculine) (feminine)

Africa

Australia

Brasile - Francia - France
Brazil

Grecia - Greece

Brasilia

Francoforte - Frankfurt

Londra - London

Other

adagio - slowly

al telsfono - on the phone

del signor White - Mr. White's

della signora Smith - Mrs. Smith's

di, d! - of

uno studente d'italiano - a student of Italian

<u>il dottor Russo</u> - Dr. Russo

la guardia all'A.A. - the guard at the American Embassy

prεgo - [see frame no. 7 of Unit XXIV]

pronto - hello [said on the phone]

 $\frac{\text{sempre}}{\text{tre}}$ - always

VOCABULARY - UNIT XXV

(masculine)			(feminine)
{affresco	- fresco	{acredine	- bitterness
faggio_	- premium	fala	- wing
[aggravio	- load, burden	[arma	- weapon
[agio	- ease	[copia	- copy
<u>fatrīo</u>	- entrance hall	[coppia	- couple
[baco	- worm	crisi	- crisis
bar	- bar, coffee	fuga	- flight [= escape]
r.	counter	gru	- crane
[bue	- ox	[libbra	- pound
<u>fbufalo</u>	- buffalo	f <u>libra</u>	- Libra
[camino	- chimney	{mano	- hand
<u> </u>	- way, path	[pala	- shovel
[carro	- wagon, cart	[palla	- ball
cinema	- movie-theater	[pappa	- pap
[fato	- fate	[pena	- penalty
[fatto	- fact	[penna	- pen
[febbraio	- February	radio	- radio
[libro	- book	[replica	- reply; replica
fluccio	- pike	università	- university
[papa	- pope	virtù	- virtue
portacenere	- ashtray	Gende	erables
[programma	- program	(masculine	e/feminine)
[q uadro	- painting	<u> </u>	African agrarian
[scapolo	<pre>- bachelor, unmarried (male)</pre>	[caro - [dio/dεa -	dear, expensive god/goddess French, French
[soqquadro	confusion, disorder	foccupato -	person busy
sport	- sport		
vaglia	- money order		

Verbs and Verb Phrases

	verbs and v	erb imases	
{accreditare	- to credit	ha telefonato X	- X telephoned
<u>accredita</u>	- (s)he credits	<u>fimportare</u>	- to matter
<pre>famare fapplicare</pre>	<pre>- to love - to apply (something)</pre>	non importa	<pre>- it doesn't matter, that's all right</pre>
applica	- (s)he applies	[piovere	- to rain
	(something)	piove	- it rains
[cadere	- to fall	piovve	- it rained
cadde	- (s)he fell	fraddrizzare	<pre>- to straighten (something)</pre>
<u>cade</u> <u>Děvo riferire</u>		[richiamare	- to call back, call again
	- Would you like to leave a message?	<u>richiamarLa</u>	- to call y ou back
	<pre>[literally: Do I have to</pre>	<u>richiamerò</u>	- I'll call back
	relay some- thing?]	[riferire	- to report, relay, refer
{fuggire	- to flee, escape	<u>riferirò</u>	- I'll relay the message
fugga! fdire che	- flee! - to tell (some-	[ritelefonare	- to call back, call again
	one) that	<u>ritelsfono</u>	- I call back
	tell him that tell her	[ritornare	<pre>- to return [= to go back, come back]</pre>
ie dica che.	that	se vuole	- if you wish
fdire di (+ in		<u>ftelefonare</u>	to telephone
	to tell (some- one) to	telEfono	- I telephone
gli dica di	telefonarmi - tell him to	[tornare	<pre>- to return [= to go back, come back]</pre>
le dica di t	phone me	va bene	- O.K., all right, it's all right
	tell her to phone me		

Given Names

(masculine)

(feminine)

Bacco - Bacchus

Stella Vanda

Other

Buffalo

- Buffalo [city]

fra X giorni

- X days from now

fra poco

- shortly [= a little while

from now]

fuori città

- out of town

nel pomeriggio

- in the afternoon

<u>əh</u>!

- oh!

per

- for

più tardi

- later

qualche giorno - a few days, one or more days

quattro

- four

soltanto

- only

VOCABULARY - UNIT XXVI

Genderables

(masculine)		(feminine)		
<u>lui</u>	- he	[ambasciata	- embassy	
[pôsto	- seat, place	<u>lei</u>	- she	
sci	- ski	[scena	- scene	
<u>scià</u>	- Shah	[sciovia	- ski-lift	
[sciopero	- strike			
ftavolo	- table			

(masculine/feminine)

{cosciente	- conscious, aware
[scemo	- stupid; fool
<u>fsciente</u>	- knowing
{scientifico	- scientific

Given Nam	nes		Other
(masculine)	(feminine)	anche	- also, too
<u>Mario</u>	<u>Maria</u>	<u>e</u>	- and
		ed Emilio	- and Emilio
		<u>io</u>	- I
		neanche	- neither
		<u>perchè</u>	- why; because

	Ve	rbs	
[abitare	- to live [=	<u>fdisporre</u>	- to dispose
	reside]	[distrarre	- to distract
<u>abito</u>	- I live	[dormire	- to sleep
{accelerare	- to accelerate	dormo	- I sleep
accelero	- I accelerate	[esporre	- to expose
[addurre	to adduce, allege	<u>fimporre</u>	- to impose
adduco	- I adduce	findurre	- to induce
 [agevolare	- to facilitate	<u>finterporre</u>	- to interpose
agevolo	- I facilitate	<u>fintrodurre</u>	- to introduce
[apporre	- to affix,	į	<pre>[= lead or bring in]</pre>
	appose	[lasciare	- to leave (some-
appongo	- I affix		thing)
[aprire	- to open	fleggere	- to read
apro	- I open	<u>leggo</u>	- I read
[attrarre	- to attract	[manipolare	- to manipulate
attraggo	- I attract	<u>manipolo</u>	- I manipulate
[comporre	- to compose	fopporre	- to oppose
[condurre	<pre>- to conduct, conduce</pre>	{partecipare	- to participate
[conoscere	- to know [= be	partecipo	- I participate
<u>teonoscere</u>	acquainted with]	fpartire	to leave [as when going on
conosco	- I know		a trip]
[considerare	- to consider	parto	- I leave
<u>considero</u>	- I consider	†pascere	- to graze
[contrapporre	- to set against oppose	pasco	I grazeto place
[contrarre	- to contract	tporre tposporre	- to prace
[dedurre	- to deduct,	fpredisporre	- to predispose
r -	deduce	fpreferire	- to prefer
[deporre	- to depose	f-prenotare	- to reserve
 detrarre	to detract,deduct	prenoto	- I reserve
	•	1	

fpreporre - to place before

fprodurre - to produce

fproporre - to propose

fprotrarre - to protract

fridurre - to reduce

fritrarre - to retract

fsalire - to go up(stairs)

salgo - I go up(stairs)

fsciare - to ski

fsciupare - to waste, spoil

<u>fscusare</u> - to excuse

fsedurre - to seduce

<u>fsottrarre</u> - to subtract

<u>fsupporre</u> - to suppose

ftradurre - to translate

ftrarre - to draw [= bring

forth]

fuscire - to go out

Esco - I go out

fvincere - to win

vinco - I win

VOCABULARY UNIT XXVII Genderables

(mascu	ıline)	(fem	inine)
[aglio	- garlic	fažalsa	- azalea
[aźżardo	- hazard, risk	{ażi∈nda	- business firm
[bagno	- bathroom	[razza	<pre>- race [= breed, lineage]</pre>
[bdellio	<pre>- [name of a resin]</pre>	f <u>ražža</u>	- skate [type of
[discorso	- speech		fishl
[fascio	- bundle	[salsa	- sauce
findirizzo	- address	[stanza	- room
{pneumatico	- pneumatic tire	[zappa	- hoe
[pranžo	- dinner [= most	[żεbra	- zebra
	important meal of the day l	₹ <u>żona</u>	- zone
[•	[zuppa	- soup
fpsicologo*	- psychologist		
[senso	- sense		
[xilografo	xylographer		
[xilofono	- xylophone		
<u> želo</u>	- zeal		
[żero	- zero		
<u> žinco</u>	- zinc		
<u> </u>	- zoo		
{zucchero	- sugar		

^{*} Although listed in dictionaries as masculine, some words ending in -<u>ologo</u> or -<u>ofago</u> may be heard with a corresponding feminine form in -<u>ologa</u> or -<u>ofaga</u>, respectively.

(masculine/feminine)

fatiendale - of the business

[nazista - nazi

fpsichiatra - psychiatrist

[razzista - racist

[zio - uncle/aunt

fzitto - quiet, silent

[zoppo - lame

Words in -zione (feminine)

residence

{accelerazione - acceleration

[addizione - addition

fadduzione - adduction

[adozione - adoption

[affezione - affection

tagevolazione - facilitation

falimentazione - alimentation

[ambizione - ambition

[applicazione - application

{aspettazione - expectation

fassimilazione - assimilation

[attenzione - attention

fattrazione - attraction

<u>fautoriżżazione</u> - authoriza-

tion

<u>faviazione</u> - aviation, Air

Force

[azione - action

+benedizione - benediction

fcircolazione - circulation

fcirconvallazione - circumvalla-

tion, circumfer-

ential road

[coalizione - coalition

fcollaborazione - collaboration

fcomposizione - composition

fconcentrazione - concentration

[condizione - condition

conduction - conduction

fcongratulazione - congratulation

fconsiderazione - consideration

<u>fconsolazione</u> - consolation

fcontestazione - contestation,

protest

fcontinuazione - continuation

fcontraddizione - contradiction

[contrazione - contraction

toronazione - coronation

fcorruzione - corruption

fcostituzione - constitution

fcostruzione - construction

Words in -zion	e (feminine)			
[deduzione	- deduction	[investigazione	-	investigation
[deposizione	- deposition	[irritazione	_	irritation
[detrazione	- detraction	[ispirazione	-	inspiration
[dilazione	- dilation,	[legislazione	_	legislation
	extension [of time]	[lezione	-	lesson
[direzione	- direction,	[limitazione	-	limitation
	management	[litigazione	-	litigation
<u>fdisposizione</u>	- disposition	[maledizione	-	malediction,
[distrazione	- distraction			curse
<u>fdizione</u>	- diction	[manifestazione	-	manifestation, demonstration
[emozione	- emotion	[manipolazione	_	manipulation
<u>feruzione</u>	- eruption	[motivazione	_	motivation
[esagerazione	- exaggeration	 [narrazione	_	narration
<u>fesportazione</u>	- exportation	[nazione	-	nation
[esposizione	- exposition	[opposizione	_	opposition
[fazione	- faction	[orazione	_	oration
[frazione	- fraction	[orientazione	_	orientation
[giustificazio	<u>ne</u> – justificatio	On { partecipazione	-	participation
<u>{-importazione</u>	- importation	[porzione		portion
<u>fimposizione</u>	- imposition	[posizione	_	position
<u>findicazione</u>	- indication	[posposizione	_	postposition
<u>finduzione</u>	- induction	[pozione	_	potion
<u>finfezione</u>	- infection	[predisposizion	<u>e</u>	- predisposition
<u>finflazione</u>	- inflation	[predizione	-	prediction
<u>finformazione</u>	- information	[prenotazione	-	reservation
<u>fintegrazione</u>	- integration	[preoccupazione		- preoccupation
<u>fintenzione</u>	- intention	[preposizione	-	preposition
<u>finterruzione</u>		[produzione	-	production
<u>fintroduzione</u>	- introduction	[promozione	-	promotion

					
Words in -zione	<u> </u>	(feminine)	Verbs		
{proposizione	-	proposition	[assimilare	-	to assimilate
{protrazione	_	protraction	assimilo	-	I assimilate
{ raccomandazion	<u>ie</u>	1	[collaborare	-	to collaborate
		tion	collaboro	_	I collaborate
[ratificazione	-	ratification	[esagerare	_	to exaggerate
{razione	-	ration	esagero	_	I exaggerate
<u>friduzione</u>	-	reduction	[esportare	_	to export
{ripetizione	-	repetition	esporto	_	I export
<u>fritrazione</u>	-	retraction	[giustificare	_	to justify
<u>{seduzione</u>	_	seduction	giustifico	_	I justify
{sensazione	_	sensation	[importare	_	to import
[sezione	-	section	importo	_	I import
[situazione	-	situation	findicare	_	to indicate
{soddisfazione	-	satisfaction	indico	_	I indicate
[soluzione	_	solution	fintegrare	_	to integrate
[sottrazione	_	subtraction		_	I integrate
[spiegazione	_	explanation	integro	_	to investigate
[stazione	_	station	finvestigare	Ī	I investigate
[supposizione	_	supposition	investigo	_	to irritate
[traduzione	_	translation	firritare	-	I irritate
	_	transcription	irrito	_	
-trasformazione	، و	- transformatic	flimitare	_	to limit
		traction	limito	-	I limit
[vaccinazione	_	vaccination	[litigare	-	to quarrel
[violazione	_	violation	<u>litigo</u>	-	I quarrel
[volizione	-	volition	[preoccupare		to worry (someone)
			prescupo	-	I worry (someone)
			[ratificare	-	to ratify
			<u>ratifico</u>	-	I ratify

Numerals

- five cinque sεi - six sette - seven - eight otto - nine nove dieci - ten undici - eleven dodici - twelve tredici - thirteen quattôrdici - fourteen - fifteen quindici - sixteen <u>sedici</u> diciassette - seventeen diciptto - eighteen diciannove - nineteen venti - twenty

Other

Firenze - Florence [Italian city]

grazie - thanks

Lazio - Latium [Italian region]

meno - minus, less
più - plus, more

Quanto fa...? - How much is...?

Venezia - Venice [Italian city]

VOCABULARY - UNIT XXVIII

VOCABOLARY - UNIT XXVIII			
(masculine)		(femir	nine)
[antropofago* - car	nnibal	[vacca	- cow
[antropologo* - an	thropoligist		
[archeologo * − ar	cheologist	(masculine/fe	eminine)
[astrologo * - as	trologist	[abile	- capable
fbacio - ki	ss	[amico	- friend
fdialogo - di	alogue	[bɛlga	- Belgian
[filologo * - ph	ilologist	fcollega	- colleague
[geologo * - ge	ologist	[diplomatico	- diplomat,
[lago - la	ke	_	diplomatic
[luogo - pl	ace	<u>fantastico</u>	- fantastic
[porco - pi	g	greco	- Greek
[studio - st	udio; study	<u>finabile</u>	- incapable
teologo * - th	eologian	{magnifico	- magnificent
		{medico	- doctor; medical
		[nemico	- enemy
		[politico	- politician; political
		[simpatico	- nice, pleasant
		fsporco	- dirty

Other

<u>l'Aia</u>	- the Hague
<u>loro</u>	- they, them
<u>noi</u>	- we, us
voi	- vou [plural]

^{*}See note, page 599 .

VOCABULARY - UNIT XXIX

Genderables

fagente - agent

{colonnello - colonel

[console - consul

fdonno - Don; Father

[religious

title]

frate - Brother;

Father; Friar [religious

title]

funzionario - officer; offi-

cial [non-mili-

tary]

funzionario degli Esteri -

- Foreign Service

Officer

[generale - general

[grado] - rank; grade

[lavoro - work

fmestiere - occupation

[partito] - party [as in political

party!]

fprste - priest

fsergente - sergeant

fufficiale - military officer

(feminine)

[guida - guide

<u>nazionalità</u> - nationality

[religione - religion

[suora - Sister [reli-

gious title]

(masculine in the singular and feminine in the plural)

fbraccio/braccia - arm/arms

fcentinaio/ centinaia - about a hundred/hundreds

fdito/dita - finger/fingers

flabbro/labbra - lip/lips

fmigliaio/migliaia - about a

thousand/thous-

ands

{miglio/miglia - mile/miles

[paio/paia - pair/pairs

[uɔvo/uɔva - egg/eggs

Given Names

(masculine)

(feminine)

Eugenio - Eugene

Anna - Ann

Giacomo - James

Irene - Irene

<u>Iacopo</u> - Jacob

Maria - Mary

Stêfano - Stephen

Teresa - Teresa

Zenone

(masculine/feminine)

{ambasciatore/ambasciatrice

- ambassador

fattore/attrice

- actor/actress

€b€llo

- good-looking, beautiful,

handsome

[brutto

- ugly

[buddista

- Buddhist

[buono

- good

{-cameriere/cameriera

- waiter/waitress, maid

[cattivo

- bad

fcattolico

- Catholic - Chinese

fcinese fcorto

- short

fdemocratico

- Democrat; democratic

{democristiano

- Christian Democrat

febr€o

- Hebrew

[esatto

- exact

[fascista

- Fascist

fresco

- fresh

{giapponese

- Japanese

grande

- big, large; great

[grosso

- big, fat

fimpiegato

- (office) employee

- Protestant

[iugoslavo - Yugoslav, Yugoslavian

[lungo - long

{musulmano - Moslem

fpresidente/presidentessa - president

fprotestante {quale - which [quello - that

- this fquesto

- Republican {repubblicano

- Russian russo - saint [santo

[socialista - Socialist

- Spanish, Spaniard {spagnolo {statale - government worker

[süicida - suicide victim

[tedesco - German

Verb

{appartenere - to belong

To which political party A quale partito does X belong? politico appartiene X?

VOCABULARY - UNIT XXX

Genderables

(masculine)	(feminine)
[ristorante] - restaurant	Scozia - Scotland Spagna - Spain
	Svezia - Sweden
	<u>Svizzera</u> - Switzerland
(masculine/feminine)	
[arabo	- Arab, Arabic
[avvocato/avvocatessa	- lawyer
[figlio	- son/daughter
[gatto	- cat
[olandese	- Dutch
(other)	
tu	- you [informal, singular]
Loro	- you [formal, plural]
per (i)sbaglio	- by mistake
tutti insisme	- all together
Perchè non ci diamo del tu?	- Why don!t we use !tu! with each other?
Ci diamo del tu?	- Shall we use 'tu' with each other?
Diamoci del tu!	- Let's use 'tu' with each other!
Mi dia del tu, per favore.	- Please use 'tu' with me.